agrihub ORANGES Despatch Summary per Export

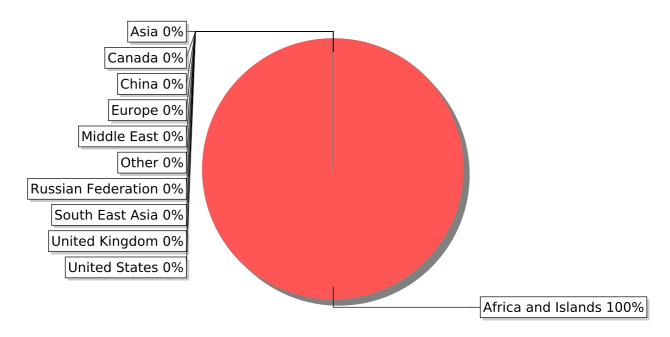
(with Historical Data)

(Values expressed in 15.00kg equivalent cartons)

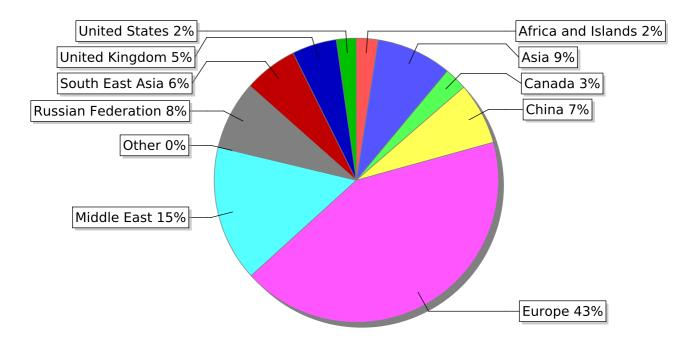


VALENCIA (VL): Current Season vs Previous Season

Current Season (2025) (YTD)



Previous Season (2024) (YTD)



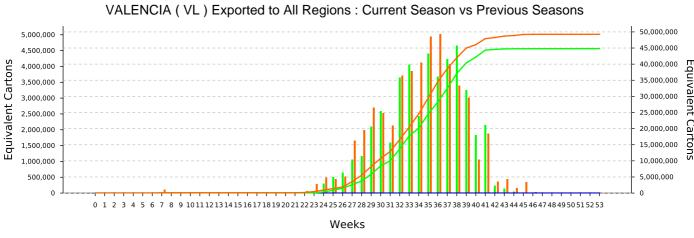
Indemnity:



(with Historical Data)

(Values expressed in 15.00kg equivalent cartons)





2025 - cummulative 2024 - cummulative 2023 - cummulative **2**025 2024 2023 0 250 250 0 0 0 Ω 250 0 n 0 .3 250 0 0 256 0 25 5 250 0 1,131 1,131 0 25 0 250 1,248 2.379 0 25 Ω 250 0 2.379 104 249 104.50 8 250 0 2,379 104,50 0 0 9 0 2.379 0 104.50 250 0 0 0 2,379 104,50 0 250 1.038 3.417 0 104.50 12 0 250 0 3.417 0 104,50 13 250 0 3,417 0 104,50 0 14 0 250 0 3,417 0 104,50 15 250 0 3.417 0 104.50 0 16 0 250 0 3.417 4.485 108.99 17 0 250 0 3,417 0 108,99 18 250 0 3,417 0 108,99 19 0 0 3,417 0 108,99 250 20 250 0 0 3.417 0 108.99 21 0 250 0 3.417 2.051 111.04 22 0 250 27,808 31,225 65,944 176,98 23 250 29,952 287,963 464,94 61,177 24 361,299 482,990 947,938 0 250 300,122 25 250 1.381.43 0 503.887 865,186 433,499 26 Ω 250 652 355 1 517 541 511 041 1 892 47 27 0 250 1,053,476 2,571,017 1,649,357 3,541,83 28 250 3,731,324 1,992,649 5,534,48 1,160,306 29 0 250 2,098,901 5,830,225 2,697,523 8,232,00 30 0 250 2.593.948 8.424.173 2.526.749 10.758.75 31 Ω 250 1 595 422 10 019 596 2 126 335 12 885 09 32 0 250 3.639.865 13.659.461 3.707.516 16.592.60 33 250 4,058,648 17,718,109 20,436,30 3,843,693 34 0 250 2,423,145 20,141,254 4,123,108 24,559,40 35 0 250 4.404.736 24.545.990 4.946.597 29.506.00 36 Ω 250 3.671.425 28.217.415 5.015.181 34.521.18 37 0 250 4.232.821 32.450.236 4.059.453 38,580,64 38 37,102,293 250 4.652.057 3.391.788 41.972.42

Indemnity:

39

40

41

42

43

44

45

46

47

48

49

50

51

52

53

0

0

0

0

0

0

0

0

0

0

0

0

0

Agri-hub shall take all reasonable precautions to ensure that any information and data provided by Agri-hub from its information sources are correct. Neither Agri-hub nor any of its directors, employees or information sources take any responsibility for action or losses that might occur as a result of the usage of this information.

3,258,701

1.828.405

2.151.731

235,824

141,619

48,136

8.875

18.379

8,813

9.946

8,320

0

40,360,994

42.189.399

44.341.130

44,576,954

44.718.57

44,766,709

44.775.585

44.793.964

44,802,777

44,802,777

44.802.777

44.812.723

44,821,043

44,821,043

44,821,043

3,012,423

1.049.417

1.875.893

356,786

447.415

156,281

343.056

32,299

7,369

4,955

92

0

0

0

250

250

250

250

250

250

250

250

250

250

250

250

250

250

44,984,85

46.034.26

47.910.16

48,266,94

48.714.36

48,870,64

49.213.70

49.245.99

49,253,36

49,258,32

49,258,41

49.258.41

49,258,41

49,258,41

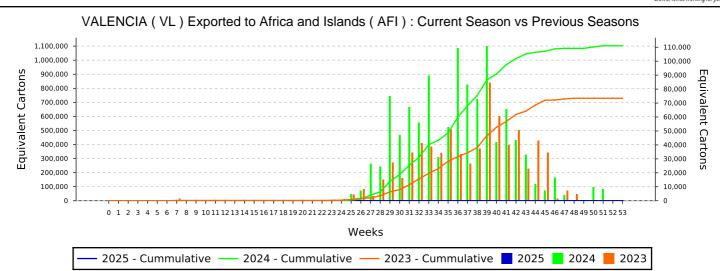
49.258.41



(with Historical Data)

(Values expressed in 15.00kg equivalent cartons)





Week	2025 - Current	2025 - Cummulative	2024 - Current	2024 - Cummulative	2023 - Current	2023 - Cummulative
0	0	0	0	0	0	
1	250	250	0	0	0	
2	0	250	0	0	0	
3	0	250	0	0	256	
4	0	250	0	0	0	
5	0	250	0	0	0	
6	0	250	0	0	0	
7	0	250	0	0	1,744	2,
8	0	250	0	0	0	2,
9	0	250	0	0	0	2
10	0	250	0	0	0	2
11	0	250	0	0	0	2
12						
13	0	250	0	0	0	2
	0	250	0	0	0	2
14	0	250	0	0	0	2
15	0	250	0	0	0	2
16	0	250	0	0	0	2
17	0	250	0	0	0	2
18	0	250	0	0	0	2
19	0	250	0	0	0	2
20	0	250	0	0	0	2
21	0	250	0	0	0	2
22	0	250	0	0	0	2
23	0	250	0	0	843	2
24	0	250	0	0	1,403	4
25	0	250	4,992	4,992	4,386	8
26	0	250	7,458	12,450	8,506	17
27	0	250	26,574	39,024	3,371	20
28	0	250			·	
29			24,389	63,413	15,255	35
30	0	250	74,963	138,377	27,429	63
	0	250	47,235	185,611	16,261	79
31	0	250	67,283	252,894	34,452	113
32	0	250	56,214	309,108	41,533	155
33	0	250	89,908	399,016	38,981	194
34	0	250	31,275	430,291	34,246	228
35	0	250	52,666	482,957	51,575	280
36	0	250	109,539	592,496	33,637	313
37	0	250	83,281	675,778	26,662	340
38	0	250	72,839	748,617	37,530	378
39	0	250	111,029	859,645	84,882	462
40	0	250	42,136	901,781	60,728	523
41	0	250	65,627	967,409	39,774	560
42	0	250	43,534	1,010,943	50,644	614
43	0	250	33,195	1,044,138	23,171	637
44	0	250	12,109	1,056,246	43,091	680
45	0	250	7,211	1,050,246	34,623	714
46	0				·	
47		250	16,715	1,080,173	1,636	716
	0	250	4,014	1,084,187	7,369	723
48	0	250	0	1,084,187	4,955	728
49	0	250	0	1,084,187	92	729
50	0	250	9,946	1,094,133	0	729
51	0	250	8,320	1,102,453	0	729
52	0	250	0	1,102,453	0	729
53	0	250	0	1,102,453	0	729

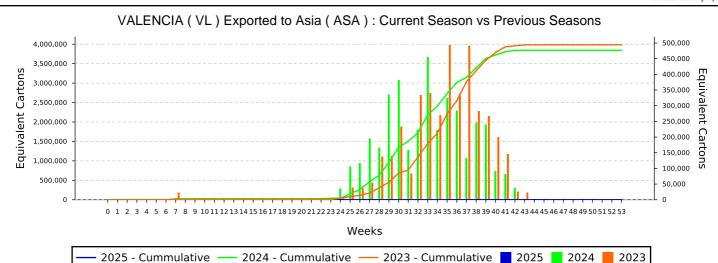
Indemnity:



(with Historical Data)

(Values expressed in 15.00kg equivalent cartons)





Wools	2025 Cumant	2025 Cummulative	2024 Current	2024 Cummulative	2022	2022 Cumana datin-
Week 0	2025 - Current	2025 - Cummulative	2024 - Current	2024 - Cummulative	2023 - Current	2023 - Cummulative
1	0	0	0	0		
2	0	0	0	,		<u> </u>
3	0	0	0	0	0	<u> </u>
4						<u> </u>
5	0	0	0	0		<u> </u>
6	0	0	0	0		<u> </u>
7	0	0	0	0	0	00.000
8	0	0	0	0		23,932
9		0	0	0		23,932
10	0	0	0	0		23,932 23,932
11	0	0	0	0		
12						23,932
13	0	0	0	0		23,932
14	0	0	0	0		23,932
15	0	0	0	0		23,932
16	0	0	0		0	23,932
17	0	0	0	0		23,932
18						23,932
19	0	0	0	0		23,932
20	0	0	0	0	0	23,932
21						23,932
22	0	0	0	0		23,932
23	0	0	5 204	0	3,157	27,089
23	0	0	5,824	5,824	7,893	34,982
25	0	0	35,745	41,569	6,469	41,451
26	0	0	106,748	148,316	38,706	80,157
27	0	0	117,988	266,304	36,759	116,917
28	0	0	195,146	461,450	55,047	171,964
28	0	0	166,026	627,476	137,990	309,954
30	0	0	335,676	963,151	139,727	449,681
31	0	0	382,618	1,345,769	233,825	683,506
32	0	0	158,161	1,503,930	83,728	767,234
33	0	0	223,563	1,727,493	333,426	1,100,660
34	0	0	455,650	2,183,143	340,511	1,441,171
35	0	0	222,978	2,406,122	270,509	1,711,680
	0	0	323,848	2,729,969	494,383	2,206,063
36 37	0	0	284,896	3,014,865	339,131	2,545,194
37	0	0	132,465	3,147,330	492,470	3,037,664
38	0	0	245,934	3,393,264	282,419	3,320,083
39 40	0	0	240,351	3,633,615	266,715	3,586,798
40	0	0	91,094	3,724,709	199,993	3,786,791
41	0	0	81,349	3,806,058	145,952	3,932,743
42	0	0	36,712	3,842,770	27,056	3,959,799
43	0	0	1,664	3,844,434	23,183	3,982,982
	0	0	0	3,844,434	1,463	3,984,445
45	0	0	0	3,844,434	1,672	3,986,118
46	0	0	0	3,844,434	0	3,986,118
47	0	0	0	3,844,434	0	3,986,118
48	0	0	0	3,844,434	0	3,986,118
49	0	0	0	3,844,434	0	3,986,118
50	0	0	0	3,844,434	0	3,986,118
51	0	0	0	3,844,434	0	3,986,118
52	0	0	0	3,844,434	0	3,986,118
53	0	0	0	3,844,434	0	3,986,118

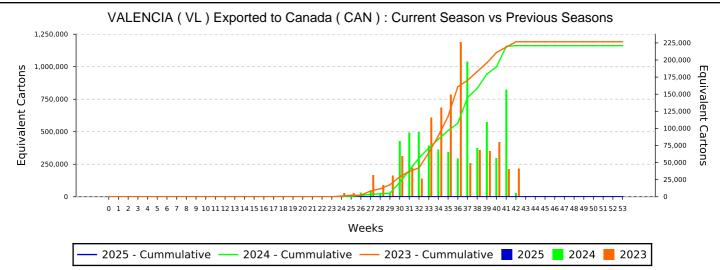
Indemnity:



(with Historical Data)

(Values expressed in 15.00kg equivalent cartons)





Week	2025 - Current	2025 - Cummulative	2024 - Current	2024 - Cummulative	2023 - Current	2023 - Cummulative
0	0	0	0	0	0	
1	0	0	0	0	0	
2	0	0	0	0	0	
3	0	0	0	0	0	
4	0	0	0	0	0	
5	0	0	0	0	0	
6	0	0	0	0	0	
7	0	0	0	0	0	
8	0	0	0	0	0	
9	0	0	0	0	0	
10	0	0	0	0	0	
11	0	0	0	0	0	
12	0	0		0	0	
13			0			
14	0	0	0	0	0	
	0	0	0	0	0	
15	0	0	0	0	0	
16	0	0	0	0	0	
17	0	0	0	0	0	
18	0	0	0	0	0	
19	0	0	0	0	0	
20	0	0	0	0	0	
21	0	0	0	0	0	
22	0	0	0	0	0	
23	0	0	0	0	0	
24	0	0	1,412	1,412	5,218	5,2
25	0	0	1,828	3,240	5,735	10,9
26	0	0	6,573	9,812	913	11,8
27	0	0	8,651	18,464	31,973	43,8
28	0	0	3,840	22,304	17,241	61,0
29	0	0	5,745	28,049	31,315	92,
30	0	0	81,625	109,674	59,856	152,2
31	0	0	93,766	203,440	42,898	195,
32	0	0	94,707	298,147	26,633	221,
33	0	0	75,239	373,386	116,046	337,8
34	0	0	69,299	442,685	130,779	468.0
35	0	0	65,354	508,039	149,647	618,2
36	0	0	55,971	564,009	226,660	844,
37	0	0	197,657	761,666	49,661	894,5
38	0	0	71,523	833,189	68,062	962,
39	0	0	109,634	942,822	66,648	1,029,
40	0	0	56,525	999,347	80,321	1,109,
41	0	0				
42	0	0	156,641	1,155,988	40,545	1,150,
43			5,734	1,161,722	41,469	1,191,
44	0	0	0	1,161,722	0	1,191,
	0	0	0	1,161,722	0	1,191,
45	0	0	0	1,161,722	0	1,191,
46	0	0	0	1,161,722	0	1,191,
47	0	0	0	1,161,722	0	1,191,
48	0	0	0	1,161,722	0	1,191,
49	0	0	0	1,161,722	0	1,191,
50	0	0	0	1,161,722	0	1,191,
51	0	0	0	1,161,722	0	1,191,
52	0	0	0	1,161,722	0	1,191,
53	0	0	0	1,161,722	0	1,191,0

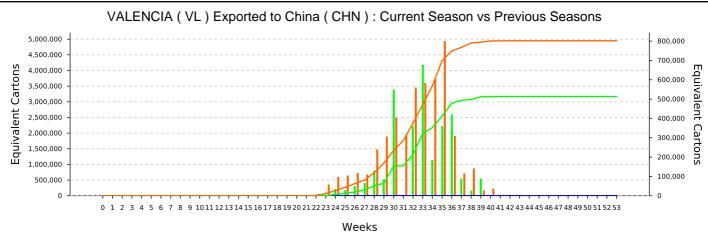
Indemnity:



(with Historical Data)

(Values expressed in 15.00kg equivalent cartons)





 20	025 - Cummulative	e — 2024 - Cum	nmulative — 202	23 - Cummulative	2025 2024	4 2023
Week	2025 - Current	2025 - Cummulative	2024 - Current	2024 - Cummulative	2023 - Current	2023 - Cummula
_						(

Week	2025 - Current	2025 - Cummulative	2024 - Current	2024 - Cummulative	2023 - Current	2023 - Cummulative
0	0	0	0	0	0	q
1	0	0	0	0	0	d
2	0	0	0	0	0	Q
3	0	0	0	0	0	C
4	0	0	0	0	0	C
5	0	0	0	0	0	C
6	0	0	0	0	0	a
7	0	0	0	0	0	C
8	0	0	0	0	0	C
9	0	0	0	0	0	C
10	0	0	0	0	0	C
11	0	0	0	0	0	C
12	0	0	0	0	0	0
13	0	0	0	0	0	C
14	0	0	0	0	0	C
15	0	0	0	0	0	C
16	0	0	0	0	0	C
17	0	0	0	0	0	
18	0	0	0	0	0	
19	0	0	0	0	0	
20	0	0	0	0	0	
21	0	0	0	0	0	0
22	0	0	0	0	9,691	9,691
23	0	0	4,992	4,992	58,036	67,727
24	0	0	34,861	39,853	96,043	163,770
25	0	0	30,481	70,334	104,842	268,612
26	0	0	50,397	120,731	118,211	386,823
27	0	0	65,811	186,542	108,909	495,732
28	0	0	130,070	316,612	238,207	733,939
29	0	0	84,028	400,641	307,568	1,041,507
30	0	0	549,801	950,442	405,134	1,446,641
31	0	0	4,884	955,326	315,749	1,762,390
32	0	0	359,906	1,315,232	559,715	2,322,104
33	0	0	675,287	1,990,519	583,996	2,906,100
34	0	0	184,774	2,175,293	603,931	3,510,031
35	0	0	360,907	2,536,200	801,745	4,311,776
36	0	0	420,579	2,956,779	310,133	4,621,909
37	0	0	88,824	3,045,603	115,142	4,737,051
38	0	0	27,306	3,072,909	140,011	4,877,062
39	0	0	88,023	3,160,932	26,303	4,903,365
40	0	0	4,992	3,165,924	38,547	4,941,912
41	0	0	3,266	3,169,189	4,838	4,946,750
42	0	0	0	3,169,189	1,561	4,948,312
43	0	0	0	3,169,189	0	4,948,312
44	0	0	0	3,169,189	0	4,948,312
45	0	0	0	3,169,189	0	4,948,312
46	0	0	0	3,169,189	0	4,948,312
47	0	0	0	3,169,189	0	4,948,312
48	0	0	0		0	4,948,312
49	0	0	0	3,169,189 3,169,189	0	4,948,312
50	0	0	0		0	4,948,312
50				3,169,189		
52	0	0	0	3,169,189	0	4,948,312
52	0	0	0	3,169,189	0	4,948,312
<u>03</u>	0	0	0	3, 169, 189	0	4,948,312

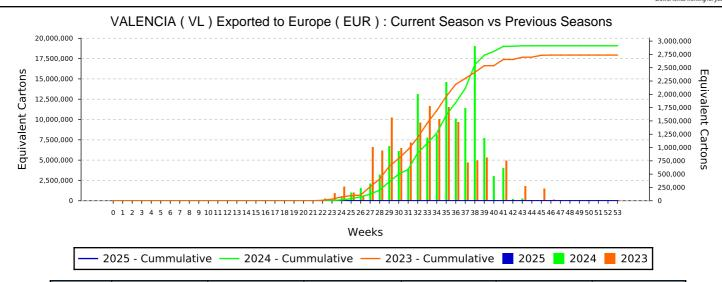
Indemnity:



(with Historical Data)

(Values expressed in 15.00kg equivalent cartons)





Week	2025 - Current	2025 - Cummulative	2024 - Current	2024 - Cummulative	2023 - Current	2023 - Cummulative
0	0	0	0	0	0	d
1	0	0	0	0	0	a
2	0	0	0	0	0	a
3	0	0	0	0	0	a
4	0	0	0	0	0	a
5	0	0	1,131	1,131	0	C
6	0	0	1,248	2,379	0	C
7	0	0	0	2,379	0	C
8	0	0	0	2,379	0	C
9	0	0	0	2,379	0	C
10	0	0	0	2,379	0	C
11	0	0	1,038	3,417	0	C
12	0	0	0	3,417	0	C
13	0	0	0	3,417	0	0
14	0	0	0	3,417	0	C
15	0	0	0	3,417	0	C
16	0	0	0	3,417	4,485	4,485
17	0	0	0	3,417	0	4,485
18	0	0	0	3,417	0	4,485
19	0	0	0	3,417	0	4,485
20	0	0	0	3,417	0	4,485
21	0	0	0	3,417	0	4,485
22	0	0	24,206	27,623	45,003	49,488
23	0	0	0	27,623	150,076	199,565
24	0	0	71,601	99,224	271,700	471,265
25	0	0	151,017	250,241	155,362	626,627
26	0	0	237,934	488,175	77,768	704,395
27	0	0	320,739	808,914	1,007,768	1,712,163
28	0	0	490,740	1,299,654	942,872	2,655,035
29	0	0	1,027,655	2,327,309	1,560,084	4,215,119
30	0	0	933,739	3,261,048	989,707	5,204,826
31	0	0	603,670	3,864,718	1,092,495	6,297,320
32	0	0	2,002,603	5,867,320	1,467,007	7,764,327
33	0	0	1,190,139	7,057,459	1,782,847	9,547,174
34	0	0	1,245,457	8,302,916	1,536,692	11,083,866
35	0	0	2,231,977	10,534,893	1,764,130	12,847,996
36	0	0	1,547,447	12,082,340	1,480,150	14,328,146
37	0	0	1,745,513	13,827,853	722,824	15,050,970
38 39	0	0	2,912,106	16,739,959	759,041	15,810,010
40	0	0	1,179,207	17,919,166	813,207	16,623,218
40	0	0	460,651	18,379,817	5,439	16,628,657
41	0	0	619,581	18,999,398	760,115	17,388,772
42	0	0	31,509	19,030,907	0	17,388,772
43	0	0	38,190	19,069,097	281,438	17,670,210
45	0	0	8,267	19,077,364	3,575	17,673,785
46	0	0	0	19,077,364	233,893	17,907,678
47	0	0		19,077,364	26,066	17,933,744
48	0	0	0	19,077,364	0	17,933,744
49	0		0	19,077,364	0	17,933,744
50	0	0	0	19,077,364	0	17,933,744
50			0	19,077,364		17,933,744
52	0	0	0	19,077,364	0	17,933,744
53		0		19,077,364	0	17,933,744
23	0	0	0	19,077,364	0	17,933,744

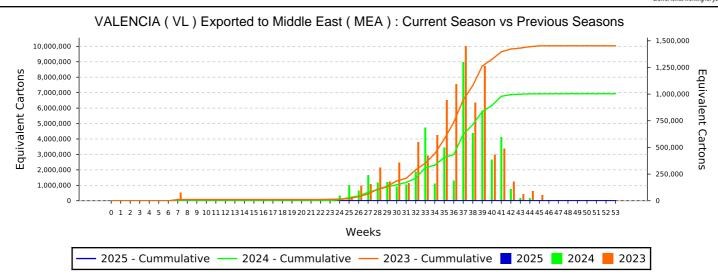
Indemnity:



(with Historical Data)

(Values expressed in 15.00kg equivalent cartons)





Week	2025 - Current	2025 - Cummulative	2024 - Current	2024 - Cummulative	2023 - Current	2023 - Cummulative
0	0	0	0	0	0	C
1	0	0	0	0	0	C
2	0	0	0	0	0	C
3	0	0	0	0	0	C
4	0	0	0	0	0	C
5	0	0	0	0	0	C
6	0	0	0	0	0	C
7	0	0	0	0	78,573	78,573
8	0	0	0	0	0	78,573
9	0	0	0	0	0	78,573
10	0	0	0	0	0	78,573
11	0	0	0	0	0	78,573
12	0	0	0	0	0	78,573
13	0	0	0	0	0	78,573
14	0	0	0	0	0	78,573
15	0	0	0	0	0	78,573
16	0	0	0	0	0	78,573
17	0	0	0	0	0	78,573
18	0	0	0	0	0	78,573
19	0	0	0	0	0	78,573
20	0	0	0	0	0	78,573
21	0	0	0	0	0	78,573
22	0	0	0	0	0	78,573
23	0	0	11,648	11,648	15,028	93,602
24	0	0	49,431	61,079	12,754	106,355
25	0	0	146,865	207,945	26,941	133,296
26	0	0	98,403	306,347	140,995	274,292
27	0	0	241,080	547,428	159,395	433,687
28	0	0	173,202	720,630	310,704	744,391
29	0	0	174,715	895,345	179,639	924,030
30	0	0	134,978	1,030,323	358,677	1,282,707
31	0	0	152,624	1,182,947	166,892	1,449,599
32	0	0	272,397	1,455,344	549,830	1,999,429
33	0	0	686,707	2,142,052	424,359	2,423,788
34	0	0	160,030	2,302,082	615,883	3,039,671
35	0	0	500,348	2,802,429	945,391	3,985,062
36	0	0	191,097	2,993,527	1,095,856	5,080,918
37	0	0	1,301,860	4,295,386	1,453,150	6,534,068
38	0	0	634,110	4,929,496	919,854	7,453,922
39	0	0	847,474	5,776,970	1,264,755	8,718,677
40	0	0	387,953	6,164,924	432,693	9,151,370
41	0	0	596,619	6,761,542	489,650	9,641,020
42	0	0	109,763	6,871,305	181,629	9,822,650
43	0	0	25,297	6,896,602	63,663	9,886,313
44	0	0	24,628	6,921,230	89,962	9,976,275
45	0	0	1,664	6,922,894	53,694	10,029,968
46	0	0	1,664	6,924,558	4,596	10,034,565
47	0	0	4,800	6,929,358	4,390	10,034,565
48	0	0	0	6,929,358	0	10,034,565
49	0	0	0	6,929,358	0	10,034,565
50	0	0	0	6,929,358	0	10,034,565
51	0	0	0	6,929,358	0	10,034,565
52					0	
53	0	0	0	6,929,358	0	10,034,565
აა	0	0	0	6,929,358	0	10,034,565

Indemnity:



2024 - Cummulative -

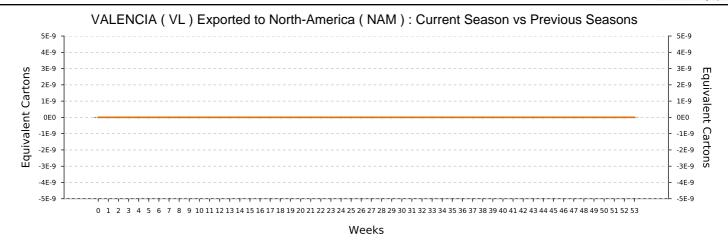
(with Historical Data)

2025 - Cummulative

(Values expressed in 15.00kg equivalent cartons)

– 2023 - Cummulative **2**025





14/ /-	0005 0	0005 0 / //	0004 0 1	0004 0 4 11	0000 0	0000 0 1 1
Week	2025 - Current	2025 - Cummulative	2024 - Current	2024 - Cummulative	2023 - Current	2023 - Cummulative
0	0	0	0	0		
1	0	0	0	0		
2	0	0	0	0		
3	0	0	0	0		
4	0	0	0	0	0	
5	0	0	0	0	0	
6	0	0	0	0	0	
7	0	0	0	0	0	
8	0	0	0	0	0	
9	0	0	0	0	0	
10	0	0	0	0		
11	0	0	0	0		
12	0	0	0	0		
13	0	0	0	0		
14	0	0	0	0	0	
15	0	0	0	0		
16	0	0	0	0		
17	0	0	0	0		
18						
	0	0	0	0		
19	0	0	0	0		
20	0	0	0	0		
21	0	0	0	0	0	
22	0	0	0	0		
23	0	0	0	0		
24	0	0	0	0	0	
25	0	0	0	0	0	
26	0	0	0	0	0	
27	0	0	0	0	0	
28	0	0	0	0		
29	0	0	0	0	0	
30	0	0	0	0		
31	0	0	0	0		
32	0	0	0	0	0	
33	0	0	0	0		
34	0	0	0	0		
35				0		
36	0	0	0			
37	0		0	0		
	0	0	0	0		
38	0	0	0	0		
39	0	0	0	0		
40	0	0	0	0		
41	0	0	0	0		
42	0	0	0	0		
43	0	0	0	0	0	
44	0	0	0	0		
45	0	0	0	0		
46	0	0	0	0	0	
47	0	0	0	0		
48	0	0	0	0		
	0	0	0	0		
49	۱ ۷					
	n	ام	n l	ΛΙ	n l	
50	0	0	0	0		
	0 0	0 0 0	0 0 0	0 0 0	0	

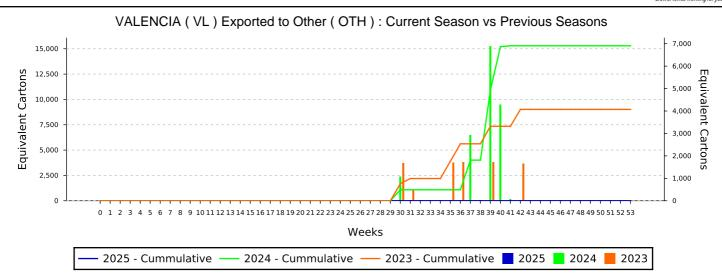
Indemnity:



(with Historical Data)

(Values expressed in 15.00kg equivalent cartons)





Week 2028 - Current	mmulative
2	
3	
4 0	
5 0	
6	
7 0	
8	
8 0	
9	
11	
12	
13	
14 0	
15	
16 0	
177 0	
18 0	
18 0	
19	
20	
22 0	
23	
24 0	
24 0	
26 0	
26 0	
28 0	
29 0	
29 0	
30	
31 0 0 0 1,082 507 32 0 0 0 1,082 0 33 0 0 0 1,082 0 34 0 0 0 1,082 0 35 0 0 0 1,082 1,707 36 0 0 0 1,082 1,719 37 0 0 2,926 4,008 0 38 0 0 0 4,008 0 39 0 0 6,908 10,916 1,729 40 0 0 4,290 15,206 0 41 0 0 88 15,294 0 42 0 0 0 15,294 0 43 0 0 0 15,294 0 44 0 0 0 15,294 0 45 0 0	1,68
33 0 0 0 1,082 0 34 0 0 0 1,082 0 35 0 0 0 1,082 1,707 36 0 0 0 1,082 1,719 37 0 0 2,926 4,008 0 38 0 0 0 4,008 0 39 0 0 6,908 10,916 1,729 40 0 0 4,290 15,206 0 41 0 0 88 15,294 0 42 0 0 0 15,294 0 43 0 0 0 15,294 0 44 0 0 0 15,294 0 45 0 0 0 15,294 0 46 0 0 0 15,294 0 46 0 0	2,19
33 0 0 0 1,082 0 34 0 0 0 1,082 0 35 0 0 0 1,082 1,707 36 0 0 0 1,082 1,719 37 0 0 2,926 4,008 0 38 0 0 0 4,008 0 39 0 0 6,908 10,916 1,729 40 0 0 4,290 15,206 0 41 0 0 88 15,294 0 42 0 0 0 15,294 0 43 0 0 0 15,294 0 44 0 0 0 15,294 0 45 0 0 0 15,294 0 46 0 0 0 15,294 0 46 0 0	2,19
35 0 0 0 1,082 1,707 36 0 0 0 1,082 1,719 37 0 0 2,926 4,008 0 38 0 0 0 4,008 0 39 0 0 6,908 10,916 1,729 40 0 0 4,290 15,206 0 41 0 0 88 15,294 0 42 0 0 0 15,294 0 43 0 0 0 15,294 0 44 0 0 0 15,294 0 45 0 0 0 15,294 0 46 0 0 0 15,294 0 47 0 0 0 15,294 0	2,19
36 0 0 0 1,082 1,719 37 0 0 2,926 4,008 0 38 0 0 0 4,008 0 39 0 0 6,908 10,916 1,729 40 0 0 4,290 15,206 0 41 0 0 88 15,294 0 42 0 0 0 15,294 0 43 0 0 0 15,294 0 44 0 0 0 15,294 0 45 0 0 0 15,294 0 46 0 0 0 15,294 0 47 0 0 0 15,294 0	2,19
36 0 0 0 1,082 1,719 37 0 0 2,926 4,008 0 38 0 0 0 4,008 0 39 0 0 6,908 10,916 1,729 40 0 0 4,290 15,206 0 41 0 0 88 15,294 0 42 0 0 0 15,294 0 43 0 0 0 15,294 0 44 0 0 0 15,294 0 45 0 0 0 15,294 0 46 0 0 0 15,294 0 47 0 0 0 15,294 0	3,90
37 0 0 2,926 4,008 0 38 0 0 0 4,008 0 39 0 0 6,908 10,916 1,729 40 0 0 4,290 15,206 0 41 0 0 88 15,294 0 42 0 0 0 15,294 1,667 43 0 0 0 15,294 0 44 0 0 0 15,294 0 45 0 0 0 15,294 0 46 0 0 0 15,294 0 47 0 0 0 15,294 0	5,61
38 0 0 0 4,008 0 39 0 0 6,908 10,916 1,729 40 0 0 4,290 15,206 0 41 0 0 88 15,294 0 42 0 0 0 15,294 1,667 43 0 0 0 15,294 0 44 0 0 0 15,294 0 45 0 0 0 15,294 0 46 0 0 0 15,294 0 47 0 0 0 15,294 0	5,61
39 0 0 6,908 10,916 1,729 40 0 0 4,290 15,206 0 41 0 0 88 15,294 0 42 0 0 0 15,294 1,667 43 0 0 0 15,294 0 44 0 0 0 15,294 0 45 0 0 0 15,294 0 46 0 0 0 15,294 0 47 0 0 0 15,294 0	5,61
40 0 0 4,290 15,206 0 41 0 0 88 15,294 0 42 0 0 0 15,294 1,667 43 0 0 0 15,294 0 44 0 0 0 15,294 0 45 0 0 0 15,294 0 46 0 0 0 15,294 0 47 0 0 0 15,294 0	7,34
41 0 0 88 15,294 0 42 0 0 0 15,294 1,667 43 0 0 0 15,294 0 44 0 0 0 15,294 0 45 0 0 0 15,294 0 46 0 0 0 15,294 0 47 0 0 0 15,294 0	7,34
42 0 0 0 15,294 1,667 43 0 0 0 15,294 0 44 0 0 0 15,294 0 45 0 0 0 15,294 0 46 0 0 0 15,294 0 47 0 0 0 15,294 0	7,34
43 0 0 0 15,294 0 44 0 0 0 15,294 0 45 0 0 0 15,294 0 46 0 0 0 15,294 0 47 0 0 0 15,294 0	9,01
44 0 0 0 15,294 0 45 0 0 0 15,294 0 46 0 0 0 15,294 0 47 0 0 0 15,294 0	9,01
45 0 0 0 15,294 0 46 0 0 0 15,294 0 47 0 0 0 15,294 0	9,01
46 0 0 0 15,294 0 47 0 0 0 15,294 0	9,01
47 0 0 0 15,294 0	9,01
	9,01
	9,01
49 0 0 0 15,294 0	9,01
50 0 0 0 15,294 0	9,01
51 0 0 0 15,294 0	9,01
52 0 0 0 15,294 0	9,01
53 0 0 0 15,294 0	9,01

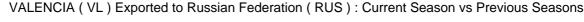
Indemnity:

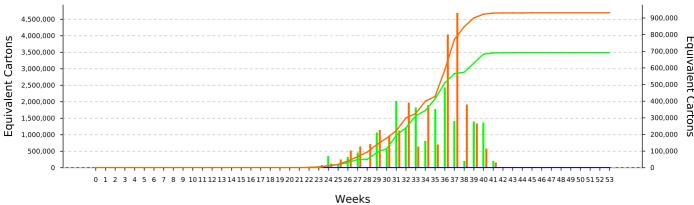


(with Historical Data)

(Values expressed in 15.00kg equivalent cartons)







— 2025 - Cummulative — 2024 - Cummulative — 2023 - Cummulative **2**025 **2**024 **2**023

Week	2025 - Current	2025 - Cummulative	2024 - Current	2024 - Cummulative	2023 - Current	2023 - Cummulative
0	0	0	0	0	0	d
1	0	0	0	0	0	d
2	0	0	0	0	0	a
3	0	0	0	0	0	q
4	0	0	0	0	0	a
5	0	0	0	0	0	a
6	0	0	0	0	0	q
7	0	0	0	0	0	q
8	0	0	0	0	0	q
9	0	0	0	0	0	q
10	0	0	0	0	0	q
11	0	0	0	0	0	q
12	0	0	0	0	0	9
13	0	0	0	0	0	9
14	0	0	0	0	0	q
15	0	0	0	0	0	q
16	0	0	0	0	0	q
17	0	0	0	0	0	9
18	0	0	0	0	0	9
19	0	0	0	0	0	9
20	0	0	0	0	0	9
21	0	0	0	0	2,051	2,051
22	0	0	2,038	2,038	6,529	8,580
23	0	0	0	2,038	17,356	25,936
24	0	0	69,281	71,319	26,745	52,681
25	0	0	21,611	92,931	48,955	101,636
26	0	0	64,783	157,714	103,082	204,718
27 28	0	0	92,636	250,350	128,567	333,285
29	0	0	3,038	253,388	142,976	476,260
30	0	0	212,072	465,460	227,829	704,089
31	0	0	109,995	575,455	191,425	895,514
32	0	0	399,830 238,750	975,284 1,214,035	224,463 393,259	1,119,977 1,513,235
33	0	0	360,673	1,574,708	127,404	1,640,639
34	0	0	159,575	1,734,283	377,550	2,018,189
35	0	0	354,527	2,088,810	140,947	2,159,136
36	0	0	482,238	2,571,048	800,710	2,959,847
37	0	0	281,148	2,852,196	931,536	3,891,383
38	0	0	40,914	2,893,110	381,057	4,272,440
39	0	0	277,656	3,170,766	267,172	4,539,612
40	0	0	270,872	3,441,638	116,311	4,655,922
41	0	0	39,633	3,481,271	31,190	4,687,112
42	0	0	3,328	3,484,599	4,867	4,691,979
43	0	0	2,884	3,487,483	0	4,691,979
44	0	0	1,468	3,488,952	0	4,691,979
45	0	0	0	3,488,952	5,067	4,697,046
46	0	0	0	3,488,952	0	4,697,046
47	0	0	0	3,488,952	0	4,697,046
48	0	0	0	3,488,952	0	4,697,046
49	0	0	0	3,488,952	0	4,697,046
50	0	0	0	3,488,952	0	4,697,046
51	0	0	0	3,488,952	0	4,697,046
52	0	0	0	3,488,952	0	4,697,046
53	0	0	0	3,488,952	0	4,697,046
		0	Ü	3, 130,002	٥	.,557,676

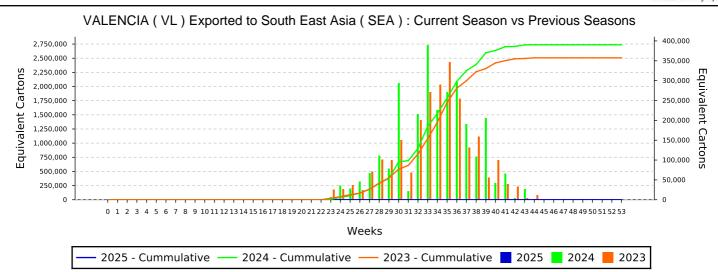
Indemnity:



(with Historical Data)

(Values expressed in 15.00kg equivalent cartons)





Week	2025 - Current	2025 - Cummulative	2024 - Current	2024 - Cummulative	2023 - Current	2023 - Cummulative
0	0	0	0	0	0	q
1	0	0	0	0	0	d
2	0	0	0	0	0	a
3	0	0	0	0	0	d
4	0	0	0	0	0	d
5	0	0	0	0	0	d
6	0	0	0	0	0	d
7	0	0	0	0	0	0
8	0	0	0	0	0	0
9	0	0	0	0	0	0
10	0	0	0	0	0	9
11	0	0	0	0	0	-
12	0	0	0	0	0	
13	0	0	0	0	0	0
14	0	0	0	0	0	0
15	0	0	0	0	0	0
16	· ·					9
	0	0	0	0	0	0
17	0	0	0	0	0	<u></u>
18	0	0	0	0	0	q
19	0	0	0	0	0	0
20	0	0	0	0	0	C
21	0	0	0	0	0	C
22	0	0	0	0	0	C
23	0	0	7,488	7,488	26,241	26,241
24	0	0	36,090	43,578	27,087	53,328
25	0	0	28,253	71,831	37,150	90,478
26	0	0	46,538	118,369	24,775	115,253
27	0	0	66,800	185,169	71,341	186,594
28	0	0	111,657	296,826	100,925	287,519
29	0	0	78,124	374,950	100,658	388,178
30	0	0	294,023	668,973	150,043	538,220
31	0	0	22,133	691,106	69,199	607,420
32	0	0	215,560	906,666	200,386	807,806
33	0	0	390,309	1,296,975	271,302	1,079,108
34	0	0	225,772	1,522,747	289,680	1,368,788
35	0	0	271,363	1,794,110	346,363	1,715,151
36	0	0	296,452	2,090,562	255,584	1,970,735
37	0	0	190,341	2,280,903	131,618	2,102,353
38	0	0	109,162	2,390,065	159,227	2,261,580
39	0	0	205,900	2,595,965	55,572	2,317,152
40	0	0	41,635	2,637,601	99,871	2,417,023
41	0	0	65,597	2,703,198	39,923	2,456,946
42	0	0	4,828	2,708,026	32,815	2,489,761
43	0	0	27,593	2,735,619	5,010	2,494,770
44	0	0	1,664	2,737,283	11,779	2,506,549
45	0	0	1,004	2,737,283	11,779	2,506,549
46	0	0	0	2,737,283	0	2,506,549
47						
48	0	0	0	2,737,283	0	2,506,549
48	0	0	0	2,737,283	0	2,506,549
	0	0	0	2,737,283	0	2,506,549
50	0	0	0	2,737,283	0	2,506,549
51	0	0	0	2,737,283	0	2,506,549
52	0	0	0	2,737,283	0	2,506,549
53	0	0	0	2,737,283	0	2,506,549

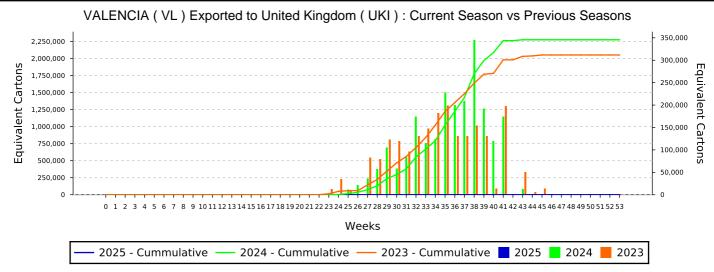
Indemnity:



(with Historical Data)

(Values expressed in 15.00kg equivalent cartons)





Week	2025 - Current	2025 - Cummulative	2024 - Current	2024 - Cummulative	2023 - Current	2023 - Cummulative
0	0	0	0	0	0	C
1	0	0	0	0	0	C
2	0	0	0	0	0	C
3	0	0	0	0	0	C
4	0	0	0	0	0	(
5	0	0	0	0	0	C
6	0	0	0	0	0	C
7	0	0	0	0	0	(
8	0	0	0	0	0	(
9	0	0	0	0	0	(
10	0	0	0	0	0	(
11	0	0	0	0	0	(
12	0	0	0	0	0	(
13	0	0	0	0	0	(
14	0	0	0	0	0	(
15	0	0	0	0	0	(
16	0	0	0	0	0	(
17	0	0	0	0	0	(
18	0	0	0	0	0	
19	0	0	0	0	0	(
20	0	0	0	0	0	(
21	0	0	0	0	0	(
22	0	0	1,563	1,563	1,564	1,564
23	0	0	0	1,563	12,489	14,053
24	0	0	1,701	3,265	35,571	49.624
25	0	0	12,092	15,357	11,029	60,654
26	0	0	22,282	37,638	32	60,685
27	0	0	36,038	73,676	82,986	143,671
28	0	0	57,345	131,022	79,781	223,452
29	0	0	105,922	236,944	123,273	346,726
30	0	0	58,853	295,797	120,136	466,862
31	0	0	84,419	380,216	95,952	562,814
32	0	0	174,500	554,716	130,872	693,686
33	0	0	115,958	670,674	147,665	841,351
34	0	0	123,821	794,495	181,985	1,023,337
35	0	0	227,916	1,022,411	198,802	1,222,139
36	0	0	199,734	1,222,145	131,220	1,353,359
37	0	0	208,806	1,430,951	131,420	1,484,779
38	0	0	345,643	1,776,594	154,115	1,638,895
39	0	0	192,520	1,969,114	131,063	1,769,958
40	0	0	119,828	2,088,942	13,977	1,783,935
41	0	0	174,393	2,263,335	197,873	1,981,809
42	0	0	416	2,263,751	0	1,981,809
43	0	0	12,797	2,276,547	50,950	2,032,759
44	0	0	0	2,276,547	6,412	2,039,171
45	0	0	0	2,276,547	14,107	2,053,278
46	0	0	0	2,276,547	0	2,053,278
47	0	0	0	2,276,547	0	2,053,278
48	0	0	0	2,276,547	0	2,053,278
49	0	0	0	2,276,547	0	2,053,278
50	0	0	0	2,276,547	0	2,053,278
51	0	0	0	2,276,547	0	2,053,278
52	0	0	0	2,276,547	0	2,053,278
53	0	0	0	2,276,547	0	2,053,278

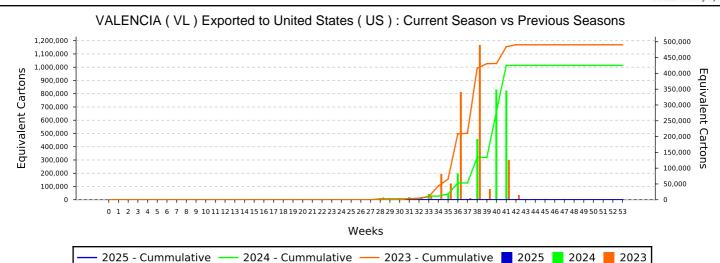
Indemnity:



(with Historical Data)

(Values expressed in 15.00kg equivalent cartons)





Week	2025 - Current	2025 - Cummulative	2024 - Current	2024 - Cummulative	2023 - Current	2023 - Cummulative
0	2025 - Current 0		2024 - Current 0	2024 - Cummulative 0	2023 - Current 0	2023 - Cummulative
1	0		0	0		
2	0		0	0	0	
3	0	0	0	0	0	
4	0	0	0	0	0	
5	0	0	0	0	0	
6	0	0	0	0	0	
7	0		0	0		
8	0		0	0	0	
9	0	0	0	0	0	
10	0		0	0		
11	0		0	0	0	
12	0	0	0	0	0	
13	0		0	0		
14	0		0	0	0	(
15	0	0	0	0	0	(
16	0		0	0		(
17	0		0	0	0	(
18	0	0	0	0	0	(
19	0	0	0	0	0	(
20	0	0	0	0	0	(
21	0	0	0	0	0	(
22	0	0	0	0	0	(
23	0	0	0	0	0	(
24	0	0	0	0	0	(
25	0	0	0	0	393	393
26	0	0	0	0	0	393
27	0	0	0	0	0	393
28	0		0	0	6,699	7,09
29	0		0	0	0	7,09
30	0		0	0	0	7,09
31	0		8,653	8,653	0	7,09
32	0		0	8,653	4,855	11,946
33	0		18,779	27,432	10,582	22,528
34	0		0	27,432	81,853	104,380
35	0		15,830	43,261	51,906	156,287
36	0		83,473	126,735	340,380	496,667
37	0		0	126,735	4,949	501,618
38 39	0		192,519	319,254	490,473	992,088
39 40	0		0	319,254	34,377	1,026,464
40	0		348,428	667,682	1,535	1,028,000
41	0	0	345,775	1,013,458	126,031	1,154,03
43	0		0	1,013,458	15,079	1,169,110
43	0	0	0	1,013,458	0	1,169,110
45	0		0	1,013,458	0	1,169,110
45	0		0	1,013,458 1,013,458	0	1,169,110 1,169,110
47	0	0	0	1,013,458	0	1,169,110
48	0		0	1,013,458	0	1,169,110
49	0		0	1,013,458	0	1,169,110
50	0	0	0	1,013,458	0	1,169,110
51	0		0	1,013,458	0	1,169,110
52	0	0	0	1,013,458	0	1,169,110
53	0		0	1,013,458	0	1,169,110
- 55	1 0	1 0	U	1,013,458	U	1,109,110

Indemnity:



agrihub ORANGES Despatch Summary per Export

(with Historical Data)

(Values expressed in 15.00kg equivalent cartons)



Glossary of Key Terms

Actual Cartons (ActCtn)

• Number of cartons that are on a pallet as provided by data source. (The number cartons can differ depending on the pack type code e.g. J60B has 2 cartons, and A15C has 80 cartons)

Country of Origin

Reports are based on South African exports only. The country of origin code in the data source is ZA.

Equivalent Cartons (EqvCtns)

- The net mass provided by the data source, divided by the standard mass as per commodity.
- Nett mass is validated to be within certain tolerance based on pack type codes. e.g. Grapes standard mass is
 4.5 kg where the Oranges are 15kg and Grapefruit is at 17kg

Pallet Quantity (Plt_Qty)

The Pallet Quantity provided by data source. No distinction is made between pallet types

Port Of Loading (POL)

Port of Loading

Shipped Date

- Shipped date is the sail date from the Port of Loading for the vessel.
- Pomefruit & Stonefruit Shipped Date / Export Week is the date of the last South African port of loading
- (Initially the shipped date is received from the data source.
 The vessel sail date is updated according to Marine traffic and Transnet to use the actual shipped dates)

Shipped_week

- The week of the year, starting on a Monday, derived from the shipped date.
- Pome and Stone fruit use Shipped_week_za in this field.

Shipped_week_pol

• The week of the year, starting on a Monday, derived from the shipped date when the vessel left the port.

Shipped week za

• The week of the year, starting on a Monday, derived from the shipped date when the vessel left the last South African POL. (NOT the port the container was loaded in)

Indemnity

Note: The airfreight volumes are supplied by PPECB.



agrihub ORANGES Despatch Summary per Export

(with Historical Data)

(Values expressed in 15.00kg equivalent cartons)



Glossary of Key Terms

Year To Date (YTD)

Year To Date (YTD) Data for the current season. The season dates are managed on commodity level.

Indemnity: