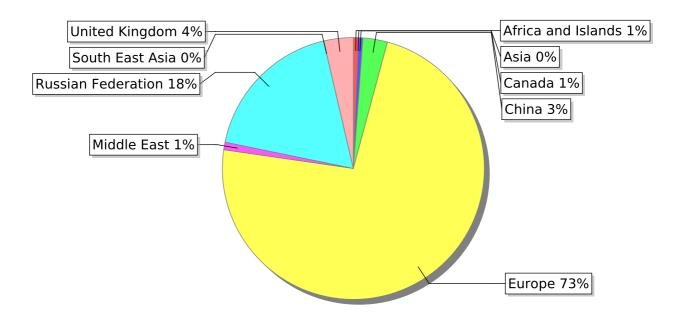
(with Historical Data)

(Values expressed in 17.00kg equivalent cartons)

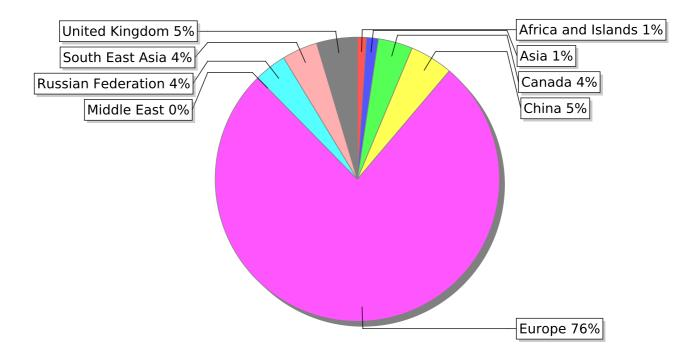


GRAPEFRUIT (GF): Current Season vs Previous Season

Current Season (2025) (YTD)



Previous Season (2024) (YTD)



Indemnity:

Agri-hub shall take all reasonable precautions to ensure that any information and data provided by Agri-hub from its information sources are correct. Neither Agri-hub nor any of its directors, employees or information sources take any responsibility for action or losses that might occur as a result of the usage of this information.

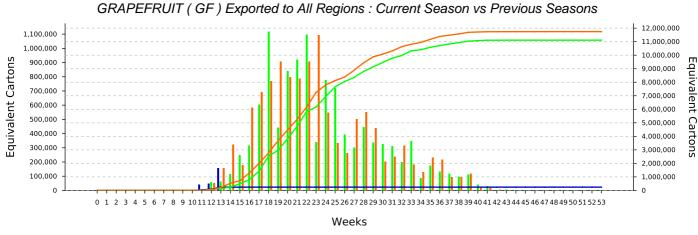
Note: The airfreight volumes are supplied by PPECB.

GRAPEFRUIT Grade 1&2 Dispatches by Export Region

(with Historical Data)

(Values expressed in 17.00kg equivalent cartons)





— 2025 - cummulative — 20)24 - cummulative —	2023 - cummulative	2025	2024	2023

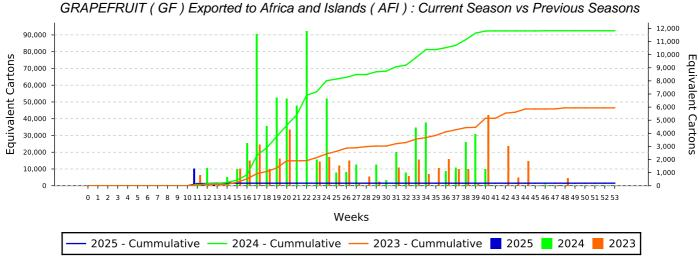
Week	2025 - Current	2025 - Cummulative	2024 - Current	2024 - Cummulative	2023 - Current	2023 - Cummulative
0	0	0	0	0	0	C
1	0	0	0	0	0	(
2	0	0	0	0	0	(
3	0	0	0	0	0	(
4	0	0	0	0	0	(
5	0	0	0	0	0	(
6	0	0	0	0	0	(
7	0	0	0	0	804	80-
8	0	0	3,811	3,811	0	80-
9	0	0	0	3,811	0	804
10	0	0	0	3,811	0	80-
11	40,874	40,874	6,473	10,284	824	1,62
12	47,562	88,436	59,787	70,072	51,258	52,880
13	155,290	243,726	60,179	130,251	158,004	210,890
14	0	243,726	113,456	243,707	323,396	534,280
15	0	243,726	249,336	493,043	178,451	712,73
16	0	243,726	313,671	806,713	583,763	1,296,49
17	0	243,726	602,710	1,409,424	691,888	1,988,38
18	0	243,726	1,117,512	2,526,936	770,148	2,758,530
19	0	243,726	441,444	2,968,380	905,451	3,663,983
20	0	243,726	838,062	3,806,442	795,824	4,459,81
21	0	243,726	920,018	4,726,461	785,892	5,245,70
22	0	243,726	1,096,417	5,822,878	904,570	6,150,274
23	0	243,726	340,583	6,163,460	1,092,607	7,242,88
24	0	243,726	774,940	6,938,401	545,813	7,788,694
25	0	243,726	721,290	7,659,691	333,139	8,121,83
26	0	243,726	392,379	8,052,070	260,685	8,382,518
27	0	243,726	301,186	8,353,256	501,506	8,884,024
28	0	243,726	445,914	8,799,170	552,351	9,436,37
29	0	243,726	336,475	9,135,645	437,465	9,873,83
30	0	243,726	326,704	9,462,349	201,907	10,075,74
31	0	243,726	311,746	9,774,095	237,088	10,312,83
32	0	243,726	200,357	9,974,452	315,332	10,628,160
33	0	243,726	345,499	10,319,951	182,074	10,810,240
34	0	243,726	86,505	10,406,455	129,806	10,940,04
35	0	243,726	173,140	10,579,595	230,007	11,170,052
36	0	243,726	131,937	10,711,533	215,214	11,385,260
37	0	243,726	117,459	10,828,992	93,998	11,479,26
38	0	243,726	97,019	10,926,011	92,616	11,571,880
39	0	243,726	111,003	11,037,014	118,752	11,690,63
40	0	243,726	42,033	11,079,047	25,263	11,715,89
41	0	243,726	29,157	11,108,204	17,794	11,733,68
42	0	243,726	0	11,108,204	4,018	11,737,70
43	0	243,726	4,429	11,112,633	2,401	11,740,10
44	0	243,726	0	11,112,633	1,888	11,741,99
45	0	243,726	0	11,112,633	0	11,741,99
46	0	243,726	78	11,112,711	0	11,741,990
47	0	243,726	0	11,112,711	71	11,742,06
48	0	243,726	0	11,112,711	605	11,742,67
49	0	243,726	0	11,112,711	0	11,742,67
50	0	243,726	0	11,112,711	0	11,742,67
51	0	243,726	0	11,112,711	0	11,742,67
52	0	243,726	0	11,112,711	0	11,742,67
53	0	243,726	0	11,112,711	0	11,742,672

GRAPEFRUIT Grade 1&2 Dispatches by Export Region

(with Historical Data)

(Values expressed in 17.00kg equivalent cartons)





Week	2025 - Current	2025 - Cummulative	2024 - Current	2024 - Cummulative	2023 - Current	2023 - Cummulative
0	0	0	0	0	0	
1	0	0	0	0	0	
2	0	0	0	0	0	
3	0	0	0	0	0	
4	0	0	0	0	0	
5	0	0	0	0	0	
6	0	0	0	0	0	
7	0	0	0	0	0	
8	0	0	0	0	0	
9	0	0	0	0	0	
10	0	0	0	0	0	
11				0		
12	1,323	1,323	0	-	824	
	0	1,323	1,352	1,352	0	
13	216	1,539	0	1,352	0	
14	0	1,539	676	2,028	0	
15	0	1,539	1,269	3,298	1,318	2
16	0	1,539	3,250	6,548	1,940	4
17	0	1,539	11,575	18,123	3,158	
18	0	1,539	4,544	22,667	1,285	8
19	0	1,539	6,742	29,409	2,082	10
20	0	1,539	6,671	36,080	4,280	14
21	0	1,539	6,116	42,195	0	1-
22	0	1,539	11,822	54,017	65	1.
23	0	1,539	2,012	56,029	1,841	1:
24	0	1,539	6,644	62,673	2,199	1.
25	0	1,539	1,007	63,680	1,540	20
26	0	1,539	1,055		1,927	22
27				64,735		
	0	1,539	1,630	66,365	199	22
28	0	1,539	0	66,365	703	2:
29	0	1,539	1,603	67,967	325	2
30	0	1,539	435	68,402	0	2
31	0	1,539	2,561	70,963	1,390	2
32	0	1,539	1,019	71,982	744	2
33	0	1,539	4,459	76,442	2,009	2
34	0	1,539	4,808	81,250	903	2
35	0	1,539	0	81,250	1,338	3
36	0	1,539	1,141	82,391	2,056	3.
37	0	1,539	1,396	83,787	1,276	3
38	0	1,539	3,337	87,124	1,270	3
39	0	1,539	3,942	91,066	184	3
40	0	1,539	1,260	92,325	5,409	4
41	0	1,539	63	92,389	0,100	4
42	0	1,539	0	92,389	3,040	4
43	0	1,539	0	92,389	613	4.
44	0	1,539	0	92,389		4.
45					1,888	
	0	1,539	0	92,389	0	4
46	0	1,539	78	92,467	0	4:
47	0	1,539	0	92,467	71	4
48	0	1,539	0	92,467	605	4
49	0	1,539	0	92,467	0	4
50	0	1,539	0	92,467	0	4
51	0	1,539	0	92,467	0	4
52	0	1,539	0	92,467	0	4
53	0	1,539	0	92,467	0	4

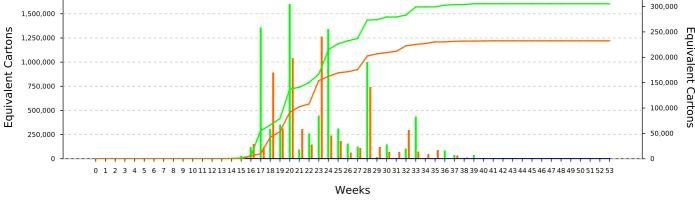


(with Historical Data)

(Values expressed in 17.00kg equivalent cartons)







2025 - Cummulative 2024 - Cummulative 2023 - Cummulative 2025 2024 2023

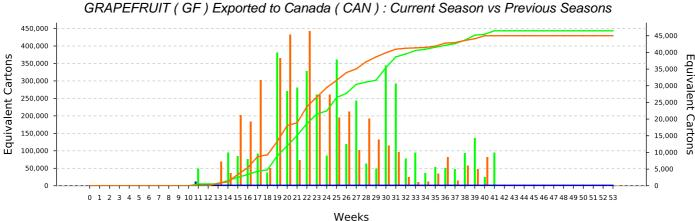
Week	2025 - Current	2025 - Cummulative	2024 - Current	2024 - Cummulative	2023 - Current	2023 - Cummulative
0	0	0	0	0	0	q
1	0	0	0	0	0	q
2	0	0	0	0	0	a
3	0	0	0	0	0	q
4	0	0	0	0	0	a
5	0	0	0	0	0	q
6	0	0	0	0	0	q
7	0	0	0	0	0	q
8	0	0	1,727	1,727	0	q
9	0	0	0	1,727	0	q
10	0	0	0	1,727	0	q
11	0	0	0	1,727	0	q
12	0	0	0	1,727	0	q
13	0	0	0	1,727	0	q
14	0	0	1,352	3,080	0	q
15	0	0	5,144	8,224	0	q
16	0	0	23,029	31,253	29,036	29,036
17	0	0	258,542	289,796	23,006	52,041
18	0	0	58,797	348,593	169,823	221,864
19	0	0	67,018	415,611	59,311	281,175
20	0	0	305,409	721,020	198,443	479,619
21	0	0	18,511	739,531	59,112	538,731
22	0	0	49,687	789,219	28,081	566,812
23	0	0	84,968	874,187	241,109	807,921
24	0	0	255,617	1,129,805	45,375	853,296
25	0	0	59,782	1,189,587	35,006	888,302
26	0	0	30,507	1,220,093	12,721	901,023
27	0	0	24,085	1,244,178	20,836	921,859
28	0	0	190,653	1,434,831	141,135	1,062,994
29	0	0	3,699	1,438,530	22,702	1,085,696
30 31	0	0	28,301	1,466,831	13,058	1,098,754
32	0	0	0	1,466,831	13,027	1,111,781
33	0	0	20,598	1,487,429	56,789	1,168,570
34		0	83,717	1,571,146	14,484	1,183,054
35	0	0	0	1,571,146	9,189	1,192,243
36	0	0	1,311 15,826	1,572,456	16,839	1,209,082
37	0	0	7,732	1,588,282	6,045	1,209,082
38	0	0	7,732	1,596,014	2,565	1,215,127 1,217,693
39	0	0	7,772	1,596,014 1,603,786	2,565	1,217,693
40	0	0	0	1,603,786	1,218	1,219,223
41	0	0	0	1,603,786	1,231	1,219,223
42	0	0	0	1,603,786	0	1,220,454
43	0	0	0	1,603,786	0	1,220,454
44	0	0	0	1,603,786	0	1,220,454
45	0	0	0	1,603,786	0	1,220,454
46	0	0	0	1,603,786	0	1,220,454
47	0	0	0	1,603,786	0	1,220,454
48	0	0	0	1,603,786	0	1,220,454
49	0	0	0	1,603,786	0	1,220,454
50	0	0	0	1,603,786	0	1,220,454
51	0	0	0	1,603,786	0	1,220,454
52	0	0	0	1,603,786	0	1,220,454
53	0	0	0	1,603,786	0	1,220,454
	ا ا	Ü	U	1,000,700	U	1,220,707



(with Historical Data)

(Values expressed in 17.00kg equivalent cartons)





— 2025 - Cummulative — 2024 - Cummulative — 2023 - Cummulative	2025	2024	2023

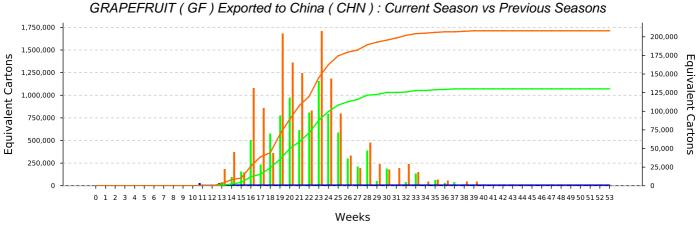
Week	2025 - Current	2025 - Cummulative	2024 - Current	2024 - Cummulative	2023 - Current	2023 - Cummulative
0	0	0	0	0	0	C
1	0	0	0	0	0	C
2	0	0	0	0	0	C
3	0	0	0	0	0	C
4	0	0	0	0	0	C
5	0	0	0	0	0	C
6	0	0	0	0	0	C
7	0	0	0	0	0	C
8	0	0	0	0	0	C
9	0	0	0	0	0	C
10	0	0	0	0	0	C
11	1,290	1,290	5,121	5,121	0	C
12	0	1,290	0	5,121	0	C
13	0	1,290	0	5,121	7,321	7,321
14	0	1,290	9,965	15,086	3,754	11,075
15	0	1,290	8,910	23,995	21,231	32,306
16	0	1,290	8,014	32,009	19,231	51,536
17	0	1,290	9,617	41,626	31,706	83,243
18	0	1,290	3,941	45,567	5,266	88,509
19	0	1,290	39,952	85,519	38,401	126,910
20	0	1,290	28,377	113,896	45,306	172,217
21	0	1,290	29,509	143,405	7,736	179,953
22	0	1,290	34,476	177,881	46,496	226,448
23	0	1,290	27,329	205,210	27,170	253,618
24	0	1,290	9,031	214,241	27,371	280,989
25	0	1,290	37,844	252,085	20,476	301,465
26	0	1,290	12,509	264,594	22,329	323,794
27	0	1,290	25,541	290,135	10,763	334,557
28	0	1,290	6,715	296,850	20,223	354,780
29	0	1,290	5,227	302,077	13,858	368,638
30	0	1,290	36,019	338,096	12,049	380,688
31	0	1,290	30,665	368,761	10,130	390,817
32	0	1,290	8,197	376,958	2,689	393,506
33	0	1,290	10,012	386,970	1,154	394,660
34	0	1,290	3,761	390,731	1,247	395,907
35	0	1,290	5,647	396,378	3,704	399,611
36	0	1,290	5,330	401,709	8,561	408,172
37	0	1,290	5,072	406,781	1,526	409,698
38	0	1,290	9,901	416,681	6,077	415,775
39	0	1,290	14,281	430,962	4,985	420,760
40	0	1,290	2,554	433,517	8,644	429,403
41	0	1,290	10,028	443,545	0	429,403
42	0	1,290	0	443,545	0	429,403
43	0	1,290	0	443,545	0	429,403
44	0	1,290	0	443,545	0	429,403
45	0	1,290	0	443,545	0	429,403
46	0	1,290	0	443,545	0	429,403
47	0	1,290	0	443,545	0	429,403
48	0	1,290	0	443,545	0	429,403
49	0	1,290	0	443,545	0	429,403
50	0	1,290	0	443,545	0	429,403
51	0	1,290	0	443,545	0	429,403
52	0	1,290	0	443,545	0	429,403
53	0	1,290	0	443,545	0	429,403
	<u> </u>	.,200	Ū		٠	.25,400



(with Historical Data)

(Values expressed in 17.00kg equivalent cartons)





	— 2025 - Cummulative — 2024 - Cummulative — 2023 - Cummulative	2025	2024	2023
•				

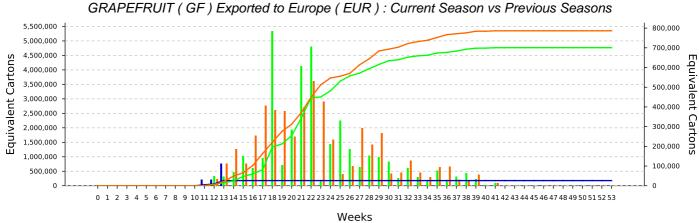
0 1 2 2	2025 - Current 0	2025 - Cummulative	2024 - Current	2024 - Cummulative	2023 - Current	2023 - Cummulative
2		0	0	o	0	
	0	0	0	0	0	
	0	0	0	0	0	
3	0	0	0	0	0	
4	0	0	0	0	0	
5	0	0	0	0	0	
6	0	0	0	0	0	
7	0	0	0	0	0	
8	0	0	0	0	0	
9	0	0	0	0	0	
10	0	0	0	0	0	
11	3,710	3,710	0	0	0	
12	0	3,710	1,257	1,257	0	
13	3,671	7,382	5,127	6,385	22,517	22,517
14	0	7,382	11,667	18,052	45,037	67,554
15	0	7,382	19,338	37,389	17,533	85,086
16	0	7,382	61,521	98,910	131,049	216,135
17	0	7,382	28,574	127,485	104,403	320,538
18	0	7,382	70,241	197,726	44,153	364,691
19	0	7,382	94,423	292,149	204,368	569,059
20	0	7,382	118,758	410,907	165,254	734,313
21	0	7,382	74,651	485,558	151,512	885,825
22	0	7,382	98,056	583,614	100,722	986,547
23	0	7,382	140,434	724,048	208,064	1,194,61
24	0	7,382	96,156	820,205	143,941	1,338,552
25	0	7,382	71,357	891,562	96,841	1,435,393
26	0	7,382	36,570	928,132	40,694	1,476,087
27	0	7,382	25,798	953,930	23,980	1,500,067
28	0	7,382	47,533	1,001,463	57,785	1,557,852
29	0	7,382	6,441	1,007,904	29,205	1,587,056
30	0	7,382	23,144	1,031,048	21,916	1,608,972
31	0	7,382	0	1,031,048	24,100	1,633,072
32	0	7,382	4,863	1,035,911	28,988	1,662,060
33	0	7,382	16,485	1,052,396	18,746	1,680,807
34	0	7,382	762	1,053,157	5,617	1,686,423
35	0	7,382	7,815	1,060,972	8,072	1,694,496
36	0	7,382	3,874	1,064,847	6,813	1,701,308
37	0	7,382	5,029	1,069,876	0	1,701,308
38	0	7,382	811	1,070,688	5,608	1,706,916
39	0	7,382	0	1,070,688	5,765	1,712,681
40	0	7,382	0	1,070,688	0	1,712,68
41	0	7,382	0	1,070,688	0	1,712,681
42	0	7,382	0	1,070,688	0	1,712,681
43	0	7,382	0	1,070,688	0	1,712,681
44	0	7,382	0	1,070,688	0	1,712,681
45	0	7,382	0	1,070,688	0	1,712,681
46	0	7,382	0	1,070,688	0	1,712,68
47	0	7,382	0	1,070,688	0	1,712,68
48	0	7,382	0	1,070,688	0	1,712,68
49	0	7,382	0	1,070,688	0	1,712,68
50	0	7,382	0	1,070,688	0	1,712,68
51	0	7,382	0	1,070,688	0	1,712,68
52	0	7,382	0	1,070,688	0	1,712,68
53	0	7,382	0	1,070,688	0	1,712,681



(with Historical Data)

(Values expressed in 17.00kg equivalent cartons)





	— 2025 - Cummulative — 2024 - Cummulative — 2023 - Cummulative	2025	2024	2023
ı				

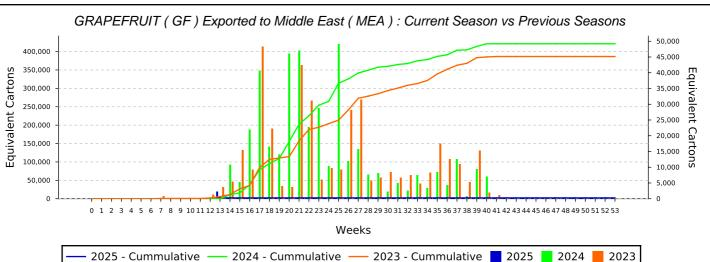
Week	2025 - Current	2025 - Cummulative	2024 - Current	2024 - Cummulative	2023 - Current	2023 - Cummulative
0	0	0	0	0	0	(
1	0	0	0	0	0	(
2	0	0	0	0	0	(
3	0	0	0	0	0	(
4	0	0	0	0	0	(
5	0	0	0	0	0	(
6	0	0	0	0	0	
7	0	0	0	0	0	
8	0	0	389	389	0	
9	0	0	0	389	0	(
10	0	0	0	389	0	
11	32,011	32,011	1,352	1,741	0	
12	31,998	64,010	49,838	51,579	33,094	33,094
13	114,147	178,156	47,978	99,557	114,033	147,12
14	0	178,156	69,542	169,098	186,383	333,51
15	0	178,156	150,449	319,547	113,498	447,009
16	0	178,156	90,735	410,282	255,425	702,433
17	0	178,156	141,632	551,913	408,499	1,110,932
18	0	178,156	786,456	1,338,369	384,439	1,495,37
19	0	178,156	105,860	1,444,229	380,316	1,875,687
20	0	178,156	285,388	1,729,617	249,214	2,124,90
21	0	178,156	607,451	2,337,068	400,670	2,525,57
22	0	178,156	705,423	3,042,491	531,450	3,057,02
23	0	178,156	22,280	3,064,771	427,720	3,484,74
24	0	178,156	211,210	3,275,981	235,419	3,720,160
25	0	178,156	331,111	3,607,092	59,877	3,780,037
26	0	178,156	185,389	3,792,481	100,885	3,880,922
27	0	178,156	94,767	3,887,248	293,490	4,174,412
28	0	178,156	153,766	4,041,014	209,447	4,383,859
29	0	178,156	146,960	4,187,974	268,467	4,652,320
30	0	178,156	124,192	4,312,166	62,502	4,714,829
31	0	178,156	38,555	4,350,721	67,934	4,782,762
32	0	178,156	88,856	4,439,577	127,602	4,910,364
33	0	178,156	44,112	4,483,689	66,206	4,976,570
34	0	178,156	21,185	4,504,874	45,486	5,022,056
35	0	178,156	77,237	4,582,111	96,172	5,118,228
36	0	178,156	20,480	4,602,590	98,743	5,216,970
37	0	178,156	46,354	4,648,944	30,758	5,247,729
38	0	178,156	65,164	4,714,108	30,119	5,277,848
39	0	178,156	33,645	4,747,754	56,839	5,334,687
40	0	178,156	3,484	4,751,237	0	5,334,687
41	0	178,156	13,919	4,765,157	13,481	5,348,168
42	0	178,156	0	4,765,157	0	5,348,168
43	0	178,156	1,186	4,766,343	1,788	5,349,956
44	0	178,156	0	4,766,343	0	5,349,956
45	0	178,156	0	4,766,343	0	5,349,956
46	0	178,156	0	4,766,343	0	5,349,950
47	0	178,156	0	4,766,343	0	5,349,956
48	0	178,156	0	4,766,343	0	5,349,956
49	0	178,156	0	4,766,343	0	5,349,95
50	0	178,156	0	4,766,343	0	5,349,950
51	0	178,156	0	4,766,343	0	5,349,950
52	0	178,156	0	4,766,343	0	5,349,950
53	0	178,156	0	4,766,343	0	5,349,956

GRAPEFRUIT Grade 1&2 Dispatches by Export Region

(with Historical Data)

(Values expressed in 17.00kg equivalent cartons)





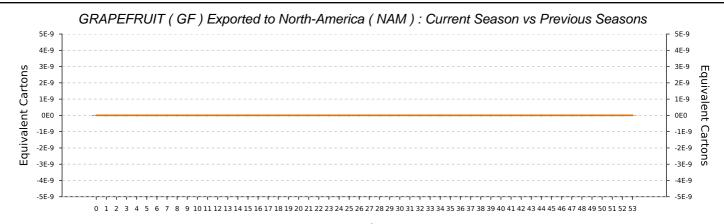
Week	2025 - Current	2025 - Cummulative	2024 - Current	2024 - Cummulative	2023 - Current	2023 - Cummulative
0	0	0	0	0	0	a
1	0	0	0	0	0	a
2	0	0	0	0	0	a
3	0	0	0	0	0	a
4	0	0	0	0	0	a
5	0	0	0	0	0	a
6	0	0	0	0	0	a
7	0	0	0	0	804	804
8	0	0	0	0	0	804
9	0	0	0	0	0	804
10	0	0	0	0	0	804
11	0	0	0	0	0	804
12	0	0	0	0	1,318	2,122
13	2,287	2,287	0	0	3,796	5,918
14	0	2,287	10,872	10,872	5,503	11,421
15	0	2,287	5,255	16,126	15,410	26,831
16	0	2,287	21,955	38,081	9,326	36,157
17	0	2,287	40,695	78,777	48,409	84,567
18	0	2,287	16,615	95,392	22,287	106,854
19	0	2,287	14,018	109,410	3,989	110,843
20	0	2,287	46,160	155,570	3,709	114,552
21	0	2,287	47,051	202,620	42,396	156,947
22	0	2,287	22,783	225,403	31,213	188,160
23	0	2,287	28,864	254,267	6,129	194,289
24	0	2,287	10,320	264,587	9,774	204,063
25	0	2,287	49,195	313,782	9,355	213,419
26	0	2,287	12,024	325,806	28,133	241,551
27	0	2,287	15,864	341,669	31,453	273,004
28	0	2,287	7,687	349,356	5,769	278,773
29	0	2,287	8,204	357,560	6,671	285,444
30	0	2,287	2,232	359,792	8,475	293,919
31	0	2,287	5,033	364,824	6,773	300,692
32	0	2,287	2,619	367,443	7,552	308,2 <i>4</i> 3
33	0	2,287	7,538	374,982	4,885	313,129
34	0	2,287	3,426	378,407	8,330	321,458
35	0	2,287	8,418	386,825	17,597	339,055
36	0	2,287	4,316	391,141	12,644	351,699
37	0	2,287	12,577	403,718	11,036	362,734
38	0	2,287	796	404,515	5,328	368,062
39	0	2,287	9,506	414,020	15,326	383,388
40	0	2,287	7,099	421,119	1,928	385,316
41	0	2,287	0	421,119	1,200	386,516
42	0	2,287	0	421,119	0	386,516
43	0	2,287	0	421,119	0	386,516
44	0	2,287	0	421,119	0	386,516
45	0	2,287	0	421,119	0	386,516
46	0	2,287	0	421,119	0	386,516
47	0	2,287	0	421,119	0	386,516
48	0	2,287	0	421,119	0	386,516
49	0	2,287	0	421,119	0	386,516
50	0	2,287	0	421,119	0	386,516
51	0	2,287	0	421,119	0	386,516
52	0	2,287	0	421,119	0	386,516
53	0	2,287	0	421,119	0	386,516

(with Historical Data)

GRAPEFRUIT Grade 1&2 Dispatches by Export Region

(Values expressed in 17.00kg equivalent cartons)





2025 - Cummulative 2024 - Cummulative 2023 - Cummulative 2025 2024

Week	2025 - Current	2025 - Cummulative	2024 - Current	2024 - Cummulative	2023 - Current	2023 - Cummulative
0	0	0	0	0	0	C
1	0	0	0	0	0	C
2	0	0	0	0	0	C
3	0	0	0	0	0	C
4	0	0	0	0	0	C
5	0	0	0	0	0	C
6	0	0	0	0	0	C
7	0	0	0	0	0	C
8	0	0	0	0	0	C
9	0	0	0	0	0	C
10	0	0	0	0	0	C
11	0	0	0	0	0	C
12	0	0	0	0	0	C
13	0	0	0	0	0	C
14	0	0	0	0	0	C
15	0	0	0	0	0	C
16	0	0	0	0	0	C
17	0	0	0	0	0	C
18	0	0	0	0	0	C
19	0	0	0	0	0	C
20	0	0	0	0	0	C
21	0	0	0	0	0	C
22	0	0	0	0	0	C
23	0	0	0	0	0	C
24	0	0	0	0	0	(
25	0	0	0	0	0	(
26	0	0	0	0		(
27	0	0	0	0		(
28	0	0	0	0	0	(
29	0	0	0	0		(
30	0	0	0	0	0	(
31	0	0	0	0	0	(
32	0	0	0	0		(
33	0	0	0	0	0	C
34	0	0	0	0	0	(
35	0	0	0	0		(
36	0	0	0	0	0	(
37	0	0	0	0		C
38	0	0	0	0		(
39	0	0	0	0		C
40	0	0	0	0		C
41	0	0	0	0		(
42	0	0	0	0		(
43	0	0	0	0		(
44	0	0	0	0		(
45	0	0	0	0		(
46	0	0	0	0		(
47	0	0	0	0		(
48	0	0	0	0		(
49	0	0	0	0		(
50	0	0	0	0		(
51	0	0	0	0		(
52	0	0	0	0		
53	0	0	0	0		

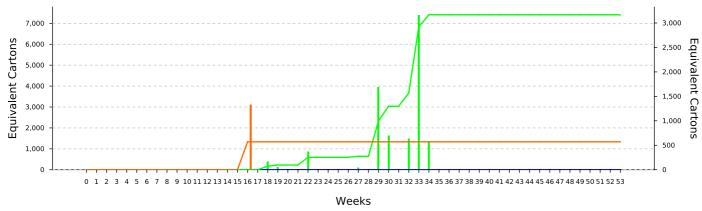


(with Historical Data)

(Values expressed in 17.00kg equivalent cartons)







2025 - Cummulative 2024 - Cummulative 2023 - Cummulative 2025 2024

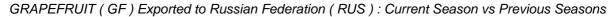
Week	2025 - Current	2025 - Cummulative	2024 - Current	2024 - Cummulative	2023 - Current	2023 - Cummulative
0	0	0	0	0	0	(
1	0	0	0	0	0	(
2	0	0	0	0	0	(
3	0	0	0	0	0	(
4	0	0	0	0	0	(
5	0	0	0	0	0	(
6	0	0	0	0	0	(
7	0	0	0	0	0	(
8	0	0	0	0	0	(
9	0	0	0	0	0	(
10	0	0	0	0	0	(
11	0	0	0	0	0	(
12	0	0	0	0	0	(
13	0	0	0	0	0	(
14	0	0	0	0	0	(
15	0	0	0	0	0	(
16	0	0	0	0	1,335	1,338
17	0	0	0	0	0	1,338
18	0	0	168	168	0	1,335
19	0	0	58	226	0	1,338
20	0	0	0	226	0	1,338
21	0	0	0	226	0	1,338
22	0	0	369	595	0	1,338
23	0	0	0	595	0	1,338
24	0	0	0	595	0	1,335
25	0	0	0	595	0	1,335
26	0	0	0	595	0	1,338
27	0	0	49	644	0	1,338
28	0	0	0	644	0	1,338
29	0	0	1,694	2,338	0	1,338
30	0	0	698	3,036	0	1,338
31	0	0	0	3,036	0	1,338
32	0	0	635	3,671	0	1,338
33	0	0	3,168	6,839	0	1,335
34	0	0	571	7,410	0	1,338
35	0	0	0	7,410	0	1,335
36	0	0	0	7,410	0	1,338
37	0	0	0	7,410	0	1,338
38	0	0	0	7,410	0	1,338
39	0	0	0	7,410	0	1,338
40	0	0	0	7,410	0	1,338
41	0	0	0	7,410	0	1,335
42	0	0	0	7,410	0	1,338
43	0	0	0	7,410	0	1,338
44	0	0	0	7,410	0	1,338
45	0	0	0	7,410	0	1,338
46	0	0	0	7,410	0	1,338
47	0	0	0	7,410	0	1,338
48	0	0	0	7,410	0	1,338
49	0	0	0	7,410	0	1,338
50	0	0	0	7,410	0	1,338
51	0	0	0	7,410	0	1,338
52	0	0	0	7,410	0	1,338
53	0	0	0	7,410	0	1,338

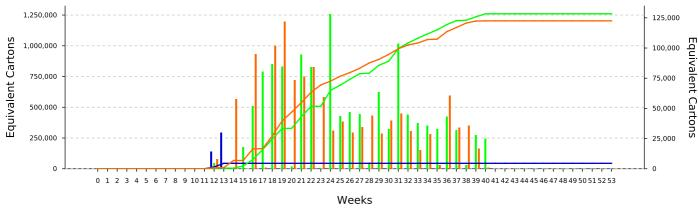


(with Historical Data)

(Values expressed in 17.00kg equivalent cartons)







— 2025 - Cum	mulative — 2024 -	Cummulative — 202	3 - Cummulative	2025	2024	2023

Week	2025 - Current	2025 - Cummulative	2024 - Current	2024 - Cummulative	2023 - Current	2023 - Cummulative
0	0	0	0	0	0	2020 Carrinalative
1	0	0	0	0	0	
2	0	0	0	0	0	
3	0	0	0	0	0	
4	0	0	0	0	0	
5	0	0	0	0	0	
6	0	0	0	0	0	
7	0	0	0	0	0	
8	0	0	0	0	0	
9	0	0	0	0	0	(
10	0	0	0	0	0	
11	0	0	0	0	0	
12	14,294	14,294	4,801	4,801	7,971	7,97
13	29,892	44,186	0	4,801	1,171	9,14
14	0	44,186	0	4,801	57,905	67,04
15	0	44,186	18,111	22,912	0	67,047
16	0	44,186	51,944	74,856	95,035	162,082
17	0	44,186	80,591	155,447	1,127	163,209
18	0	44,186	86,610	242,057	102,102	265,31
19	0	44,186	84,787	326,844	122,112	387,423
20	0	44,186	1,844	328,688	73,510	460,933
21	0	44,186	94,648	423,336	76,513	537,44
22	0	44,186	84,129	507,466	84,235	621,680
23	0	44,186	470	507,935	59,227	680,900
24	0	44,186	128,364	636,299	31,635	712,542
25	0	44,186	43,496	679,795	39,296	751,83
26	0	44,186	47,202	726,996	30,157	781,994
27	0	44,186	45,472	772,469	34,454	816,448
28	0	44,186	5,333	777,802	44,227	860,673
29	0	44,186	63,390	841,191	29,017	889,693
30	0	44,186	32,727	873,918	40,058	929,75
31	0	44,186	103,632	977,550	45,728	975,479
32	0	44,186	45,115	1,022,666	31,286	1,006,76
33	0	44,186	37,895	1,060,561	15,421	1,022,186
34	0	44,186	35,652	1,096,213	28,696	1,050,882
35	0	44,186	32,938	1,129,151	3,113	1,053,998
36	0	44,186	43,345	1,172,496	60,564	1,114,558
37	0	44,186	31,926	1,204,422	34,278	1,148,83
38	0	44,186	3,097	1,207,519	35,796	1,184,632
39	0	44,186	27,830	1,235,349	16,945	1,201,57
40	0	44,186	24,982	1,260,330	1,084	1,202,662
41	0	44,186	0	1,260,330	0	1,202,662
42	0	44,186	0	1,260,330	0	1,202,662
43	0	44,186	0	1,260,330	0	1,202,66
44	0	44,186	0	1,260,330	0	1,202,662
45	0	44,186	0	1,260,330	0	1,202,66
46	0	44,186	0	1,260,330	0	1,202,662
47	0	44,186	0	1,260,330	0	1,202,662
48	0	44,186	0	1,260,330	0	1,202,662
49	0	44,186	0	1,260,330	0	1,202,66
50	0	44,186	0	1,260,330	0	1,202,66
51	0	44,186	0	1,260,330	0	1,202,66
52	0	44,186	0	1,260,330	0	1,202,66
53	0	44,186	0	1,260,330	0	1,202,662

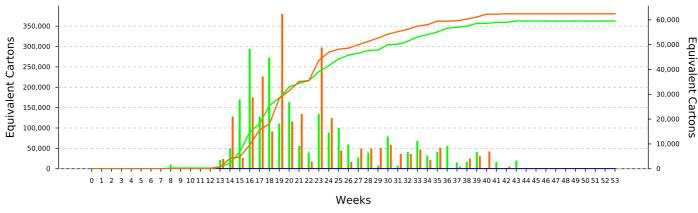


(with Historical Data)

(Values expressed in 17.00kg equivalent cartons)







— 2025 - Cummulative — 2024 - Cummulative — 2023 - Cummulative	2025	2024	2023

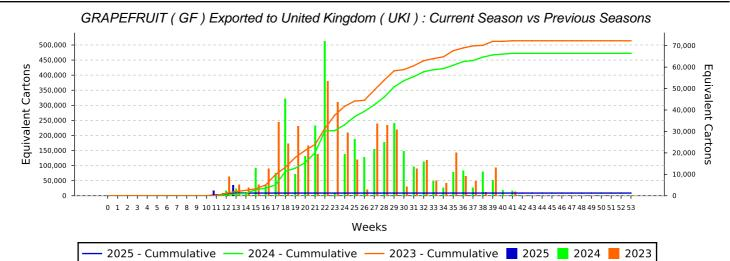
Week	2025 - Current	2025 - Cummulative	2024 - Current	2024 - Cummulative	2023 - Current	2023 - Cummulative
0	0	0	0	0	0	0
1	0	0	0	0	0	C
2	0	0	0	0	0	
3	0	0	0	0	0	
4	0	0	0	0	0	
5	0	0	0	0	0	
6	0	0	0	0	0	
7	0	0	0	0	0	
8	0	0	1,695	1,695	0	(
9	0	0	0	1,695	0	(
10	0	0	0	1,695	0	(
11	0	0	0	1,695	0	(
12	0	0	0	1,695	0	(
13	0	0	3,583	5,278	3,939	3,939
14	0	0	8,113	13,392	20,991	24,929
15	0	0	27,816	41,208	4,296	29,225
16	0	0	48,272	89,480	28,706	57,931
17	0	0	20,971	110,451	37,143	95,074
18	0	0	44,864	155,316	15,013	110,087
19	0	0	18,324	173,639	62,442	172,529
20	0	0	26,957	200,596	19,132	191,661
21	0	0	9,213	209,809	22,090	213,751
22	0	0	6,450	216,259	2,825	216,576
23	0	0	22,073	238,332	48,885	265,462
24	0	0	14,530	252,862	20,502	285,963
25	0	0	16,418	269,280	7,426	293,389
26	0	0	9,702	278,983	2,641	296,031
27	0	0	4,515	283,497	8,194	304,225
28	0	0	6,645	290,142	8,173	312,398
29	0	0	1,285	291,427	8,363	320,761
30	0	0	12,994	304,421	9,584	330,346
31	0	0	1,352	305,773	6,038	336,384
32	0	0	6,657	312,430	5,912	342,296
33	0	0	11,270	323,700	7,771	350,067
34	0	0	5,326	329,026	3,482	353,549
35	0	0	6,667	335,693	8,634	362,183
36	0	0	9,091	344,784	0	362,183
37	0	0	2,475	347,259	955	363,138
38	0	0	2,704	349,964	4,065	367,203
39	0	0	6,716	356,680	5,159	372,362
40	0	0	0	356,680	6,979	379,341
41	0	0	2,622	359,302	0	379,341
42	0	0	0	359,302	978	380,319
43	0	0	3,243	362,545	0	380,319
44	0	0	0	362,545	0	380,319
45	0	0	0	362,545	0	380,319
46	0	0	0	362,545	0	380,319
47	0	0	0	362,545	0	380,319
48	0	0	0	362,545	0	380,319
49	0	0	0	362,545	0	380,319
50	0	0	0	362,545	0	380,319
51	0	0	0	362,545	0	380,319
52	0	0	0	362,545	0	380,319
53	0	0	0	362,545	0	380,319
		U	U	302,040	U	300,378



(with Historical Data)

(Values expressed in 17.00kg equivalent cartons)





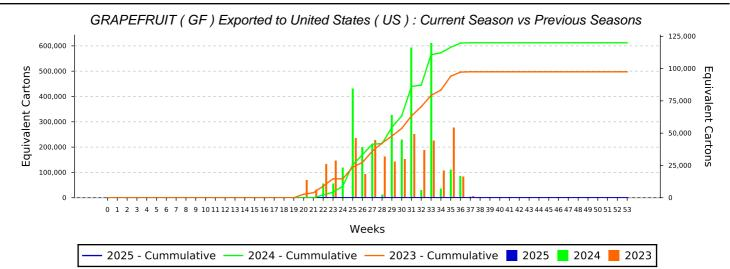
Week	2025 - Current	2025 - Cummulative	2024 - Current	2024 - Cummulative	2023 - Current	2023 - Cummulative
0	0	0	0	0	0	(
1	0	0	0	0	0	
2	0	0	0	0	0	(
3	0	0	0	0	0	(
4	0	0	0	0	0	(
5	0	0	0	0	0	(
6	0	0	0	0	0	
7	0	0	0	0	0	
8	0	0	0	0	0	
9	0	0	0	0	0	(
10	0	0	0	0	0	
11	2,539	2,539	0	0	0	
12	1,269	3,808	2,539	2,539	8,876	8,876
13	5,078	8,886	3,491	6,030	5,228	14,103
14	0,070	8,886	1,269	7,299	3,823	17,926
15	0	8,886	13,044	20,343	5,166	23,092
16	0	8,886	4,951	25,294	12,680	35,772
17	0	8,886	10,512	35,806	34,437	70,209
18	0	8,886	45,276	81,081	24,465	94,674
19	0	8,886	10,263	91,344	32,430	127,104
20	0	8,886	18,498	109,843	23,336	150,439
21	0	8,886	32,868	142,711	19,537	169,976
22	0	8,886	72,295	215,006	53,543	223,519
23	0	8,886	1,000	216,005	43,737	267,256
24	0	8,886	19,542	235,547	29,597	296,852
25	0	8,886	26,389	261,936	17,006	313,859
26	0	8,886	18,039	279,975	2,843	316,702
27	0	8,886	21,742	301,717	33,612	350,314
28	0	8,886	25,103	326,821	32,895	383,209
29	0	8,886	33,954	360,775	30,934	414,143
30	0	8,886	20,839	381,614	4,303	418,445
31	0	8,886	13,628	395,241	12,660	431,100
32	0	8,886	15,891	411,132	16,765	447,87
33	0	8,886	6,880	418,012	7,081	454,952
34	0	8,886	3,808	421,820	5,902	460,854
35	0	8,886	11,155	432,974	20,083	480,936
36	0	8,886	11,833	444,808	9,255	490,19
37	0	8,886	3,808	448,616	6,912	497,103
38	0	8,886	11,209	459,824	1,788	498,891
39	0	8,886	7,311	467,136	13,238	512,129
40	0	8,886	2,655	469,790	0	512,129
41	0	8,886	2,524	472,314	1,882	514,01:
42	0	8,886	0	472,314	0	514,01
43	0	8,886	0	472,314	0	514,01
44	0	8,886	0	472,314	0	514,01
45	0	8,886	0	472,314	0	514,01
46	0	8,886	0	472,314	0	514,01
47	0	8,886	0	472,314	0	514,01
48	0	8,886	0	472,314	0	514,01
49	0	8,886	0	472,314	0	514,01
50	0	8,886	0	472,314	0	514,01
51	0	8,886	0	472,314	0	514,01
52	0	8,886	0	472,314	0	514,01
53	0	8,886	0	472,314	0	514,01
		0,000	U	412,314	U	314,011

GRAPEFRUIT Grade 1&2 Dispatches by Export Region

(with Historical Data)

(Values expressed in 17.00kg equivalent cartons)





Week	2025 - Current	2025 - Cummulative	2024 - Current	2024 - Cummulative	2023 - Current	2023 - Cummulative
Week 0	2025 - Current 0	2025 - Cummulative	2024 - Current 0	2024 - Cummulative 0	2023 - Current 0	2023 - Cummulative
1	0	0	0	0	0	
2	0	0	0	0	0	
3	0	0	0	0	0	
4	0	0	0	0	0	
5	0	0	0	0	0	
6	0	0	0	0	0	
7	0	0	0	0	0	
8	0	0	0	0	0	
9	0	0	0	0	0	
10	0	0	0	0	0	<u> </u>
11	0	0	0	0	0	
12	0	0	0	0	0	
13	0	0	0	0	0	
14	0	0	0	0	0	
15	0	0	0	0	0	<u> </u>
16	0	0	0	0	0	
17	0	0	0	0	0	
18	0	0	0	0	0	
19	0	0	0	0	0	
20	0	0	0	0	13,641	13,64
21	0	0	0	0	6,326	19,96
22	0	0	10,927	10,927	25,942	45,90
23	0	0	11,153	22,080	28,726	74,63
24	0	0	23,526	45,606	0	74,63
25	0	0	84,690	130,296	46,316	120,952
26	0	0	39,383	169,679	18,355	139,30
27	0	0	41,725	211,404	44,526	183,83
28	0	0	2,479	213,883	31,992	215,825
29	0	0	64,019	277,902	27,923	243,74
30	0	0	45,122	323,025	29,961	273,70
31	0	0	116,321	439,346	49,308	323,01
32	0	0	5,908	445,253	37,005	360,02
33	0	0	119,962	565,215	44,319	404,34
34	0	0	7,205	572,421	20,954	425,29
35	0	0	21,953	594,374	54,455	479,74
36	0	0	16,701	611,075	16,579	496,32
37	0	0	1,089	612,164	1,212	497,540
38	0	0	0	612,164	0	497,54
39	0	0	0	612,164	0	497,540
40	0	0	0	612,164	0	497,540
41	0	0	0	612,164	0	497,540
42	0	0	0	612,164	0	497,540
43	0	0	0	612,164	0	497,540
44	0	0	0	612,164	0	497,540
45	0	0	0	612,164	0	497,540
46	0	0	0	612,164	0	497,540
47	0	0	0	612,164	0	497,540
48	0	0	0	612,164	0	497,54
49	0	0	0	612,164	0	497,54
50	0	0	0	612,164	0	497,54
51	0	0	0	612,164	0	497,54
52	0	0	0	612,164	0	497,540
53	0	0	0	612,164	0	497,540



(with Historical Data)

(Values expressed in 17.00kg equivalent cartons)



Glossary of Key Terms

Actual Cartons (ActCtn)

• Number of cartons that are on a pallet as provided by data source. (The number cartons can differ depending on the pack type code e.g. J60B has 2 cartons, and A15C has 80 cartons)

Country of Origin

Reports are based on South African exports only. The country of origin code in the data source is ZA.

Equivalent Cartons (EqvCtns)

- The net mass provided by the data source, divided by the standard mass as per commodity.
- Nett mass is validated to be within certain tolerance based on pack type codes. e.g. Grapes standard mass is
 4.5 kg where the Oranges are 15kg and Grapefruit is at 17kg

Pallet Quantity (Plt_Qty)

The Pallet Quantity provided by data source. No distinction is made between pallet types

Port Of Loading (POL)

Port of Loading

Shipped Date

- Shipped date is the sail date from the Port of Loading for the vessel.
- Pomefruit & Stonefruit Shipped Date / Export Week is the date of the last South African port of loading
- (Initially the shipped date is received from the data source.
 The vessel sail date is updated according to Marine traffic and Transnet to use the actual shipped dates)

Shipped_week

- The week of the year, starting on a Monday, derived from the shipped date.
- Pome and Stone fruit use Shipped_week_za in this field.

Shipped_week_pol

• The week of the year, starting on a Monday, derived from the shipped date when the vessel left the port.

Shipped week za

• The week of the year, starting on a Monday, derived from the shipped date when the vessel left the last South African POL. (NOT the port the container was loaded in)

Indemnity

Note: The airfreight volumes are supplied by PPECB.



(with Historical Data)

(Values expressed in 17.00kg equivalent cartons)



Glossary of Key Terms

Year To Date (YTD)

Year To Date (YTD) Data for the current season. The season dates are managed on commodity level.

Page: 16

Note: The airfreight volumes are supplied by PPECB.