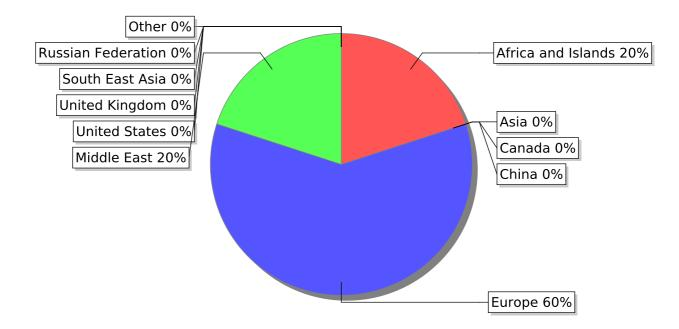
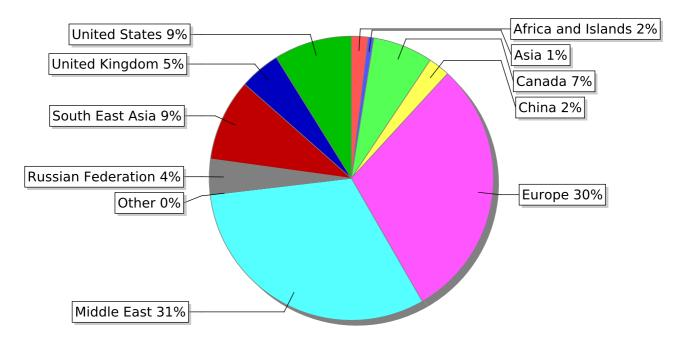


NAVELS (NV): Current Season vs Previous Season





Previous Season (2024) (YTD)

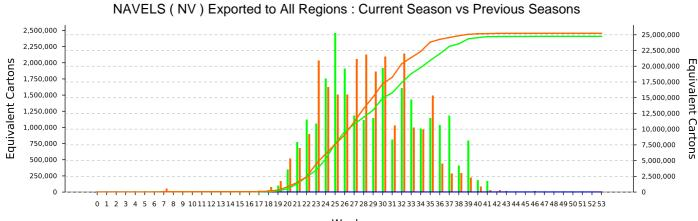


Indemnity:



(Values expressed in 15.00kg equivalent cartons)





Weeks

_	– 2025 - c	ummulative –	— 2024 - cumn	nulative — 20	ative 📕 2025 📕 2024 📕 20		
	Week	2025 - Current	2025 - Cummulative	2024 - Current	2024 - Cummulative	2023 - Current	2023 - Cummulative
	0	0	0	0	0	0	C
	1	0	0	0	0	0	C
	-						

0	0	0	0	0		
1	0	0	0	0	0	d
2	0	0	0	0	0	q
3	0	0	0	0	0	q
4	0	0	0	0	0	C
5	0	0	2,413	2,413	0	C
6	0	0	774	3,187	0	C
7	0	0	0	3,187	52,870	52,870
8	0	0	0	3,187	0	52,870
9	0	0	0	3,187	0	52,870
10	0	0	0	3,187	0	52,870
11	0	0	0	3,187	0	52,870
12	0	0	0	3,187	0	52,870
13	1,664	1,664	832	4,019	5,283	58,153
14	1,664	3,328	5,120	9,139	0	58,153
15	0	3,328	1,595	10,733	969	59,122
16	0	3,328	11,612	22,345	1,400	60,522
17	0	3,328	23,781	46,126	13,852	74,374
18	0	3,328	29,068	75,194		150,647
19	0		97,147	172,341	168,084	318,731
20	0		348,217	520,558	518,012	836,743
21	0	3,328	772,037	1,292,595	678,477	1,515,220
22	0		1,118,128	2,410,723		2,412,913
23	0		1,055,128	3,465,851	2,029,536	4,442,449
24	0		1,755,909	5,221,760	1,623,474	6,065,923
25	0	3,328	2,455,583	7,677,343	1,503,346	7,569,269
26	0	,	1,910,417	9,587,760	1,509,108	9,078,377
27	0		1, 184, 125	10,771,886		11,133,653
28	0	,	1,114,537	11,886,423	2,126,829	13,260,482
29	0	3,328	1,145,545	13,031,968	1,859,001	15,119,483
30	0	,	1,920,157	14,952,125	, ,	17,211,485
31	0		813,087	15,765,212	1,024,914	18,236,399
32	0	,	1,608,877	17,374,089		20,380,815
33	0	3,328	1,432,647	18,806,736	994,092	21,374,908
34	0	3,328	981,140	19,787,875	964,366	22,339,273
35	0		1,141,860	20,929,735		23,829,660
36	0		1,035,984	21,965,719		24,269,668
37	0	3,328	1,183,352	23,149,071	286,637	24,556,304
38	0		407,089	23,556,160	294,785	24,851,089
39	0		796,785	24,352,945		25,072,149
40	0		187,771	24,540,716		25,155,528
41	0	3,328	169,264	24,709,980	30,743	25,186,271
42	0		3,183	24,713,163	28,493	25,214,764
43	0		15,833	24,728,996		25,224,141
44	0		1,457	24,730,453	2,758	25,226,899
45	0	3,328	0	24,730,453	2,758	25,229,254
46	0	,	11,840	24,742,292	2,300	, ,
47	0	3,328	6,157	24,748,449		, ,
48	0	,	0,157	24,748,449		25,229,234
49	0	3,328	0	24,748,449	2,938	25,232,192
50	0	3,328	250	24,748,449	0	
51	0	3,328	797	24,748,699		
52	0	,	/9/	24,749,496		
53	0		0	24,749,496		
	0	3,328	0	24,749,496	0	25,232,192

Indemnity:



50,000

0

(Values expressed in 15.00kg equivalent cartons)



Equivalent Cartons

5,000

0

NAVELS (NV) Exported to Africa and Islands (AFI): Current Season vs Previous Seasons 45,000 450,000 40,000 400,000 Equivalent Cartons 35.000 350,000 30,000 300,000 25,000 250,000 20,000 200,000 15,000 150,000 10,000 100.000

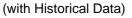
0 1 2 3 4 5 6 7 8 9 1011 12 13 14 15 16 17 18 19 20 21 22 23 24 25 26 27 28 29 30 31 32 33 34 35 36 37 38 39 40 41 42 43 44 45 46 47 48 49 50 51 52 53

Weeks

Week	2025 - Current	2025 - Cummulative	2024 - Current	2024 - Cummulative	2023 - Current	2023 - Cummulative
0	0	0	0	0	0	
1	0	0	0	0	0	
2	0	0	0	0	0	
3	0	0	0	0	0	
4	0	0	0	0	0	
5	0	0	0	0	0	
6	0	0	0	0	0	
7	0	0	0	0	0	
8	0	0	0	0	0	
9	0	0	0	0	0	
10	0	0	0	0	0	
11	0	0	0	0	0	
12	0	0	0	0	0	
13	0	0		-	0	
	-		832	832	-	
14	1,664	1,664	0	832	0	
15	0	1,664	0	832	0	
16	0	1,664	0	832	0	
17	0	1,664	291	1,123	0	
18	0	1,664	1,862	2,985	0	
19	0	1,664	250	3,234	862	٤
20	0	1,664	21,775	25,009	7,571	8,4
21	0	1,664	17,289	42,298	2,326	10,7
22	0	1,664	32,235	74,533	4,467	15,2
23	0	1,664	11,894	86,428	16,954	32,1
24	0	1,664	39,268	125,696	7,074	39,2
25	0	1,664	45,135	170,831	4,938	44,1
26	0	1,664	33,038	203,869	25,524	69,7
27	0	1,664	18,644	222,513	8,923	78,6
28	0	1,664	6,905	222,313	4,724	83,3
29	0					98,7
30	0	1,664	23,389	252,807	15,358	,
30		1,664	17,475	270,282	9,525	108,2
	0	1,664	20,970	291,252	9,420	117,6
32	0	1,664	10,607	301,859	23,186	140,8
33	0	1,664	12,826	314,684	11,592	152,4
34	0	1,664	19,020	333,704	13,552	165,9
35	0	1,664	15,085	348,789	24,361	190,3
36	0	1,664	21,916	370,705	2,079	192,4
37	0	1,664	11,101	381,807	1,239	193,0
38	0	1,664	13,310	395,117	3,785	197,4
39	0	1,664	40,085	435,202	6,762	204,2
40	0	1,664	4,390	439,593	6,757	210,9
41	0	1,664	5,020	444,613	180	211,
42	0	1,664	3,100	447,713	10,294	221,4
43	0	1,664	1,928	449,640	9,376	230,8
44	0	1,664	0	449,640	2,758	233,
45	0	1,664	0	449,640	2,755	235,
46	0	1,664	11,840	449,040 461,480	2,335	235,5
40	0				0	
47		1,664	6,157	467,637	-	235,9
	0	1,664	0	467,637	2,938	238,
49	0	1,664	0	467,637	0	238,
50	0	1,664	250	467,886	0	238,8
51	0	1,664	797	468,684	0	238,8
52	0	1,664	0	468,684	0	238,8
53	0	1,664	0	468,684	0	238,8

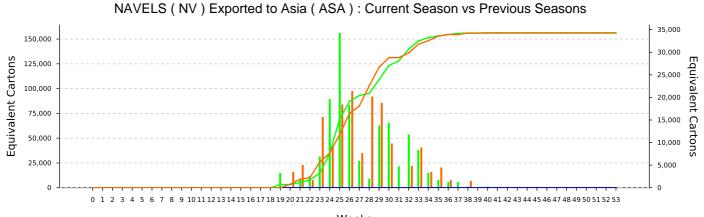
Indemnity:





(Values expressed in 15.00kg equivalent cartons)





Weeks

Week	2025 - Current	2025 - Cummulative	2024 - Current	2024 - Cummulative	2023 - Current	2023 - Cummulative
0	0	0	0	0	0	(
1	0	0	0	0	0	(
2	0	0	0	0	0	(
3	0	0	0	0	0	(
4	0	0	0	0	0	(
5	0	0	0	0	0	(
6	0	0	0	0	0	(
7	0	0	0	0	0	(
8	0	0	0	0	0	(
9	0	0	0	0	0	(
10	0	0	0	0	0	(
11	0	0	0	0	0	
12	0	0	0	0	0	(
13	0	0	0	0	0	(
14	0	0	0	0	0	(
15	0	0	0	0	0	(
16	0	0	0	0	0	(
17	0	0	0	0	0	(
18	0	0	0	0	0	
19	0	0	3,245	3,245	0	(
20	0	0	0	3,245	3,499	3,499
21	0	0	2,080	5,325	5,007	8,500
22	0	0	2,628	7,953	1,685	10,19
23	0	0	6,938	14,891	15,652	25,844
24	0	0	19,677	34,567	9,091	34,935
25	0	0	34,306	68,874	18,400	53,334
26	0	0	18,272	87,146	21,414	74,749
27	0	0	5,907	93,053	7,684	82,433
28	0	0	2,080	95,133	20,221	102,654
29	0	0	13,781	108,913	18,811	121,46
30	0	0	14,334	123,247	9,776	131,24
31	0	0	4,742	127,990	0	131,24
32	0	0	11,758	139,748	4,770	136,01
33	0	0	8,325	148,073	8,882	144,893
34	0	0	3,288	151,361	3,445	148,338
35	0	0	1,734	153,096	4,530	152,868
36	0	0	1,318	154,414	1,698	154,560
37	0	0	1,318	155,732	0	154,56
38	0	0	254	155,986	1,440	156,000
39	0	0	0	155,986	0	156,000
40	0	0	332	156,318	0	156,000
41	0	0	0	156,318	0	156,000
42	0	0	0	156,318	0	156,000
43	0	0	0	156,318	0	156,00
44	0	0	0	156,318	0	156,000
45	0	0	0	156,318	0	156,00
46	0	0	0	156,318	0	156,00
47	0	0	0	156,318	0	156,00
48	0	0	0	156,318	0	156,00
49	0	0	0	156,318	0	156,00
50	0	0	0	156,318	0	156,00
51	0	0	0	156,318	0	156,00
52	0	0	0	156,318	0	156,00
53	0	0	0	156,318	0	156,000

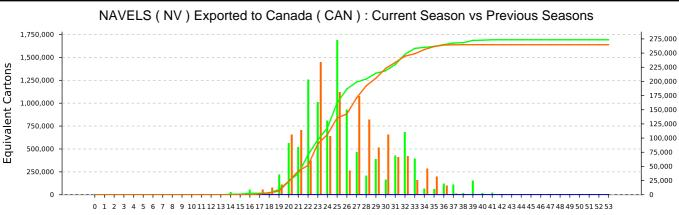
Indemnity:



(Values expressed in 15.00kg equivalent cartons)



Equivalent Cartons



Weeks

2025	- Cummulative -	— 2024 - Cummulative ·	— 2023 - Cummulative	2025	2024	2023	
------	-----------------	------------------------	----------------------	------	------	------	--

Week	2025 - Current	2025 - Cummulative	2024 - Current	2024 - Cummulative	2023 - Current	2023 - Cummulative
0	0	0	0	0	0	(
1	0	0	0	0	0	
2	0	0	0	0	0	
3	0	0	0	0	0	
4	0	0	0	0	0	
5	0	0	0	0	0	
6	0	0		0		
7			0	-	0	
8	0	0	0	0	-	
9	0	0	0	0	0	
9 10	0	0	0	0	0	
	0	0	0	0	0	
11	0	0	0	0	0	
12	0	0	0	0	0	
13	0	0	0	0	0	
14	0	0	5,120	5,120	0	
15	0	0	1,595	6,714	0	
16	0	0	9,199	15,913	0	
17	0	0	250	16,163	8,835	8,83
18	0	0	4,659	20,822	12,351	21,18
19	0	0	35,486	56,308	18,500	39,68
20	0	0	91,595	147,903	106,654	146,340
21	0	0	84,438	232,341	114,003	260,343
22	0	0	203,420	435,762	60,057	320,399
23	0	0	163,715	599,477	234,390	554,790
24	0	0	131,221	730,698	103,344	658,13
25	0	0	273,464	1,004,162	180,940	839,07
26	0	0	150,306	1,154,468	43,005	882,079
27	0	0	75,839	1,230,307	174,651	1,056,730
28	0	0	33,866	1,264,173	132,779	1,189,50
29	0	0	63,036	1,327,209	83,720	1,109,50
30	0	0	26,529	1,327,209	105,928	1,273,223
31	0	0	,		,	
32			69,365	1,423,104	66,314	1,445,470
33	0	0	111,115	1,534,219	68,603	1,514,07
	0	0	63,937	1,598,156	25,757	1,539,830
34	0	0	11,413	1,609,569	46,182	1,586,012
35	0	0	10,234	1,619,802	32,373	1,618,38
36	0	0	19,824	1,639,626	16,674	1,635,060
37	0	0	17,694	1,657,320	2,641	1,637,700
38	0	0	3,161	1,660,481	1,036	1,638,730
39	0	0	25,067	1,685,547	163	1,638,899
40	0	0	2,755	1,688,303	83	1,638,982
41	0	0	4,258	1,692,561	0	1,638,982
42	0	0	0	1,692,561	0	1,638,98
43	0	0	0	1,692,561	0	1,638,98
44	0	0	0	1,692,561	0	1,638,98
45	0	0	0	1,692,561	0	1,638,98
46	0	0	0	1,692,561	0	1,638,98
47	0	0	0	1,692,561	0	1,638,98
48	0	0	0	1,692,561	0	1,638,98
49	0	0	0	1,692,561	0	1,638,98
50	0	0	0	1,692,561	0	1,638,98
51	0	0	0	1,692,561	0	1,638,98
52	0	0	0	1,692,561	0	1,638,98
53	0	0	0	1,692,561	0	1,638,98
	0	0	υ	1,092,561	0	1,038,98

Indemnity:

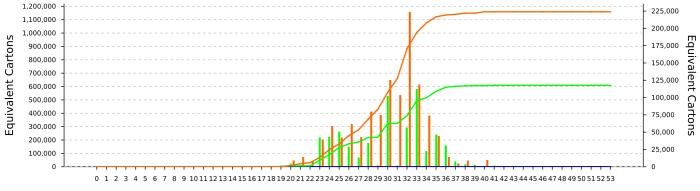




(Values expressed in 15.00kg equivalent cartons)



NAVELS (NV) Exported to China (CHN) : Current Season vs Previous Seasons



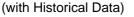
Weeks

|--|

Week	2025 - Current	2025 - Cummulative	2024 - Current	2024 - Cummulative	2023 - Current	2023 - Cummulative
0	0	0	0	0	0	C
1	0	0	0	0	0	C
2	0	0	0	0	0	C
3	0	0	0	0	0	C
4	0	0	0	0	0	C
5	0	0	0	0	0	C
6	0	0	0	0	0	0
7	0	0	0	0	0	C
8	0	0	0	0	0	C
9	0	0	0	0	0	C
10	0	0	0	0	0	0
11	0	0	0	0		C
12	0	0	0	0	0	0
13	0	0	0	0		0
14	0	0	0	0	0	0
15	0	0	0	0	0	0
16	0	0	0	0		
17	0	0	0	0	0	C
18	0	0	0	0	0	
19	0	0	1,664	1,664	0	
20	0	0	4,796	6,460	8,919	8,919
21	0	0	0	6,460	13,771	22,691
22	0	0	416	6,876	7,416	30,107
23	0	0	42,307	49,183	39,655	69,762
24	0	0	43,147	92,330	58,538	128,301
25	0	0	50,880	143,210	42,405	170,706
26	0	0	28,312	171,523	62,022	232,728
27	0	0	13,031	184,554	43,012	275,739
28	0	0	34,259	218,812	80,113	355,852
29	0	0	2,101	220,913	74,465	430,317
30	0	0	102,226	323,139	125,110	555,427
31	0	0	1,705	324,845	103,860	659,287
32	0	0	56,603	324,645	223,976	883,263
33	0	0	112,341	493,788	119,162	1,002,426
34	0	0	22,884	516,672	74,027	1,002,420
35	0	0	46,589	563,261	44,747	1,078,493
36	0	0	30,999	594,260	14,012	1,121,200
30						
38	0	0	7,453 3,058	601,713 604,771	4,652 9,061	1,139,863 1,148,925
39	0	0	2,390		9,061	1,148,925
40	0	0	2,390	607,161 607,161	10,029	1,148,925
40	0	0	1,664		10,029	1,158,954
41	0	0		608,825	0 174	
42		0	0	608,825		1,159,128
43	0			608,825	0	1,159,128
44 45	0	0	0	608,825	0	1,159,128
45	0	0	0	608,825	0	1,159,128
40	0	0	0	608,825	0	1,159,128
47	0	0	0	608,825	0	1,159,128
	0	0	0	608,825	0	1,159,128
49	0	0	0	608,825	0	1,159,128
50	0	0	0	608,825	0	1,159,128
51	0	0	0	608,825	0	1,159,128
52	0	0	0	608,825	0	1,159,128
53	0	0	0	608,825	0	1,159,128

Indemnity:

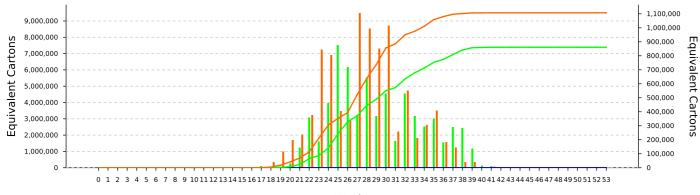




(Values expressed in 15.00kg equivalent cartons)



NAVELS (NV) Exported to Europe (EUR) : Current Season vs Previous Seasons



Weeks

Week	2025 - Current	2025 - Cummulative	2024 - Current	2024 - Cummulative	2023 - Current	2023 - Cummulative
0	0	0	0	0	0	(
1	0	0	0	0	0	
2	0	0	0	0	0	
3	0	0	0	0	0	
4	0	0	0	0	0	
5	0	0	2,413	2,413	0	
6	0	0	774	3,187	0	
7	0	0	0	3,187	0	
8	0	0	0	3,187	0	
9	0	0	0	3,187	0	
10	0	0	0	3,187	0	
11	0	0	0	3,187	0	
12	0	0	0	3,187	0	
13	0	0	0	3,187	0	(
14	0	0	0	3,187	0	
15	0	0	0	3,187	0	(
16	0	0	0	3,187	0	
10	0	0	14,005	17,192	1,676	1,676
18	0	0	1,664	18,856	39,806	41,482
10	0	0	5,408	24,264	114,850	156,332
20	0	0	31,363	55,627	198,913	355,245
21	0	0	143,993	199,621	237,340	592,585
22	0	0	358,702	558,323	377,526	970,110
23	0	0	188,953	747,276	844,778	1,814,889
23	0	0	461,882	1,209,158	844,778	2,621,076
24	0	0	878,384	2,087,542	407,039	3,028,114
25	0	0				
20			718,535	2,806,076	343,565	3,371,679
27	0	0	375,927	3,182,003	1,107,403	4,479,082
28	0	0	644,836	3,826,839	995,945	5,475,026
30	0	0	369,579	4,196,418	850,790	6,325,816
30	0	0	529,186	4,725,604	1,016,512	7,342,328
37	0	0	191,944	4,917,547	258,258	7,600,586
33			529,991	5,447,539	552,026	8,152,612
33	0	0	369,125	5,816,664	213,491	8,366,103
34	0	0	294,554	6,111,219	304,809	8,670,913
	0	0	352,952	6,464,171	410,803	9,081,716
36 37	0	0	180,394	6,644,565	185,066	9,266,782
	0	0	291,760	6,936,325	144,685	9,411,467
38 39	0	0	283,754	7,220,079	41,031	9,452,498
39 40	0	0	137,614	7,357,693	41,993	9,494,491
	0	0	16,130	7,373,823	0	9,494,49
41 42	0	0	13,930	7,387,753	7,283	9,501,774
	0	0	83	7,387,836	0	9,501,774
43	0	0	0	7,387,836	0	9,501,774
44	0	0	1,457	7,389,292	0	9,501,774
45	0	0	0	7,389,292	0	9,501,774
46	0	0	0	7,389,292	0	9,501,774
47	0	0	0	7,389,292	0	9,501,774
48	0	0	0	7,389,292	0	9,501,774
49	0	0	0	7,389,292	0	9,501,774
50	0	0	0	7,389,292	0	9,501,77
51	0	0	0	7,389,292	0	9,501,774
52	0	0	0	7,389,292	0	9,501,774
53	0	0	0	7,389,292	0	9,501,774

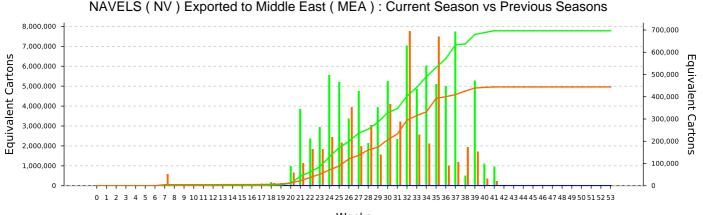
Indemnity:



Citrus Growers' Association Grower levies working for you!

(with Historical Data)

(Values expressed in 15.00kg equivalent cartons)



Weeks

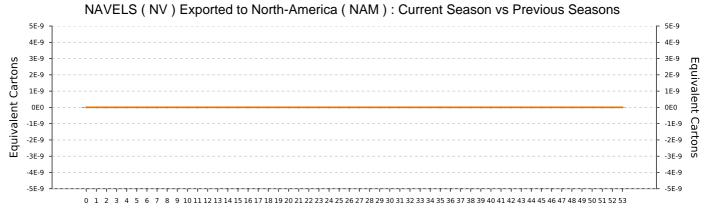
🛛 🗕 — 2025 - Cummulative — 2024 - Cummulative — 2023 - Cummulative 📘 2025 📒 202	4 📕 2023	
---	----------	--

Week	2025 - Current	2025 - Cummulative	2024 - Current	2024 - Cummulative	2023 - Current	2023 - Cummulative
0	0	0	0	0	0	
1	0	0	0	0	0	
2	0	0	0	0	0	
3	0	0	0	0	0	
4	0	0		0	0	
5	0	0	0	0	0	
6	0	0	0	0	0	
7	0	0	0	0	52,870	52,87
8	0	0	0	0	0	52,87
9	0	0	0	0	0	52,87
10	0	0	0	0	0	52,87
11	0	0	0	0	0	52,87
12	0	0	0	0	0	52,87
12	1,664	1,664	0	0	5,283	58,15
14	0	1,664	0	0	0	58,15
15	0		0	0		,
15	0	1,664	2,413	2,413	969 0	59,12 59.12
17	0	1,664	2,413	2,413	3,342	59,12 62,46
17	0	1,664	9,235	28,598	3,342	
18	0	1,664	13,312	28,598	11,614	74,33
20				,		,
20	0	1,664	89,646	131,556	60,573	146,52
21		1,664	344,304	475,859	102,136	248,65
22	0	1,664	212,918	688,778	164,945	413,60
23	0	1,664	264,339	953,116	164,232	577,83
24	0	1,664	497,122	1,450,238	218,171	796,00
25	0	1,664	465,728	1,915,966	194,748	990,75
20		1,664	302,761	2,218,727	354,730	1,345,48
27	0	1,664	424,913	2,643,640	179,098	1,524,58
28	0	1,664	192,520	2,836,161	272,986	1,797,56
30	0	1,664	354,258	3,190,419	140,166	1,937,73
30	0	1,664	471,333	3,661,752	368,501	2,306,23
37	0	1,664	210,321	3,872,072	287,665	2,593,90
32	0	1,664	630,246	4,502,318	696,513	3,290,41
	0	1,664	435,137	4,937,455	229,873	3,520,28
34	0	1,664	539,806	5,477,261	190,233	3,710,52
35 36	0	1,664	457,347	5,934,608	669,996	4,380,51
	0	1,664	448,658	6,383,267	91,074	4,471,58
37	0	1,664	692,465	7,075,732	105,608	4,577,19
38	0	1,664	45,267	7,120,998	173,774	4,750,97
39	0	1,664	472,306	7,593,305	154,619	4,905,59
40	0	1,664	100,012	7,693,316	33,385	4,938,97
41	0	1,664	87,289	7,780,606	20,503	4,959,47
42	0	1,664	0	7,780,606	400	4,959,87
43	0	1,664	0	7,780,606	0	4,959,87
44	0	1,664	0	7,780,606	0	4,959,87
45	0	1,664	0	7,780,606	0	4,959,87
46	0	1,664	0	7,780,606	0	4,959,87
47	0	1,664	0	7,780,606	0	4,959,87
48	0	1,664	0	7,780,606	0	4,959,87
49	0	1,664	0	7,780,606	0	4,959,87
50	0	1,664	0	7,780,606	0	4,959,87
51	0	1,664	0	7,780,606	0	4,959,87
52	0	1,664	0	7,780,606	0	4,959,87
53	0	1,664	0	7,780,606	0	4,959,87

Indemnity:



(Values expressed in 15.00kg equivalent cartons)



ς

20	25 - Cummulative	2024 - Cumm	nulative — 202	23 - Cummulative	2025 2024	2023
Week	2025 - Current	2025 - Cummulative	2024 - Current	2024 - Cummulative	2023 - Current	2023 - Cummulati
0	0	0	0	0	0	
2	0	0	0	0	0 0	
3	0	0	0	0 0	0	
4	0	0	0	0	0	
5	0	0	0	0	0	
6	0	0	0	0	0	
7	0	0	0	0	0	
8	0	0	0	0	0	
9	0	0	0	0	0	
10	0	0	0	0	0	
11	0	0	0	0	0	
12	0	0	0	0	0	
13	0	0	0	0	0	
14	0	0	0	0	0	
15	0	0	0	0	0	
16	0	0	0	0	0	
17	0	0	0	0	0	
18	0	0	0	0	0	
19	0	0	0	0	0	
20	0	0	0	0	0	
21	0	0	0	0	0	
22	0	0	0	0	0	
23	0	0	0	0	0	
24	0	0	0	0	0	
25	0	0	0	0	0	
26	0	0	0	0	0	
27	0	0	0	0	0	
28 29	0	0	0	0	0	
30	0	0	0	0 0	0 0	
31	0	0	0	0	0	
32	0	0	0	0	0	
33	0	0	0	0	0	
34	0	0	0	0	0	
35	0	0	0	0	0	
36	0	0	0	0	0	
37	0	0	0	0	0	
38	0	0	0	0	0	
39	0	0	0	0	0	
40	0	0	0	0	0	
41	0	0	0	0	0	
42	0	0	0	0	0	
43	0	0	0	0	0	
44	0	0	0	0	0	
45	0	0	0	0	0	
46	0	0	0	0	0	
47	0	0	0	0	0	
48	0	0	0	0	0	
49	0	0	0	0	0	
50	0	0	0	0	0	
51	0	0	0	0	0	
52 53	0	0	0	0 0	0	

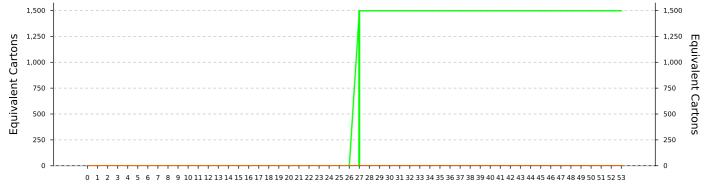
Indemnity:





(Values expressed in 15.00kg equivalent cartons)

NAVELS (NV) Exported to Other (OTH) : Current Season vs Previous Seasons



Weeks

Week	2025 - Current	2025 - Cummulative	2024 - Current	2024 - Cummulative	2023 - Current	2023 - Cummulative
0	0	0	0	0	0	(
1	0	0	0	0	0	(
2	0	0	0	0	0	(
3	0	0	0	0	0	(
4	0	0	0	0	0	(
5	0	0	0	0	0	(
6	0	0	0	0	0	(
7	0	0	0	0	0	(
8	0	0	0	0	0	(
9	0	0	0	0	0	(
10	0	0	0	0	0	(
11	0	0	0	0	0	(
12	0	0	0	0	0	(
13	0	0	0	0	0	(
14	0	0	0	0	0	(
15	0	0	0	0	0	(
16	0	0	0	0	0	(
17	0	0	0	0	0	(
18	0	0	0	0	0	(
19	0	0	0	0	0	(
20 21	0	0	0	0	0	(
21	0	0	0	0	0	
22	0	0	0	0 0	0	
23	0	0	0 0	0	0	
24	0	0	0	0	0	
25	0	0	0	0	0	
20	0	0	1,498	1,498	0	
28	0	0	0	1,498	0	(
29	0	0	0	1,498	0	
30	0	0	0	1,498	0	(
31	0	0	0	1,498	0	(
32	0	0	0	1,498	0	(
33	0	0	0	1,498	0	(
34	0	0	0	1,498	0	(
35	0	0	0	1,498	0	(
36	0	0	0	1,498	0	(
37	0	0	0	1,498	0	(
38	0	0	0	1,498	0	C
39	0	0	0	1,498	0	(
40	0	0	0	1,498	0	(
41	0	0	0	1,498	0	(
42	0	0	0	1,498	0	(
43	0	0	0	1,498	0	
44	0	0	0	1,498	0	(
45	0	0	0	1,498	0	(
46	0	0	0	1,498	0	(
47	0	0	0	1,498	0	(
48	0	0	0	1,498	0	(
49	0	0	0	1,498	0	(
50	0	0	0	1,498	0	(
51	0	0	0	1,498	0	(
52	0	0	0	1,498	0	(
53	0	0	0	1,498	0	

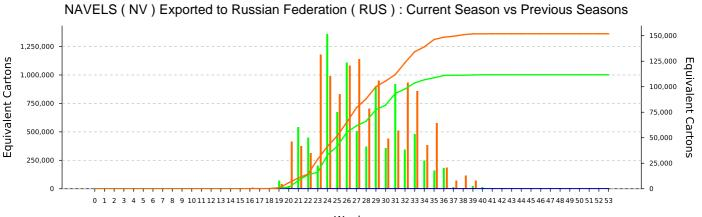
Indemnity:



Citrus Growers' Association Creation Contract Co

(with Historical Data)

(Values expressed in 15.00kg equivalent cartons)



Weeks

— 2025 - Cummulative —	— 2024 - Cummulative —	— 2023 - Cummulative	2025	2024	2023	
------------------------	------------------------	----------------------	------	------	------	--

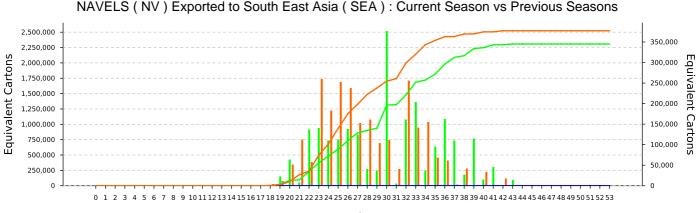
Week		2025 - Cummulative	2024 - Current	2024 - Cummulative	2023 - Current	2023 - Cummulative
0	2025 - Current 0	0	0	0	0	(
1	0	0	0	0	0	(
2	0	0	0	0	0	(
3	0	0	0	0	0	(
4	0	0	0	0	0	(
5	0	0	0	0	0	(
6	0	0	0	0	0	(
7	0	0	0	0	0	(
8	0	0	0	0	0	(
9	0	0	0	0	0	(
10	0	0	0	0	0	
11	0	0	0	0	0	
12	0	0	0	0	0	(
13	0	0	0	0	0	(
14	0	0	0	0	0	(
15	0	0	0	0	0	(
16	0	0	0	0	1,400	1,400
17	0	0	0	0	0	1,400
18	0	0	946	946	0	1,400
19	0	0	8.299	9,245	4,719	6,119
20	0	0	2,867	12,112	46,398	52,517
21	0	0	60,376	72,489	41,676	94,193
22	0	0	50,089	122,577	34,912	129,100
23	0	0	22,682	145,259	131,378	260,484
24	0	0	151,888	297,147	110,718	371,20
25	0	0	75,350	372,497	92,884	464,085
26	0	0	123,807	496,304	121,025	585,11
27	0	0	56,497	552,801	127,225	712,336
28	0	0	41,591	594,391	78,503	790,839
29	0	0	100,454	694,846	106,166	897,000
30	0	0	40,119	734,965	49,477	946,483
31	0	0	102,805	837,770	57,306	1,003,788
32	0	0	38,596	876,366	104,373	1,108,16
33	0	0	53,719	930,085	95,907	1,204,068
34	0	0	27,667	957,752	43,092	1,247,160
35	0	0	17,647	975,399	64,379	1,311,539
36	0	0	20,318	995,718	20,693	1,332,232
37	0	0	1,941	997,659	8,258	1,340,490
38	0	0	0	997,659	12,861	1,353,35
39	0	0	2,533	1,000,193	8,220	1,361,57
40	0	0	1,592	1,001,784	0	1,361,57
41	0	0	72	1,001,856	493	1,362,064
42	0	0	0	1,001,856	0	1,362,064
43	0	0	0	1,001,856	0	1,362,064
44	0	0	0	1,001,856	0	1,362,064
45	0	0	0	1,001,856	0	1,362,064
46	0	0	0	1,001,856	0	1,362,064
47	0	0	0	1,001,856	0	1,362,064
48	0	0	0	1,001,856	0	1,362,064
49	0	0	0	1,001,856	0	1,362,064
50	0	0	0	1,001,856	0	1,362,064
51	0	0	0	1,001,856	0	1,362,064
52	0	0	0	1,001,856	0	1,362,064
53	0	0	0	1,001,856	0	1,362,064

Indemnity:



(Values expressed in 15.00kg equivalent cartons)





Weeks

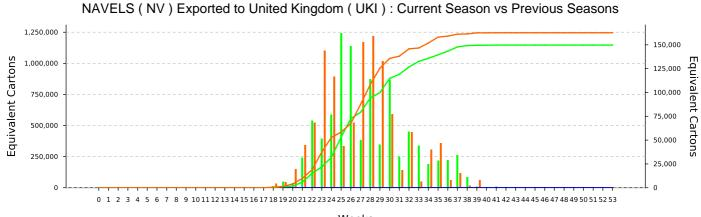
Week	2025 - Current	2025 - Cummulative	2024 - Current	2024 - Cummulative	2023 - Current	2023 - Cummulative
0	0	0	0	0	0	(
1	0	0	0	0	0	
2	0	0	0	0	0	
3	0	0	0	0	0	
4	0	0	0	0	0	
5	0	0	0	0	0	
6		0		0		(
7	0		0	-	0	(
8	0	0	0	0	-	(
9	0	0	0	0	0	(
9 10	0	0	0	0	0	
	0	0	0	0	0	(
11	0	0	0	0	0	(
12	0	0	0	0	0	
13	0	0	0	0	0	(
14	0	0	0	0	0	(
15	0	0	0	0	0	(
16	0	0	0	0	0	(
17	0	0	0	0	0	(
18	0	0	1,323	1,323	4,809	4,809
19	0	0	23,062	24,385	11,491	16,300
20	0	0	63,352	87,737	51,191	67,491
21	0	0	8,492	96,229	112,645	180,136
22	0	0	136,450	232,679	57,989	238,125
23	0	0	141,125	373,804	259,499	497,624
24	0	0	109,793	483,596	183,683	681,307
25	0	0	112,926	596,522	252,571	933,878
26	0	0	137,981	734,503	238,327	1,172,205
27	0	0	125,001	859,504	152,813	1,325,018
28	0	0	40,234	899,738	161,908	1,486,927
29	0	0	36,685	936,423	101,900	1,400,921
30	0	0	30,085	1,313,714	111,659	1,702,451
31	0	0				, ,
37			5,916	1,319,630	40,341	1,742,793
33	0	0	161,131	1,480,761	255,984	1,998,776
	0	0	203,646	1,684,406	142,392	2,141,168
34	0	0	37,208	1,721,615	155,137	2,296,305
35	0	0	95,274	1,816,889	68,935	2,365,240
36	0	0	162,000	1,978,889	61,324	2,426,564
37	0	0	110,685	2,089,574	2,536	2,429,100
38	0	0	27,460	2,117,034	42,045	2,471,14
39	0	0	115,390	2,232,425	930	2,472,075
40	0	0	15,541	2,247,965	33,124	2,505,199
41	0	0	46,254	2,294,219	0	2,505,199
42	0	0	0	2,294,219	17,625	2,522,824
43	0	0	13,905	2,308,124	0	2,522,824
44	0	0	0	2,308,124	0	2,522,824
45	0	0	0	2,308,124	0	2,522,824
46	0	0	0	2,308,124	0	2,522,824
47	0	0	0	2,308,124	0	2,522,824
48	0	0	0	2,308,124	0	2,522,824
49	0	0	0	2,308,124	0	2,522,824
50	0	0	0	2,308,124	0	2,522,824
51	0	0	0	2,308,124	0	2,522,824
52	0	0	0	2,308,124	0	2,522,824
53	0	0	0	2,308,124	0	2,522,824
	0	0	0	2,300,124	0	2,022,024

Indemnity:



(Values expressed in 15.00kg equivalent cartons)





Weeks

— 2025 - Cummulative —	– 2024 - Cummulative –	— 2023 - Cummulative	2025	2024	2023	

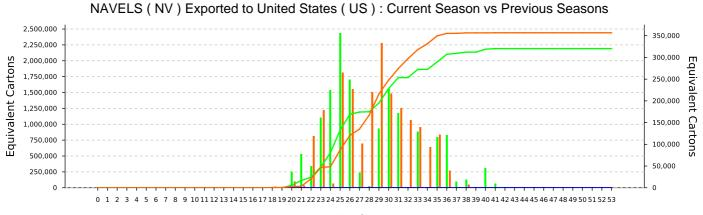
Week	2025 - Current	2025 - Cummulative	2024 - Current	2024 - Cummulative	2023 - Current	2023 - Cummulative
0	2025 - Current 0	2023 - Cummulauve 0	2024 - Current 0	2024 - Cummulative 0	2023 - Current 0	2023 - Cummulative
1	0	0	0	0	0	
2	0	0	0	0	0	
3	0	0	0	0	0	
4	0	0	0	0	0	(
5	0			0		(
6		0	0	0	0	
7	0	0	0	0	0	
8	0	0	0	0	0	(
8 9	0	0	0	0	0	(
	0	0	0	0	0	(
10	0	0	0	0	0	(
11	0	0	0	0	0	
12	0	0	0	0	0	(
13	0	0	0	0	0	(
14	0	0	0	0	0	(
15	0	0	0	0	0	(
16	0	0	0	0	0	(
17	0	0	0	0	0	
18	0	0	1,664	1,664	4,235	4,235
19	0	0	6,422	8,086	6,047	10,282
20	0	0	5,114	13,200	19,728	30,010
21	0	0	31,914	45,114	44,833	74,843
22	0	0	70,769	115,883	68,334	143,177
23	0	0	51,653	167,536	144,144	287,321
24	0	0	77,053	244,589	116,583	403,904
25	0	0	162,643	407,232	43,565	447,469
26	0	0	148,620	555,852	68,622	516,091
27	0	0	50,327	606,178	152,988	669,079
28	0	0	113,926	720,104	159,461	828,540
29	0	0	45,290	765,394	132,916	961,456
30	0	0	113,596	878,990	77,605	1,039,060
31	0	0	32,928	911,918	18,666	1,057,726
32	0	0	58,830	970,748	58,684	1,116,410
33	0	0	44,427	1,015,176	6,728	1,123,138
34	0	0	25,143	1,040,319	40,074	1,123,130
35	0	0	28,344	1,040,319	40,074	1,103,213
36	0	0	28,344 28,913	1,088,662	7,992	1,210,421
30	0	0				1,218,414
37	0	0	34,142	1,131,717	15,703	1,234,117
39	0	0	11,369	1,143,085	2,248	, ,
40		0	1,400	1,144,485 1,145,524	8,373	1,244,737
40	0		1,039		0	
41	0	0	1,098	1,146,621	734	1,245,472
	0	0	0	1,146,621	0	1,245,472
43	0	0	0	1,146,621	0	1,245,472
44	0	0	0	1,146,621	0	1,245,472
45	0	0	0	1,146,621	0	1,245,472
46	0	0	0	1,146,621	0	1,245,472
47	0	0	0	1,146,621	0	1,245,472
48	0	0	0	1,146,621	0	1,245,472
49	0	0	0	1,146,621	0	1,245,472
50	0	0	0	1,146,621	0	1,245,472
51	0	0	0	1,146,621	0	1,245,472
52	0	0	0	1,146,621	0	1,245,472
53	0	0	0	1,146,621	0	1,245,472

Indemnity:



(Values expressed in 15.00kg equivalent cartons)





Weeks

Week	2025 - Current	2025 - Cummulative	2024 - Current	2024 - Cummulative	2023 - Current	2023 - Cummulative
0	0	0	0	0	0	
1	0	0	0	0	0	
2	0	0	0	0	0	
3	0	0	0	0	0	
4	0	0	0	0	0	
5	0	0	0	0	0	
6	0	0	0	0	0	
7	0	0	0	0	0	
8	0	0	0	0	0	
9	0	0	0	0	0	
10	0	0	0	0	0	
11	0	0	0	0	0	
12	0	0	0	0	0	
13	0	0	0	0	0	
10	0	0	0	0	0	
15	0	0	0	0	0	
16	0	0	0	0	0	
17	0	0	0	0	0	
17	0	0	0	0		0.00
18	0	0	0	0	3,200	3,20
20	0	0		-		3,20
20	0	0	37,709	37,709	14,568	17,76
21			77,260	114,970	4,740	22,50
22	0	0	50,500	165,470	119,036	141,54
23	0	0	161,520	326,990	178,854	320,39
	0	0	224,858	551,849	10,085	330,48
25	0	0	356,767	908,616	265,770	596,25
26	0	0	248,786	1,157,402	226,911	823,16
27	0	0	35,150	1,192,552	101,479	924,64
28	0	0	4,320	1, 196, 872	220,102	1,144,74
29	0	0	136,973	1,333,845	332,744	1,477,48
30	0	0	228,068	1,561,913	216,973	1,694,46
31	0	0	172,390	1,734,304	183,084	1,877,54
32	0	0	0	1,734,304	156,301	2,033,84
33	0	0	129,163	1,863,467	140,308	2,174,15
34	0	0	0	1,863,467	93,814	2,267,96
35	0	0	116,654	1,980,121	123,053	2,391,02
36	0	0	121,643	2,101,763	39,396	2,430,41
37	0	0	14,792	2,116,555	1,316	2,431,73
38	0	0	19,457	2,136,012	7,503	2,439,23
39	0	0	0	2,136,012	0	2,439,23
40	0	0	45,981	2,181,994	0	2,439,23
41	0	0	9,679	2,191,673	1,550	2,440,78
42	0	0	0	2,191,673	0	2,440,78
43	0	0	0	2,191,673	0	2,440,78
44	0	0	0	2,191,673	0	2,440,78
45	0	0	0	2,191,673	0	2,440,78
46	0	0	0	2,191,673	0	2,440,78
47	0	0	0	2,191,673	0	2,440,78
48	0	0	0	2,191,673	0	2,440,78
49	0	0	0	2,191,673	0	2,440,78
50	0	0	0	2,191,673	0	2,440,78
51	0	0	0	2,191,673	0	2,440,78
52	0	0	0	2,191,673	0	2,440,78
53	0	0	0	2,191,673	0	2,440,78

Indemnity:

(Values expressed in 15.00kg equivalent cartons)



Glossary of Key Terms

Actual Cartons (ActCtn)

• Number of cartons that are on a pallet as provided by data source. (The number cartons can differ depending on the pack type code e.g. J60B has 2 cartons, and A15C has 80 cartons)

Country of Origin

• Reports are based on South African exports only. The country of origin code in the data source is ZA.

Equivalent Cartons (EqvCtns)

- The net mass provided by the data source, divided by the standard mass as per commodity.
- Nett mass is validated to be within certain tolerance based on pack type codes. e.g. Grapes standard mass is 4.5 kg where the Oranges are 15kg and Grapefruit is at 17kg

Pallet Quantity (Plt_Qty)

• The Pallet Quantity provided by data source. No distinction is made between pallet types

Port Of Loading (POL)

Port of Loading

Shipped Date

- Shipped date is the sail date from the Port of Loading for the vessel.
- Pomefruit & Stonefruit Shipped Date / Export Week is the date of the last South African port of loading
- (Initially the shipped date is received from the data source.
 The vessel sail date is updated according to Marine traffic and Transnet to use the actual shipped dates)

Shipped_week

- The week of the year, starting on a Monday, derived from the shipped date.
- Pome and Stone fruit use Shipped_week_za in this field.

Shipped_week_pol

• The week of the year, starting on a Monday, derived from the shipped date when the vessel left the port.

Shipped_week_za

• The week of the year, starting on a Monday, derived from the shipped date when the vessel left the last South African POL. (NOT the port the container was loaded in)

Indemnity:

Agri-hub shall take all reasonable precautions to ensure that any information and data provided by Agri-hub from its information sources are correct. Neither Agri-hub nor any of its directors, employees or information sources take any responsibility for action or losses that might occur as a result of the usage of this information.



(Values expressed in 15.00kg equivalent cartons)



Glossary of Key Terms

Year To Date (YTD)

• Year To Date (YTD) Data for the current season. The season dates are managed on commodity level.

Indemnity: