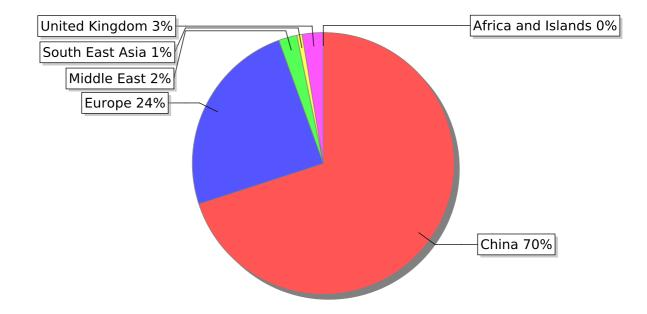


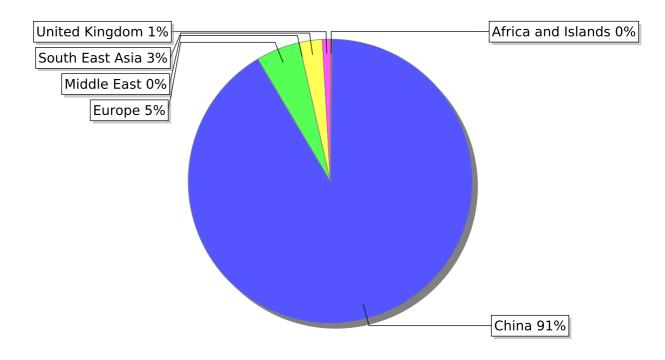


# **GRAPEFRUIT ( GF ): Current Season vs Previous Season**

Current Season (2025) (YTD)



### Previous Season (2024) (YTD)



Indemnity:

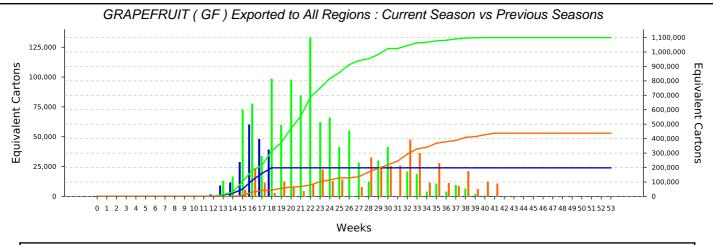
## **GRAPEFRUIT Grade P Dispatches by Export Region**

(with Historical Data)

agrihub

(Values expressed in 17.00kg equivalent cartons)





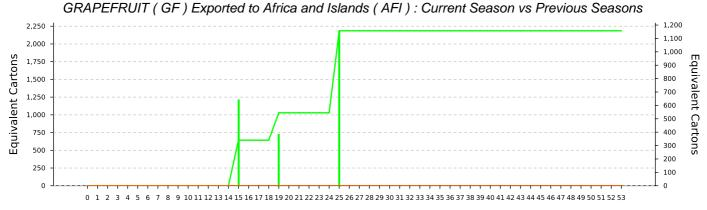
Week	2025 - Current	2025 - Cummulative	2024 - Current	2024 - Cummulative	2023 - Current	2023 - Cummula
0	0	0	0	0	0	
1	0	0	0	0	0	
2	0	0	0	0	0	
3	0	0	0	0	0	
4	0	0	0	0	0	
5	0	0	0	0	0	
6	0	0	0	0	0	
7	0	0	0	0	0	
8	0	0	0	0	0	
9	0	0	0	0	0	
10	0	0	0	0	0	
11	0	0	0	0	0	
12	1,286	1,286	0	0	0	
13	9,000	10,286	12,857	12,857	0	
14	11,571	21,857	16,714	29,572	0	
15	28,607	50,464	72,843	102,414	5,845	
16	60,300	110,765	77,840	180,254	23,594	
17	48,086	158,850	33,863	214,118	11,620	
18	38,989	197,840	98,783	312,900	2,689	
19	0	197,840	59,657	372,558	12,425	
20	0	197,840	97,879	470,437	7,878	
21	0	197,840	84,279	554,716	4,565	
22	0	197,840	133,042	687,758	10,351	
23	0	197,840	62,100	749,858	22,438	1
24	0	197,840	65,861	815,719	12,945	1
25	0	197,840	41,272	856,991	14,047	1
26	0	197,840	55,029	912,019	0	1
27	0	197,840	28,093	940,112	7,842	1
28	0	197,840	12,407	952,519	32,282	1
29	0	197,840	29,893	982,412	25,059	1
30	0	197,840	41,143	1,023,555	25,318	2
31	0	197,840	0	1,023,555	25,835	2
32	0	197,840	20,571	1,044,127	47,694	2
33	0	197,840	18,514	1,062,641	36,231	3
34	0	197,840	3,857	1,066,498	11,459	3
35	0	197,840	10,479	1,076,977	27,694	3
36	0	197,840	3,857	1,080,834	10,995	3
37	0	197,840	9,257	1,090,091	8,424	3
38	0	197,840	6,429	1,096,520	21,062	4
39	0	197,840	1,704	1,098,223	5,937	4
40	0	197,840	771	1,098,995	12,424	4
41	0	197,840	0	1,098,995	10,883	4
42	0	197,840	0	1,098,995	278	4
43	0	197,840	0	1,098,995	0	4
44	0	197,840	0	1,098,995	0	4
45	0	197,840	0	1,098,995	0	4
46	0	197,840	0	1,098,995	0	4
47	0	197,840	0	1,098,995	0	4
48	0	197,840	0	1,098,995	0	4
49	0	197,840	0	1,098,995	0	4
50	0	197,840	0	1,098,995	0	4
51	0	197,840	0	1,098,995	0	4
52 53	0	197,840	0	1,098,995	0	4



agrihub

(Values expressed in 17.00kg equivalent cartons)



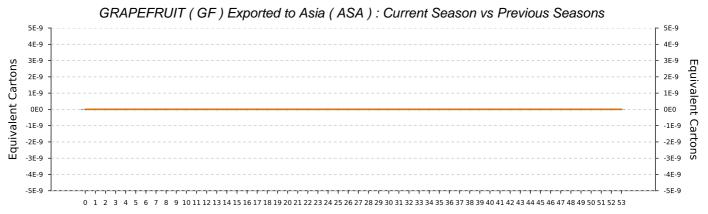


Weeks

Week	2025 - Current	2025 - Cummulative	2024 - Current	2024 - Cummulative	2023 - Current	2023 - Cummulative
0	2025 - Current 0	2025 - Cummulative 0	2024 - Current 0	2024 - Cummulative 0	2023 - Current 0	
1	0	0	0	0	0	
2	0	0	0	0	0	
3	0	0	0	0	0	
4	0	0	0	0	0	
5	0	0	0	0	0	
6	0	0	0	0	0	
7	0	0	0	0	0	
8	0	0	0	0	0	
9	0	0	0	0	0	
10	0	0	0	0	0	
11	0	0	0	0	0	
12	0	0	0	0	0	
13	0	0	0	0	0	
14	0	0	0	0	0	
15	0	0	643	643	0	
16	0	0	0	643	0	
17	0	0	0	643	0	
18	0	0	0	643	0	(
19	0	0	386	1,029	0	
20	0	0	0	1,029	0	(
21	0	0	0	1,029	0	(
22	0	0	0	1,029	0	(
23	0	0	0	1,029	0	(
24	0	0	0	1,029	0	
25	0	0	1,157	2,186	0	(
26	0	0	0	2,186	0	(
27	0	0	0	2,186	0	(
28	0	0	0	2,186	0	(
29	0	0	0	2,186	0	(
30	0	0	0	2,186	0	(
31	0	0	0	2,186	0	(
32	0	0	0	2,186	0	(
33	0	0	0	2,186	0	(
34	0	0	0	2,186	0	(
35	0	0	0	2,186	0	(
36	0	0	0	2,186	0	(
37	0	0	0	2,186	0	(
38	0	0	0	2,186	0	(
39	0	0	0	2,186	0	(
40	0	0	0	2,186	0	(
41	0	0	0	2,186	0	(
42	0	0	0	2,186	0	l
43	0	0	0	2,186	0	l
44	0	0	0	2,186	0	
45	0	0	0	2,186	0	
46	0	0	0	2,186	0	l
47	0	0	0	2,186	0	(
48	0	0	0	2,186	0	(
49	0	0	0	2,186	0	(
50	0	0	0	2,186	0	(
51	0	0	0	2,186	0	(
52	0	0	0	2,186	0	(
53	0	0	0	2,186	0	



(Values expressed in 17.00kg equivalent cartons)

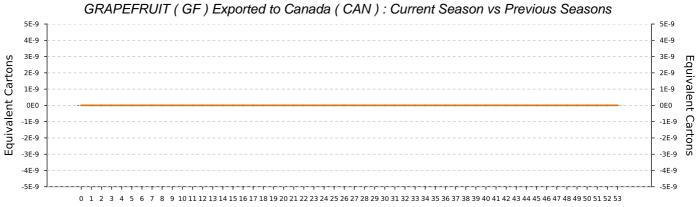


— 2025 - Cummulative —	2024 - Cummulative —	- 2023 - Cummulative	2025	2024	2023

Week	2025 - Current	2025 - Cummulative	2024 - Current	2024 - Cummulative	2023 - Current	2023 - Cummulative
0	0	0	0	0		
1	0	0	0	0		(
2	0	0	0	0		(
3	0	0	0	0	0	(
4	0	0	0	0	0	(
5	0	0	0	0	0	(
6	0	0	0	0	0	(
7	0	0	0	0	0	(
8	0	0	0	0		(
9	0	0	0	0		(
10	0	0	0	0		(
11	0	0	0	0		(
12	0	0	0	0		(
13	0	0	0	0		(
14 15	0	0	0	0		(
15 16	0	0	0	0		(
16	0	0 0	0	C		(
17	0	0		0		
18	0	0	0	0		
20	0	0	0	0		(
21	0	0	0	0		
22	0	0	0	0		(
23	0	0	0	0		(
24	0	0	0	0		(
25	0	0	0	0		(
26	0	0	0	0		(
27	0	0	0	0	0	(
28	0	0	0	0		(
29	0	0	0	0		(
30	0	0	0	0	0	(
31	0	0	0	0	0	(
32	0	0	0	0		(
33	0	0	0	0		(
34	0	0	0	0		(
35	0	0	0	0		(
36	0	0	0	0		(
37	0	0	0	0		(
38	0	0	0	0		(
39	0	0	0	0		(
40 41	0	0	0	0		(
41 42	0	0	0	0		(
42	0	0	0	0		
43	0	0 0	0	0 0		
44 45	0	0	0	0		
45	0	0	0	0		
40	0	0	0	0		
48	0	0	0	0		
49	0	0	0	0		(
50	0	0	0	0		(
51	0	0	0	0		(
52	0	0	0	0		(
53	0	0	0	0		(



(Values expressed in 17.00kg equivalent cartons)

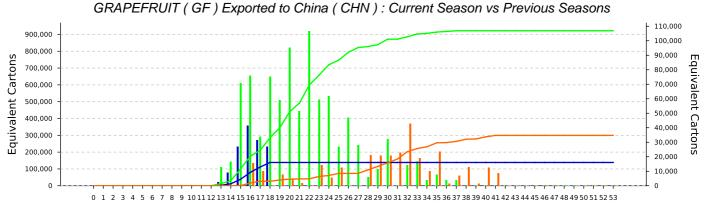


	0 1 2 3 4 5 6 7 8 9 10 11	12 13 14 15 16 17 18 19 20 2	21 22 23 24 25 26 27 28 29 30 Weeks	31 32 33 34 35 36 37 38 39 4	0 41 42 43 44 45 46 47 48 49	50 51 52 53
	– 2025 - Cummulative	e — 2024 - Cum	mulative — 202	23 - Cummulative	2025 📃 2024	2023
Week	2025 - Current	2025 - Cummulative	2024 - Current	2024 - Cummulative	2023 - Current	2023 - Cummulativ
0	0	0	0	0	0	
1	0	0	0	0	0	
2 3	0	0	0 0	0	0	
4	0	0	0	0	0	
5	0	0	0	0	0	
6	0	0	0	0	0	
7	0	0	0	0	0	
8	0	0	0	0	0	
9	0	0	0	0	0	
10 11	0	0	0	0	0	
12	0	0	0 0	0	0	
13	0	0	0	0	0	
14	0	0	0	0	0	
15	0	0	0	0	0	
16	0	0	0	0	0	
17	0	0	0	0	0	
18	0	0	0	0	0	
19	0	0	0	0	0	
20	0	0	0	0	0	
21 22	0	0	0 0	0	0	
22	0	0	0	0	0	
24	0	0	0	0	0	
25	0	0	0	0	0	
26	0	0	0	0	0	
27	0	0	0	0	0	
28	0	0	0	0	0	
29	0	0	0	0	0	
30	0	0	0	0	0	
31 32	0	0	0	0	0	
33	0	0	0 0	0 0	0	
34	0	0	0	0	0	
35	0	0	0	0	0	
36	0	0	0	0	0	
37	0	0	0	0	0	
38	0	0	0	0	0	
39	0	0	0	0	0	
40	0	0	0	0	0	
41	0	0	0	0 0	0	
43	0	0	0	0	0	
44	0	0	0	0	0	
45	0	0	0	0	0	
46	0	0	0	0	0	
47	0	0	0	0	0	
48	0	0	0	0	0	
49	0	0	0	0	0	
50	0	0	0	0	0	
51 52	0	0	0	0	0	
52	0	0	0 0	0	0	

agrihub

(Values expressed in 17.00kg equivalent cartons)





Weeks

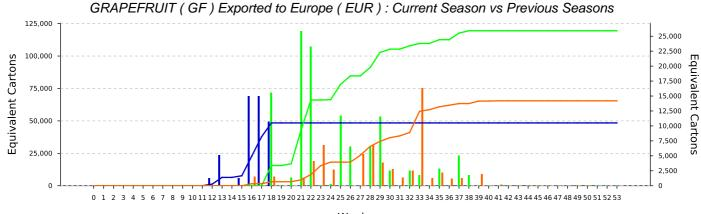
Week	2025 - Current	2025 - Cummulative	2024 - Current	2024 - Cummulative	2023 - Current	2023 - Cummulative
0	0	0	0	0	0	
1	0	0	0	0	0	
2	0	0	0	0	0	
3	0	0	0	0	0	
4	0	0	0	0	0	
5	0	0	0	0	0	
6	0	0	0	0	0	
7	0	0	0	0	0	
8	0	0	0	0	0	
9	0	0	0	0	0	
10	0	0	0	0	0	
11	0	0	0	0	0	
12	0	0	0	0	0	
13	2,571	2,571	12,857	12,857	0	
14	9,000	11,571	16,714	29,572	0	
15	27,000	38,572	70,848	100,419	974	Ş
16	41,400	79,972	75,937	176,356	15,617	16,
17	31,500	111,472	33,863	210,220	10,020	26,0
18	27,000	138,472	75,373	285,592	0	26,0
19	0	138,472	59,272	344,864	7,802	34,-
20	0	138,472	95,244	440,108	4,772	39,
21	0	138,472	51,557	491,665	1,741	40,9
22	0	138,472	106,878	598,543	113	41,
23	0	138,472	59,529	658,071	14,202	55,
24	0	138,472	61,747	719,818	5,792	61,
25	0	138,472	27,064	746,882	12,424	73,
26	0	138,472	47,186	794,068	0	73,4
27	0	138,472	28,093	822,161	0	73,
28	0	138,472	5,914	828,075	21,035	94,
29	0	138,472	11,571	839,647	20,894	115,
30	0	138,472	32,143	871,790	20,894	136,
31	0	138,472	0	871,790	22,824	159,
32	0	138,472	14,143	885,933	43,059	202,
33	0	138,472	16,714	902,647	19,200	221,
34	0	138,472	3,857	906,504	10,165	231,
35	0	138,472	7,586	914,090	23,718	255,
36	0	138,472	3,857	917,947	1,553	256,
37	0	138,472	3,857	921,804	7,059	263,
38	0	138,472	0	921,804	12,933	276,
39	0	138,472	0	921,804	1,553	278,
40	0	138,472	0	921,804	12,424	290,
41	0	138,472	0	921,804	8,756	299,
42	0	138,472	0	921,804	0	299,
43	0	138,472	0	921,804	0	299,
44	0	138,472	0	921,804	0	299,
45	0	138,472	0	921,804	0	299,
46	0	138,472	0	921,804	0	299,
47	0	138,472	0	921,804	0	299,
48	0	138,472	0	921,804	0	299
49	0	138,472	0	921,804	0	299
50	0	138,472	0	921,804	0	299,
51	0	138,472	0	921,804	0	299,
52	0	138,472	0	921,804	0	299,
53	0	138,472	0	921,804	0	299,

(Values expressed in 17.00kg equivalent cartons)

Citrus

Growers Association

Grower levies working for you



Weeks

2025 - Cummulative 20	024 - Cummulative — 2023	- Cummulative 📃 202!	5 🗧 2024 📕 2023
-----------------------	--------------------------	----------------------	-----------------

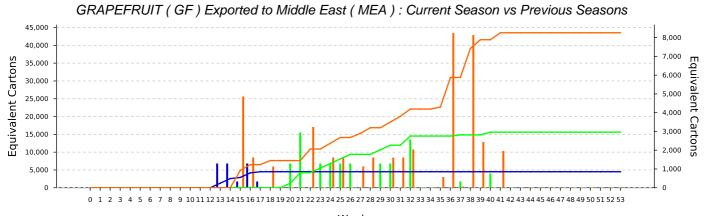
Week           0           1           2           3           4           5           6           7           8           9           10           11           12           13           14           15           16	2025 - Current 0 0 0 0 0 0 0 0 0 0 0 0 0	2025 - Cummulative 0 0 0 0 0 0 0 0 0 0 0 0 0 0 0 0 0 0 0	2024 - Current 0 0 0 0 0 0 0 0 0 0 0 0 0 0 0 0 0 0 0	2024 - Cummulative 0 0 0 0 0 0 0 0 0 0 0 0 0 0 0 0 0 0 0	2023 - Current 0 0 0 0 0 0 0 0 0 0 0 0 0	2023 - Cummulative
2 3 4 5 6 7 8 9 10 11 12 13 14 15	0 0 0 0 0 0 0 0 0 0 0 0 0 0 0 0 0 0 0	0 0 0 0 0 0 0 0 0 0 0 0 0 0 0 0 0 0 0	0 0 0 0 0 0 0 0 0 0 0 0 0 0 0 0 0	0 0 0 0 0 0 0 0 0 0 0 0 0 0 0 0 0 0 0	0 0 0 0 0 0 0 0 0 0 0	
3       4       5       6       7       8       9       10       11       12       13       14       15	0 0 0 0 0 0 0 0 0 0 0 0 0 0 0 0 0 0 0	0 0 0 0 0 0 0 0 0 0 0 0 0 0 0 0 0 0 0	0 0 0 0 0 0 0 0 0 0 0 0 0 0 0	0 0 0 0 0 0 0 0 0 0 0 0 0 0 0 0 0	0 0 0 0 0 0 0 0 0	
4       5       6       7       8       9       10       11       12       13       14       15	0 0 0 0 0 0 0 0 0 0 0 0 0 0 0 0 0 0 0	0 0 0 0 0 0 0 0 0 0 0 0 0 0 0 0 0 0 0	0 0 0 0 0 0 0 0 0 0 0 0 0	0 0 0 0 0 0 0 0 0 0 0 0	0 0 0 0 0 0 0 0	
5       6       7       8       9       10       11       12       13       14       15	0 0 0 0 0 0 0 0 0 1,286 5,143 0	0 0 0 0 0 0 0 0 0 1,286	0 0 0 0 0 0 0 0 0 0 0	0 0 0 0 0 0 0 0 0 0	0 0 0 0 0 0	
6         7           8         9           10         11           12         13           14         15	0 0 0 0 0 0 1,286 5,143 0	0 0 0 0 0 0 0 1,286	0 0 0 0 0 0 0 0 0	0 0 0 0 0 0 0	0 0 0 0	
7         8           9         10           11         11           12         13           14         15	0 0 0 0 1,286 5,143 0	0 0 0 0 0 0 1,286	0 0 0 0 0 0 0	0 0 0 0 0	0 0 0	
7 8 9 10 11 12 13 14 15	0 0 0 0 1,286 5,143 0	0 0 0 0 0 1,286	0 0 0 0 0 0	0 0 0 0	0 0	
9       10       11       12       13       14       15	0 0 0 1,286 5,143 0	0 0 0 0 1,286	0 0 0 0	0 0 0	0	
10           11           12           13           14           15	0 0 1,286 5,143 0	0 0 1,286	0 0 0	0 0		
11 12 13 14 15	0 0 1,286 5,143 0	0 0 1,286	0 0	0		
11 12 13 14 15	0 1,286 5,143 0	0 1,286	0		0	
12 13 14 15	1,286 5,143 0	1,286		0	0	
13 14 15	5, 143 0			0	0	
14 15	0		0	0	0	
15		6,429	0	0	0	
	1,286	7,714	0	0	0	
	15,043	22,757	0	0	1.553	1,55
17	14,979	37,736	0	0	0	1,55
18	10,704	48,439	15,589	15,589	1,553	3,10
19	0	48,439	0	15,589	0	3,10
20	0	48,439	1,350	16,939	0	3,10
21	0	48,439	25,907	42,847	1,412	4,51
22	0	48,439	23,271	66,118	4,167	8,68
23	0	48,439	0	66,118	6,824	15,50
24	0	48,439	257	66,375	2,706	18,21
25	0	48,439	11,764	78,139	2,700	18,21
26	0	48,439	6,557	84,697	0	18,21
27	0	48,439	0,337	84,697	5,294	23,50
28	0	48,439	6,493	91,190	6,824	30,33
29	0	48,439	11,571	102,761	3,882	30,33
30	0	48,439	2,571	105,332	2,824	34,21
31	0	48,439	0	105,332	1,412	38,44
32	0	48,439	2,571	105,552	2,588	41,03
33	0	48,439	1,800	109,704	16,325	57,36
34	0	48,439	0	109,704	1,294	58,65
35	0	48,439	2,893	112,597	2,224	60,88
36	0	48,439	2,893	112,597	1,183	62,06
37	0	48,439	5,079	112,597	1,183	63,35
38	0	48,439	1,800	119,475	0	63,35
39	0	48,439	0	119,475	1.942	65,30
40	0	48,439	0	119,475	0	65,30
41	0	48,439	0	119,475	179	65,47
47	0	48,439 48,439	0	119,475	0	65,47
43	0	48,439	0	119,475	0	65,47
43	0	48,439 48,439	0	119,475	0	65,47
44 45	0	48,439 48,439	0	119,475	0	65,47
45	0	48,439 48,439	0	119,475	0	65,47
40	0	48,439 48,439	0	119,475	0	
47	0	48,439 48,439	0		0	65,47
48	0	48,439 48,439	0	119,475	0	65,47
49 50		,		119,475		65,47
50	0	48,439	0	119,475	0	65,47
51	0	48,439	0	119,475	0	65,47
52	0	48,439 48,439	0	119,475 119,475	0	65,47 65,47



agrihub

(Values expressed in 17.00kg equivalent cartons)





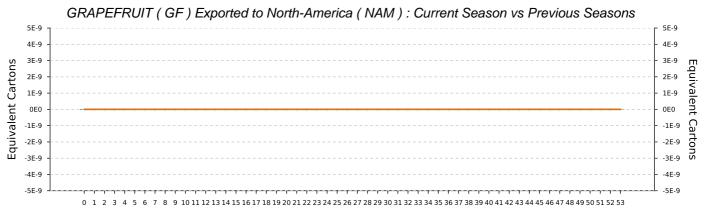
Weeks

	— 2025 - Cummulative —	– 2024 - Cummulative –	— 2023 - Cummulative	2025	2024	2023
--	------------------------	------------------------	----------------------	------	------	------

Week	2025 - Current	2025 - Cummulative	2024 - Current	2024 - Cummulative	2023 - Current	2023 - Cummulative
0	0	0	0	0	0	2023 - Odminalative
1	0	0	0	0	0	
2	0	0	0	0	0	
3	0	0	0	0	0	
4	0	0	0	0	0	
5	0	0	0	0	0	
6	0	0	0	0	0	
7	0	0	0	0	0	
8	0	0	0	0	0	
9	0	0	0	0	0	
10	0	0	0	0	0	
11	0	0	0	0	0	
12	0	0	0	0	0	
13	1,286	1,286	0	0	0	
14	1,280	2,571	0	0	0	
15	321	2,893	0	0	4,871	4,87
16	1,286	2,893	0	0	4,871	4,87
17	321	4,179	0	0	1,024	6,49
18	321	4,500	0	0	1,136	7,63
19	0	4,500	0	0	1,130	7,63
20	0	4,500	1,286	1,286	0	7,63
20	0	4,500	2,957	4,243	0	7,63
22	0	4,500	2,957	4,243	3,247	10,87
23	0	4,500	1,286	4,243	3,247	10,87
23						
24	0	4,500 4,500	1,286 1,286	6,814 8,100	1,624 1,624	12,50
26	0	4,500	1,280	9,386	1,024	14,12
20	0		0	9,386		
27	0	4,500 4,500	0	9,386	1,136 1,600	
29	0	4,500	1,286	9,380	0	16,86
30	0	4,500	1,280	11,957	1,600	18,46
31	0	4,500	0	11,957	1,600	20,06
32	0	4,500	2,571	14,529	2,047	20,00
33	0	4,500	0	14,529	2,047	22,10
34	0	4,500	0	14,529	0	22,10
34	0	4,500	0	14,529	576	22,10
36	0	4,500	0	14,529	8,259	22,08
30	0	4,500	321	14,529	8,259 71	30,94
37	0	4,500	321	14,850	8,129	31,01
39	0	4,500	0	14,850	2,442	
40	0	4,500	771	14,830	2,442	41,58
40	0	4,500	0	15,621	1,948	41,58
41	0	4,500	0	15,621	1,948 0	43,53
43	0	4,500	0	15,621	0	43,53
43	0	4,500	0	15,621	0	43,53
45	0	4,500	0	15,621	0	43,53
45	0	4,500	0	15,621	0	43,53
40	0	4,500	0	15,621	0	43,53
47	0		0		0	
48		4,500		15,621		43,53
49 50	0	4,500 4,500	0	15,621 15,621	0	43,53
50	0		0			
57		4,500		15,621	0	43,53
52 53	0	4,500	0	15,621	0	43,53
53	0	4,500	0	15,621	0	43,53



(Values expressed in 17.00kg equivalent cartons)

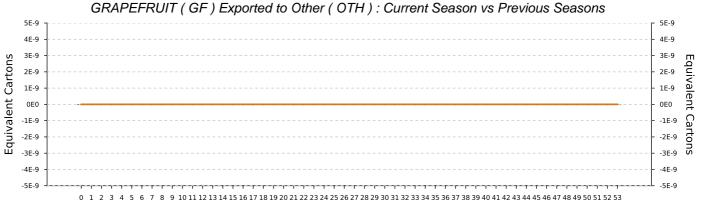


2025 - Cummulative 2024 - Cummulative 2023 - Cummulative 📃 2025 📒 2	024 📕 2023
---	------------

Week	2025 - Current	2025 - Cummulative	2024 - Current	2024 - Cummulative	2023 - Current	2023 - Cummulative
0	2025 - Current 0	2025 - Cummulative 0	2024 - Current 0	2024 - Cummulative 0	2023 - Current 0	2023 - Cummulative
1	0	0	0	0	0	
2	0	0	0	0	0	
3	0	0	0	0	0	
4	0	0	0	0	0	
5	0	0	0	0	0	
6	0	0	0	0	0	
7	0	0	0	0	0	
8	0	0	0	0	0	
9	0	0	0	0	0	
10	0	0	0	0	0	
11	0	0	0	0	0	
12	0	0	0	0	0	
13	0	0	0	0	0	
13	0	0	0	0	0	
15	0	0	0	0	0	
16	0	0	0	0	0	
10	0	0		0	0	
18	0	0	0	0	0	
19	0	0	0	0	0	
20				0		
20	0	0 0	0		0	
21				0		
22	0	0	0	0	0	
23	0	0	0	0	0	
24	0	0	0	0	0	
25	0	0	0	0	0	
20	0	0	0	0	0	
	0	0	0	0	0	
28 29	0	0	0	0	0	
29 30	0	0	0	0	0	
30	0	0	0	0	0	
37	0	0	0	0	0	
32	0	0	0	0	0	
	0	0	0	0	0	
34	0	0	0	0	0	
35	0	0	0	0	0	
36	0	0	0	0	0	
37	0	0	0	0	0	
38 39	0	0	0	0	0	
	0	0	0	0	0	
40	0	0	0	0	0	
41	0	0	0	0	0	
42	0	0	0	0	0	
43	0	0	0	0	0	
44	0	0	0	0	0	
45	0	0	0	0	0	
46	0	0	0	0	0	
47	0	0	0	0	0	
48	0	0	0	0	0	
49	0	0	0	0	0	
50	0	0	0	0	0	
51	0	0	0	0	0	
52	0	0	0	0	0	
53	0	0	0	0	0	



(Values expressed in 17.00kg equivalent cartons)



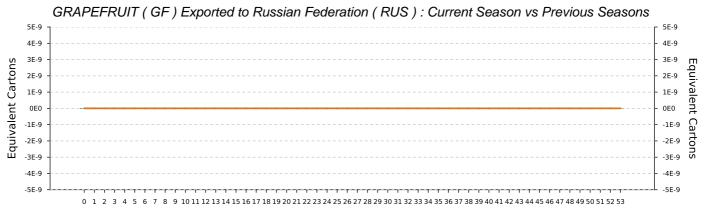
			Weeks			
	2025 - Cummulative	— 2024 - Cum	mulative — 202	3 - Cummulative	2025 🗾 2024	2023
Week	2025 - Current	2025 - Cummulative	2024 - Current	2024 - Cummulative	2023 - Current	2023 - Cummulai
0	0	0	0	0	0	
1	0	0	0	0	0	
2	0	0	0	0	0	
3	0	0	0	0	0	
4	0	0	0	0	0	
5	0	0	0	0	0	
7	0	0	0	0	0	
8	0	0	0	0	0	
8 9	0	0	0	0	0	
10	0	0	0 0	0	0	
11	0	0	0	0	0	
12	0	0	0	0	0	
13	0	0	0	0	0	
14	0	0	0	0	0	
15	0	0	0	0	0	
16	0	0	0	0	0	
17	0	0	0	0	0	
18	0	0	0	0	0	
19	0	0	0	0	0	
20	0	0	0	0	0	
21	0	0	0	0	0	
22	0	0	0	0	0	
23	0	0	0	0	0	
24	0	0	0	0	0	
25	0	0	0	0	0	
26	0	0	0	0	0	
27	0	0	0	0	0	
28	0	0	0	0	0	
29	0	0	0	0	0	
30 31	0	0	0	0	0	
31	0	0	0	0	0	
32	0	0	0	0	0	
34	0	0	0	0	0	
35	0	0	0	0	0	
36	0	0	0	0	0	
37	0	0	0	0	0	
38	0	0	0	0	0	
39	0	0	0	0	0	
40	0	0	0	0	0	
41	0	0	0	0	0	
42	0	0	0	0	0	
43	0	0	0	0	0	
44	0	0	0	0	0	
45	0	0	0	0	0	
46	0	0	0	0	0	
47						

Indemnity: Agri-hub shall take all reasonable precautions to ensure that any information and data provided by Agri-hub from its information sources are correct. Neither Agri-hub nor any of its directors, employees or information sources take any responsibility for action or losses that might occur as a result of the usage of this information.

0



(Values expressed in 17.00kg equivalent cartons)



Weeks	W	ee	ks
-------	---	----	----

— 2025 - Cummulative — 2024 - Cummulative —	2023 - Cummulative	2025	2024	2023
---	--------------------	------	------	------

Week	2025 - Current	2025 - Cummulative	2024 - Current	2024 - Cummulative	2023 - Current	2023 - Cummulative
0	0	0	0	0	0	(
1	0	0	0	0	0	(
2	0	0	0	0	0	(
3	0	0	0	0	0	(
4	0	0	0	0	0	(
5	0	0	0	0	0	(
6	0	0	0	0	0	(
7	0	0	0	0	0	(
8	0	0	0	0	0	(
9	0	0	0	0	0	(
10	0	0	0	0	0	(
11	0	0	0	0	0	(
12	0	0	0	0	0	(
13	0	0	0	0	0	(
14 15	0	0	0	0	0	(
15	0	0	0	0	0	(
16	0	0	0 0	0	0	
17	0	0	0	0	0	
19	0	0	0	0	0	
20	0	0	0	0	0	(
21	0	0	0	0	0	(
22	0	0	0	0	0	(
23	0	0	0	0	0	
24	0	0	0	0	0	(
25	0	0	0	0	0	(
26	0	0	0	0	0	C
27	0	0	0	0	0	C
28	0	0	0	0	0	0
29	0	0	0	0	0	6
30	0	0	0	0	0	
31	0	0	0	0	0	6
32	0	0	0	0	0	0
33	0	0	0	0	0	0
34	0	0	0	0	0	(
35	0	0	0	0	0	0
36 37	0	0	0	0	0	
37 38	0	0	0	0	0	
38	0	0	0 0	0	0	(
40	0	0	0	0	0	(
40	0	0	0	0	0	
42	0	0	0	0	0	
43	0	0	0	0	0	
44	0	0	0	0	0	
45	0	0	0	0	0	
46	0	0	0	0	0	
47	0	0	0	0	0	
48	0	0	0	0	0	(
49	0	0	0	0	0	(
50	0	0	0	0	0	(
51	0	0	0	0	0	(
52	0	0	0	0	0	(
53	0	0	0	0	0	

## **GRAPEFRUIT Grade P Dispatches by Export Region**

(with Historical Data)

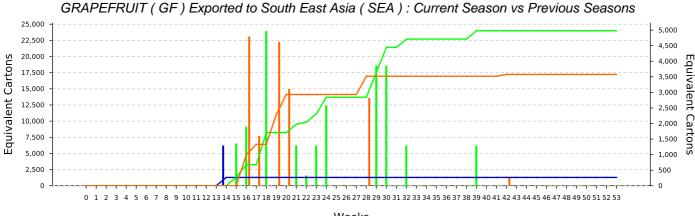
agrihub

(Values expressed in 17.00kg equivalent cartons)

Citrus

Growers Association

Grower levies working for you



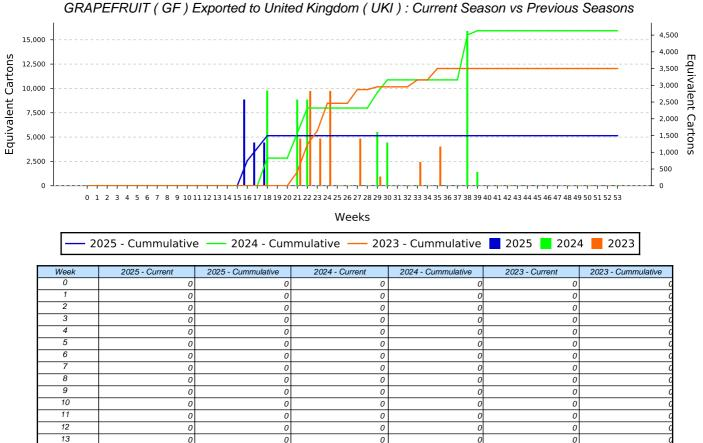
Weeks

Week	2025 - Current	2025 - Cummulative	2024 - Current	2024 - Cummulative	2023 - Current	2023 - Cummulative
0	2025 - Current 0	2025 - Cummulative 0	2024 - Current 0	2024 - Cummulative 0	2023 - Current 0	
1	0	0	0	0	0	· · · · · · · · · · · · · · · · · · ·
2	0	0	0	0	0	(
3	0	0	0	0	0	
4	0	0	0	0	0	
5	0	0	0	0	0	
6	0	0	0	0	0	
7	0	0	0	0	0	(
8	0	0	0	0	0	(
9	0	0	0	0	0	
10	0	0	0	0	0	
11	0	0	0	0	0	
12	0	0	0	0	0	
13	0	0	0	0	0	
14	1,286	1,286	0	0	0	
15	0	1,286	1,352	1,352	0	
16	0	1,286	1,903	3,255	4.800	4,80
17	0	1,286	0	3,255	1,600	6,40
18	0	1,286	4,979	8,234	0	6,400
19	0	1,286	0	8,234	4,622	11,022
20	0	1,286	0	8,234	3,106	14,128
21	0	1,286	1,286	9,520	0	14,128
22	0	1,286	321	9,841	0	14,128
23	0	1,286	1,286	11,127	0	14,128
24	0	1,286	2,571	13,698	0	14,128
25	0	1,286	0	13,698	0	14,128
26	0	1,286	0	13,698	0	14,128
27	0	1,286	0	13,698	0	14,128
28	0	1,286	0	13,698	2,824	16,952
29	0	1,286	3,857	17,555	0	16,95
30	0	1,286	3,857	21,413	0	16,95
31	0	1,286	0	21,413	0	16,95
32	0	1,286	1,286	22,698	0	16,952
33	0	1,286	0	22,698	0	16,952
34	0	1,286	0	22,698	0	16,952
35	0	1,286	0	22,698	0	16,952
36	0	1,286	0	22,698	0	16,952
37	0	1,286	0	22,698	0	16,952
38	0	1,286	0	22,698	0	16,952
39	0	1,286	1,286	23,984	0	16,952
40	0	1,286	0	23,984	0	16,952
41	0	1,286	0	23,984	0	16,952
42	0	1,286	0	23,984	278	17,229
43	0	1,286	0	23,984	0	17,229
44	0	1,286	0	23,984	0	17,229
45	0	1,286	0	23,984	0	17,229
46	0	1,286	0	23,984	0	17,229
47	0	1,286	0	23,984	0	17,229
48	0	1,286	0	23,984	0	17,229
49	0	1,286	0	23,984	0	17,229
50	0	1,286	0	23,984	0	17,229
51	0	1,286	0	23,984	0	17,229
52	0	1,286	0	23,984	0	17,229
53	0	1,286	0	23,984	0	17,229





(Values expressed in 17.00kg equivalent cartons)

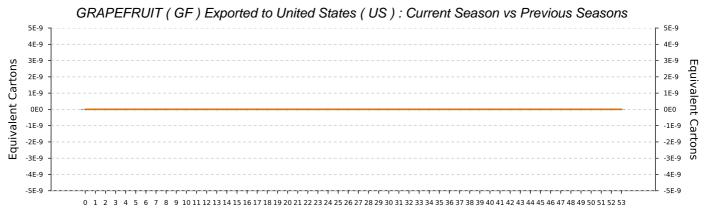


9	0	0	0	0	0	q
10	0	0	0	0	0	C
11	0	0	0	0	0	C
12	0	0	0	0	0	C
13	0	0	0	0	0	C
14	0	0	0	0	0	C
15	0	0	0	0	0	C
16	2,571	2,571	0	0	0	C
17	1,286	3,857	0	0	0	C
18	1,286	5,143	2,842	2,842	0	C
19	0	5,143	0	2,842	0	C
20	0	5,143	0	2,842	0	C
21	0	-, -	2,571	5,413	1,412	1,412
22	0	5,143	2,571	7,985	2,824	4,235
23	0	5,143	0	7,985	1,412	5,647
24	0	5,143	0	7,985	2,824	8,471
25	0	5,143	0	7,985	0	8,471
26	0	5,143	0	7,985	0	8,471
27	0	5,143	0	7,985	1,412	9,882
28	0	5,143	0	7,985	0	9,882
29	0	,	1,607	9,592	282	10,165
30	0	5,143	1,286	10,878	0	10,165
31	0	5,143	0	10,878	0	10,165
32	0	5,143	0	10,878	0	10,165
33	0	5,143	0	10,878	706	10,871
34	0	5,143	0	10,878	0	10,871
35	0	,	0	10,878	1,176	12,047
36	0	5,143	0	10,878	0	12,047
37	0	5,143	0	10,878	0	12,047
38	0	-, -	4,629	15,506	0	12,047
39	0		418	15,924	0	12,047
40	0	,	0	15,924	0	12,047
41	0	,	0	15,924	0	12,047
42	0	5,143	0	15,924	0	12,047
43	0	5,143	0	15,924	0	12,047
44	0	,	0	15,924	0	12,047
45	0	,	0	15,924	0	12,047
46	0	,	0	15,924	0	12,047
47	0	5,143	0	15,924	0	12,047
48	0	,	0	15,924	0	12,047
49	0	,	0	15,924	0	12,047
50	0	5,143	0	15,924	0	12,047
51	0	,	0	15,924	0	12,047
52	0		0	15,924	0	12,047
53	0	5,143	0	15,924	0	12,047

Indemnity:



(Values expressed in 17.00kg equivalent cartons)



2025 - Cummulative 2024 - Cummulative 2023 - Cummulative 📃 2025 📘 2024 📕 202
--

Week	2025 - Current	2025 - Cummulative	2024 - Current	2024 - Cummulative	2023 - Current	2023 - Cummulative
0	0	0	0	0	0	(
1	0	0	0	0	0	
2	0	0	0	0	0	
3	0	0	0	0	0	
4	0	0	0	0	0	
5	0	0	0	0	0	
6	0	0	0	0	0	
7	0	0	0	0	0	
8	0	0	0	0	0	
9	0	0	0	0	0	
10	0	0	0	0	0	
11	0	0	0	0	0	
12	0	0	0	0	0	
13	0	0	0	0	0	
14	0	0	0	0	0	
15	0	0	0	0	0	
16	0	0	0	0	0	
17	0	0	0	0	0	
18	0	0	0	0	0	
19	0	0	0	0	0	
20	0	0	0	0	0	
21	0	0	0	0	0	
22	0	0	0	0	0	
23	0	0	0	0	0	
24	0	0	0	0	0	
25	0	0	0	0	0	
26	0	0	0	0	0	
20	0	0		0	0	
28	0	0	0	0	0	
29	0	0	0	0	0	
30	0	0	0	0	0	
31	0	0	0	0	0	
32	0	0	0	0	0	
33	0	0	0	0	0	
34	0	0	0	0	0	
35	0	0	0	0	0	
36	0	0	0	0		
30	0	0	0	0	0	
37	0	0	0	0	0	
39	0		0	0		
40	0	0	0	0	0	
40	0			0		
41		0	0		0	
42	0	0	0	0	0	
43	0	0	0	0	0	
44 45	0	0	0	0	0	
	0	0	0	0	0	
46 47	0	0	0	0	0	
	0	0	0	0	0	
48	0	0	0	0	0	
49	0	0	0	0	0	
50	0	0	0	0	0	
51	0	0	0	0	0	
52	0	0	0	0	0	
53	0	0	0	0	0	





(Values expressed in 17.00kg equivalent cartons)

# Glossary of Key Terms

### Actual Cartons (ActCtn)

• Number of cartons that are on a pallet as provided by data source. (The number cartons can differ depending on the pack type code e.g. J60B has 2 cartons, and A15C has 80 cartons)

#### Country of Origin

• Reports are based on South African exports only. The country of origin code in the data source is ZA.

### Equivalent Cartons (EqvCtns)

- The net mass provided by the data source, divided by the standard mass as per commodity.
- Nett mass is validated to be within certain tolerance based on pack type codes. e.g. Grapes standard mass is 4.5 kg where the Oranges are 15kg and Grapefruit is at 17kg

#### Pallet Quantity (Plt\_Qty)

• The Pallet Quantity provided by data source. No distinction is made between pallet types

#### Port Of Loading (POL)

Port of Loading

#### Shipped Date

- Shipped date is the sail date from the Port of Loading for the vessel.
- Pomefruit & Stonefruit Shipped Date / Export Week is the date of the last South African port of loading
- (Initially the shipped date is received from the data source.
   The vessel sail date is updated according to Marine traffic and Transnet to use the actual shipped dates )

#### Shipped\_week

- The week of the year, starting on a Monday, derived from the shipped date.
- Pome and Stone fruit use Shipped\_week\_za in this field.

#### Shipped\_week\_pol

• The week of the year, starting on a Monday, derived from the shipped date when the vessel left the port.

#### Shipped\_week\_za

• The week of the year, starting on a Monday, derived from the shipped date when the vessel left the last South African POL. (NOT the port the container was loaded in)

Indemnity:

Agri-hub shall take all reasonable precautions to ensure that any information and data provided by Agri-hub from its information sources are correct. Neither Agri-hub nor any of its directors, employees or information sources take any responsibility for action or losses that might occur as a result of the usage of this information.



(Values expressed in 17.00kg equivalent cartons)



# Glossary of Key Terms

Year To Date (YTD)

Year To Date (YTD) Data for the current season. The season dates are managed on commodity level. •