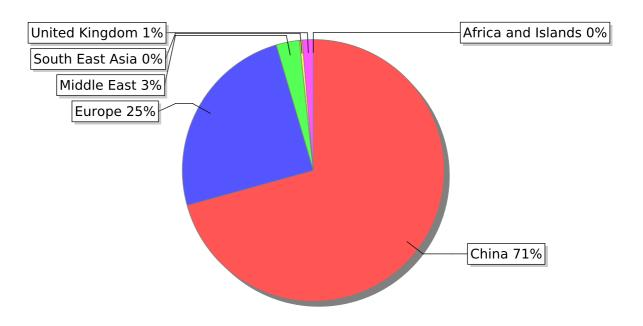
(with Historical Data)

(Values expressed in 17.00kg equivalent cartons)

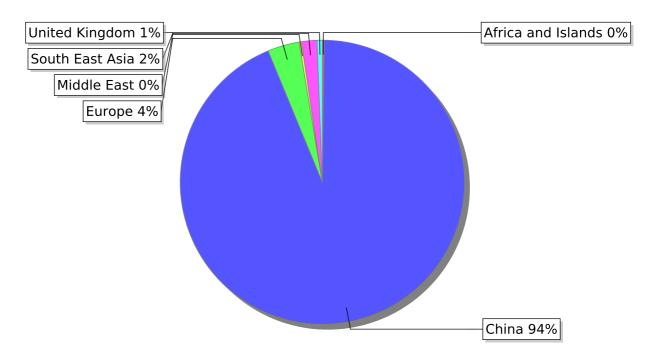


GRAPEFRUIT (GF): Current Season vs Previous Season

Current Season (2025) (YTD)



Previous Season (2024) (YTD)



Indemnity:

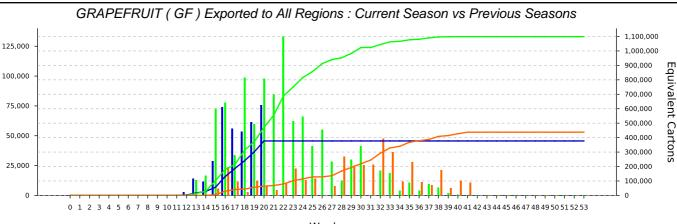
Equivalent Cartons

GRAPEFRUIT Grade P Dispatches by Export Region

(with Historical Data)

(Values expressed in 17.00kg equivalent cartons)





Weeks 2025 - cummulative 2024 - cummulative 2023 - cummulative **2**025 2024 2023

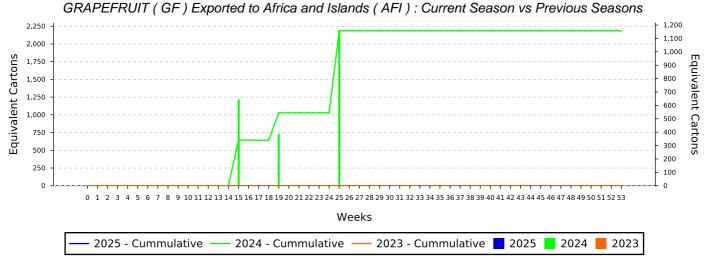
Week 0 1 2 3 4 5	2025 - Current 0 0 0	2025 - Cummulative 0 0	2024 - Current 0	2024 - Cummulative	2023 - Current 0	2023 - Cummulative
2 3 4	0	0				
3 4	0		0	0	0	(
4		0	0	0	0	(
	0	0	0	0	0	(
5	0	0	0	0	0	(
	0	0	0	0	0	(
6	0	0	0	0	0	
7	0	0	0	0	0	
8	0	0	0	0	0	
9	0	0	0	0	0	
10	0	0	0	0	0	
11	0	0	0	0	0	
12	2,571	2,571	0	0	0	
13	14,143	16,714	12,857	12,857	0	
14	11,571	28,286	16,714	29,572	0	
15	28,607	56,893	72,843	102,414	5,845	5,84
16	73,929	130,822	77,840	180,254	23,594	29,43
17	55,864	186,686	33,863	214,118	11,620	41,05
18	53,389	240,076	98,783	312,900	2,689	43,74
19	61,425	301,501	59,657	372,558	12,425	56,17
20	75,472	376,972	97,879	470,437	7,878	64,05
21	0	376,972	84,279	554,716	4,565	68,61
22	0	376,972	133,042	687,758	10,351	78,96
23	0	376,972	62,100	749,858	22,438	101,40
24	0	376,972	65,861	815,719	12,945	114,34
25	0	376,972	41,272	856,991	14,047	128,39
26	0	376,972	55,029	912,019	0	128,39
27	0	376,972	28,093	940,112	7,842	136,23
28	0	376,972	12,407	952,519	32,282	168,52
29	0	376,972	29,893	982,412	25,059	193,57
30	0	376,972	41,143	1,023,555	25,318	218,89
31	0	376,972	0	1,023,555	25,835	244,73
32	0	376,972	20,571	1,044,127	47,694	292,42
33	0	376,972	18,514	1,062,641	36,231	328,65
34	0	376,972	3,857	1,066,498	11,459	340,11
35	0	376,972	10,479	1,076,977	27,694	367,81
36	0	376,972	3,857	1,080,834	10,995	378,80
37	0	376,972	9,257	1,090,091	8,424	387,22
38	0	376,972	6,429	1,096,520	21,062	408,29
39	0	376,972	1,704	1,098,223	5,937	414,22
40	0	376,972	771	1,098,995	12,424	426,65
41	0	376,972	0	1,098,995	10,883	437,53
42	0	376,972	0	1,098,995	278	437,81
43	0	376,972	0	1,098,995	0	437,81
44	0	376,972	0	1,098,995	0	437,81
45	0	376,972	0	1,098,995	0	437,81
46	0	376,972	0	1,098,995	0	437,81
47	0	376,972	0	1,098,995	0	437,81
48	0	376,972	0	1,098,995	0	437,81
49	0	376,972	0	1,098,995	0	437,81
50	0	376,972	0	1,098,995	0	437,81
51	0	376,972	0	1,098,995	0	437,81
52	0	376,972	0	1,098,995	0	437,81
53	0	376,972	0	1,098,995	0	437,81

GRAPEFRUIT Grade P Dispatches by Export Region

(with Historical Data)

(Values expressed in 17.00kg equivalent cartons)





Week	2025 - Current	2025 - Cummulative	2024 - Current	2024 - Cummulative	2023 - Current	2023 - Cummulative
0	2025 - Current 0	2025 - Currimulative 0	2024 - Current 0	2024 - Curimulative 0		2020 - Garrinalative
1	0	0	0	0		
2	0	0	0	0	0	(
3	0	0	0	0		
4	0	0	0	0	0	(
5	0	0	0	0	0	(
6	0	0	0	0	0	(
7	0	0	0	0	0	(
8	0	0	0	0	0	(
9	0	0	0	0		(
10	0	0	0	0	0	(
11	0	0	0	0	0	(
12	0	0	0	0	0	(
13	0	0	0	0	0	(
14	0	0	0	0	0	(
15	0	0	643	643	0	(
16 17	0	0	0	643	0	(
17	0	0	0	643	0	(
19	0	0	0 386	643 1,029	0	(
20	0	0	0	1,029	0	(
21	0	0	0	1,029	0	(
22	0	0	0	1,029	0	(
23	0	0	0	1,029	0	-
24	0	0	0	1,029	0	(
25	0	0	1,157	2,186	0	(
26	0	0	0	2,186	0	(
27	0	0	0	2,186	0	(
28	0	0	0	2,186	0	(
29	0	0	0	2,186	0	(
30	0	0	0	2,186	0	(
31	0	0	0	2,186	0	(
32	0	0	0	2,186	0	(
33	0	0	0	2,186	0	(
34	0	0	0	2,186	0	(
35	0	0	0	2,186	0	(
36	0	0	0	2,186	0	(
37	0	0	0	2,186	0	(
38	0	0	0	2,186	0	(
39	0	0	0	2,186	0	(
40 41	0	0	0	2,186	0	(
41 42	0	0	0	2,186	0	(
42	0	0	0	2,186	0	
43	0	0	0	2,186 2,186	0	
45	0	0	0	2,186	0	
46	0	0	0	2,186	0	
47	0	0	0	2,186	0	,
48	0	0	0	2,186	0	
49	0	0	0	2,186	0	1
50	0	0	0	2,186	0	1
51	0	0	0	2,186	0	1
52	0	0	0	2,186	0	
53	0	0	0	2,186	0	(

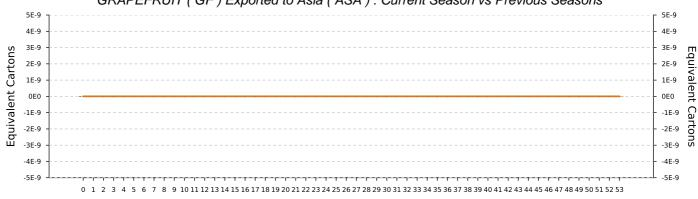
(with Historical Data)

GRAPEFRUIT Grade P Dispatches by Export Region

(Values expressed in 17.00kg equivalent cartons)



GRAPEFRUIT (GF) Exported to Asia (ASA): Current Season vs Previous Seasons



—— 2025 - Cummulative —— 2024 - Cummulative —— 2023 - Cummulative 📘 2025 📘 2024 📘 2023
--

Week	2025 - Current	2025 - Cummulative	2024 - Current	2024 - Cummulative	2023 - Current	2023 - Cummulative
0 0	2025 - Current 0	2025 - Cummulative	2024 - Current 0	2024 - Currimulative		2023 - Gariinulaave
1	0	0	0	0		
2	0	0	0	0		
3	0	0	0	0		
4	0	0	0	0		
5	0	0	0	0		
6	0	0	0	0		
7	0	0	0	0		
8	0	0	0	0		
9	0	0	0	0		
10	0	0	0	0		
11	0	0	0	0		
12	0	0	0	0		
13	0	0	0	0		
14	0	0	0	0		
15	0	0	0	0		
16	0	0	0	0		
17	0	0	0	0		
18	0	0	0	0		
19	0	0	0	0		
20	0	0	0	0		
21	0	0	0	0		
22	0	0	0	0		
23	0	0	0	0		
24	0	0	0	0		
25	0	0	0	0		
26	0	0	0	0		
27	0	0	0	0		
28	0	0	0	0		
29	0	0	0	0		
30	0	0	0	0		
31	0	0	0	0		
32	0	0	0	0		
33	0	0	0	0		
34	0	0	0	0		
35	0	0	0	0		
36	0	0	0	0		
37	0	0	0	0		
38	0	0	0	0		
39	0	0	0	О		
40	0	0	0	C		
41	0	0	0	C	0	
42	0	0	0	C		
43	0	0	0	0	0	
44	0	0	0	C	0	
45	0	0	0	0	0	
46	0	0	0	O	0	
47	0	0	0	O	0	
48	0	0	0	O		
49	0	0	0	О	0	
50	0	0	0	О	0	
51	0	0	0	0		
52	0	0	0	0		
53	0	0	0	0		

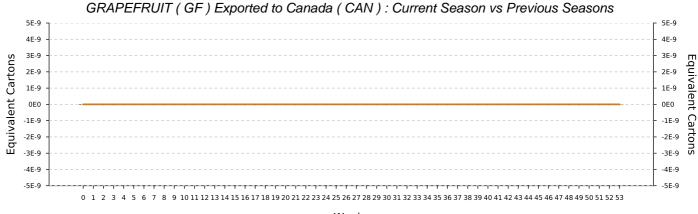
(with Historical Data)

2025 - Cummulative

GRAPEFRUIT Grade P Dispatches by Export Region

(Values expressed in 17.00kg equivalent cartons)





2024 - Cummulative 2023 - Cummulative 2025 2024

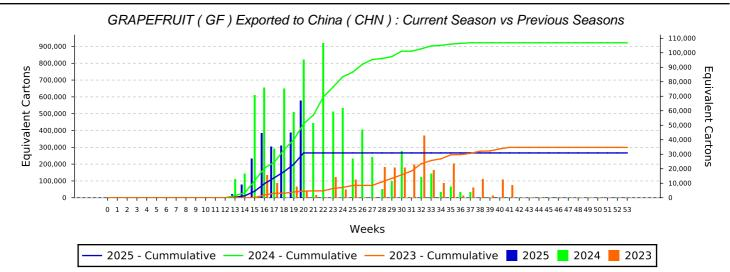
Week	2025 - Current	2025 - Cummulative	2024 - Current	2024 - Cummulative	2023 - Current	2023 - Cummulative
0	0	0	0	0		(
1	0	0	0	0	0	
2	0	0	0	0	0	
3	0	0	0	0	0	
4	0	0	0	0	0	
5	0	0	0	0	0	
6	0	0	0	0	0	
7	0	0	0	0	0	
8	0	0	0	0	0	
9	0	0	0	0	0	
10	0	0	0	0	0	
11	0	0	0	0	0	
12	0	0	0	0	0	
13	0	0	0	0	0	
14	0	0	0	0	0	
15	0	0	0	0		
16	0	0	0	0		
17	0	0	0	0		
18	0	0	0	0		
19	0	0	0	0		
20	0	0	0	0		
21	0	0	0	0		-
22	0	0	0	0		-
23	0	0	0	0		-
24	0	0	0	0		-
25	0	0	0	0		
26	0	0	0	0		
27	0	0	0	0		
28	0	0	0	0		
29	0	0	0	0		
30	0	0	0	0		-
31	0	0	0	0		
32	0	0	0	0		
33	0	0	0	0		
34	0	0	0	0		
35	0	0	0	0		
36	0	0	0	0		
37 38	0	0	0	0		
38	0	0	0	0		
40	0	0	0	0		
40	0	0	0	0		
42	0	0	0	0	0	
43	0	0	0	0		
43	0	0	0			
45	0	0	0	0		
46	0	0	0	0		
47	0	0	0	0		
48	0	0	0	0		
49	0	0	0	0		
50	0	0	0	0		
51	0	0	0	0		
52	0	0	0	0		
53	0	0	0	0		
55	0	Ü	0	0	l 0	

GRAPEFRUIT Grade P Dispatches by Export Region

(with Historical Data)

(Values expressed in 17.00kg equivalent cartons)





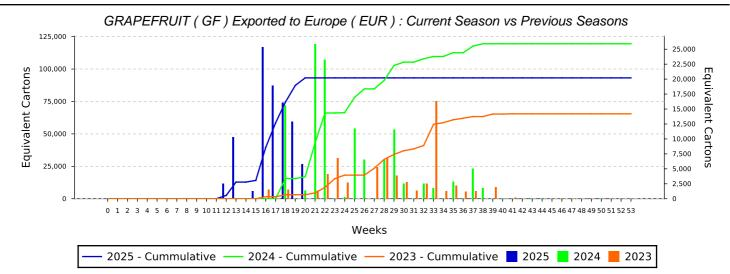
Week	2025 - Current	2025 - Cummulative	2024 - Current	2024 - Cummulative	2023 - Current	2023 - Cummulative
0	0	0	0	0	0	q
1	0	0	0	0	0	q
2	0	0	0	0	0	q
3	0	0	0	0	0	q
4	0	0	0	0	0	C
5	0	0	0	0	0	Q
6	0	0	0	0	0	Q
7	0	0	0	0	0	C
8	0	0	0	0	0	C
9	0	0	0	0	0	C
10	0	0	0	0	0	C
11	0	0	0	0	0	C
12	0	0	0	0	0	C
13	2,571	2,571	12,857	12,857	0	C
14	9,000	11,571	16,714	29,572	0	С
15	27,000	38,572	70,848	100,419	974	974
16	44,743	83,315	75,937	176,356	15,617	16,591
17	35,357	118,672	33,863	210,220	10,020	26,611
18	36,000	154,672	75,373	285,592	0	26,611
19	44,839	199,511	59,272	344,864	7,802	34,414
20	67,018	266,529	95,244	440,108	4,772	39,185
21	0	266,529	51,557	491,665	1,741	40,926
22	0	266,529	106,878	598,543	113	41,039
23	0	266,529	59,529	658,071	14,202	55,242
24	0	266,529	61,747	719,818	5,792	61,034
25	0	266,529	27,064	746,882	12,424	73,457
26	0	266,529	47,186	794,068	, 0	73,457
27	0	266,529	28,093	822,161	0	73,457
28	0	266,529	5,914	828,075	21,035	94,493
29	0	266,529	11,571	839,647	20,894	115,387
30	0	266,529	32,143	871,790	20,894	136,281
31	0	266,529	0	871,790	22,824	159,104
32	0	266,529	14,143	885,933	43,059	202,163
33	0	266,529	16,714	902,647	19,200	221,363
34	0	266,529	3,857	906,504	10,165	231,528
35	0	266,529	7,586	914,090	23,718	255,246
36	0	266,529	3,857	917,947	1,553	256,799
37	0	266,529	3,857	921,804	7,059	263,857
38	0	266,529	0,007	921,804	12,933	276,790
39	0	266,529	0	921,804	1,553	278,343
40	0	266,529	0	921,804	12,424	290,766
41	0	266,529	0	921,804	8,756	299,522
42	0	266,529	0	921,804	0,700	299,522
43	0	266,529	0	921,804	0	299,522
44	0	266,529	0	921,804	0	299,522
45	0	266,529	0	921,804	0	299,522
46	0	266,529	0	921,804	0	299,522
47	0	266,529	0	921,804	0	299,522
48	0	266,529	0	921,804	0	299,522
49	0	266,529	0	921,804	0	299,522
50	0	266,529	0	921,804	0	299,522
51	0	266,529	0	921,804	0	299,522
52	0	266,529	0	921,804	0	299,522
53	0	266,529	0	921,804	0	299,522
	0	200,529	0	921,804	0	299,522

GRAPEFRUIT Grade P Dispatches by Export Region

(with Historical Data)

(Values expressed in 17.00kg equivalent cartons)





Week	2025 - Current	2025 - Cummulative	2024 - Current	2024 - Cummulative	2023 - Current	2023 - Cummulative
0	0	0	0	0	0	(
1	0	0	0	0	0	(
2	0	0	0	0	0	(
3	0	0	0	0	0	(
4	0	0	0	0	0	
5	0	0	0	0	0	
6	0	0	0	0	0	
7	0	0	0	0	0	
8	0	0	0	0	0	
9	0	0	0	0	0	
10	0	0	0	0	0	
11	0	0	0	0	0	
12	2,571	2,571	0	0	0	
13	10,286	12,857	0	0	0	
14	0	12,857	0	0	0	(
15	1,286	14,143	0	0	0	(
16	25,329	39,472	0	0	1,553	1,55.
17	18,900	58,372	0	0	0	1,55
18	16,104	74,475	15,589	15,589	1,553	3,10
19	12,921	87,397	0	15,589	0	3,10
20	5,786	93,182	1,350	16,939	0	3,10
21	0	93,182	25,907	42,847	1,412	4,51
22	0	93,182	23,271	66,118	4,167	8,68
23	0	93,182	0	66,118	6,824	15,50
24	0	93,182	257	66,375	2,706	18,21
25	0	93,182	11,764	78,139	0	18,21
26	0	93,182	6,557	84,697	0	18,21
27	0	93,182	0	84,697	5,294	23,508
28	0	93,182	6,493	91,190	6,824	30,33
29	0	93,182	11,571	102,761	3,882	34,21
30	0	93,182	2,571	105,332	2,824	37,03
31	0	93,182	0	105,332	1,412	38,44
32	0	93,182	2,571	107,904	2,588	41,03
33	0	93, 182	1,800	109,704	16,325	57,36
34	0	93,182	0	109,704	1,294	58,65
35	0	93,182	2,893	112,597	2,224	60,88
36	0	93,182	0	112,597	1,183	62,06
37	0	93,182	5,079	117,675	1,294	63,35
38	0	93, 182	1,800	119,475	0	63,35
39	0	93, 182	0	119,475	1,942	65,30
40	0	93, 182	0	119,475	0	65,30
41	0	93,182	0	119,475	179	65,47
42	0	93,182	0	119,475	0	65,47
43	0	93,182	0	119,475	0	65,47
44	0	93,182	0	119,475	0	65,47
45	0	93, 182	0	119,475	0	65,47
46	0	93, 182	0	119,475	0	65,47
47	0	93,182	0	119,475	0	65,47
48	0	93,182	0	119,475	0	65,47
49	0	93,182	0	119,475	0	65,47
50	0	93,182	0	119,475	0	65,47
51	0	93,182	0	119,475	0	65,47
52	0	93, 182	0	119,475	0	65,47
53	0	93, 182	0	119,475	0	65,47

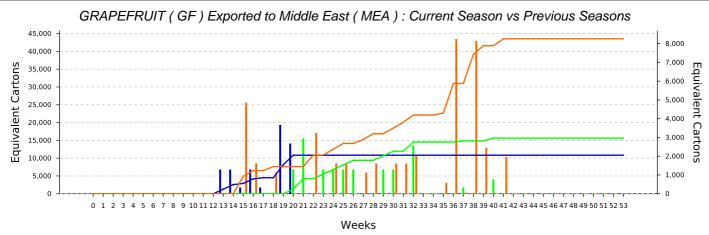
Indemnity:

GRAPEFRUIT Grade P Dispatches by Export Region

(with Historical Data)

(Values expressed in 17.00kg equivalent cartons)





2	025 - Cummulativ	e — 2024 - Cun	nmulative — 2	023 - Cummulative	2025	2024	2023

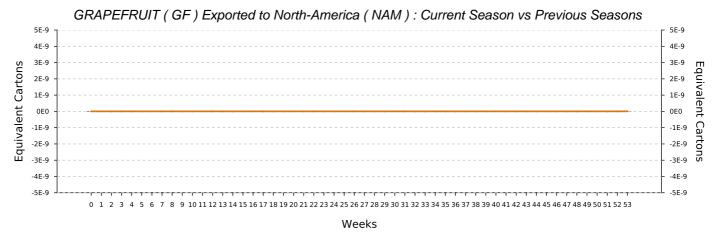
Week	2025 - Current	2025 - Cummulative	2024 - Current	2024 - Cummulative	2023 - Current	2023 - Cummulative
0	0	0	0	0	0	(
1	0	0	0	0	0	(
2	0	0	0	0	0	(
3	0	0	0	0	0	(
4	0	0	0	0	0	(
5	0	0	0	0	0	(
6	0	0	0	0	0	(
7	0	0	0	0	0	
8	0	0	0	0	0	(
9	0	0	0	0	0	(
10	0	0	0	0	0	(
11	0	0	0	0	0	(
12	0	0	0	0	0	(
13	1,286	1,286	0	0	0	(
14	1,286	2,571	0	0	0	(
15	321	2,893	0	0	4,871	4,87
16	1,286	4,179	0	0	1,624	6,49
17	321	4,500	0	0	0	6,49
18	0	4,500	0	0	1,136	7,63
19	3,664	8,164	0	0	0	7,63
20	2,668	10,832	1,286	1,286	0	7,63
21	0	10,832	2,957	4,243	0	7,63
22	0	10,832	0	4,243	3,247	10,87
23	0	10,832	1,286	5,529	0	10,87
24	0	10,832	1,286	6,814	1,624	12,50
25	0	10,832	1,286	8,100	1,624	14,12
26	0	10,832	1,286	9,386	0	14,12
27	0	10,832	0	9,386	1,136	15,26
28	0	10,832	0	9,386	1,600	16,86
29	0	10,832	1,286	10,671	0	16,86
30	0	10,832	1,286	11,957	1,600	18,46
31	0	10,832	0	11,957	1,600	20,06
32	0	10,832	2,571	14,529	2,047	22,10
33	0	10,832	0	14,529	0	22,10
34	0	10,832	0	14,529	0	22,10
35	0	10,832	0	14,529	576	22,68
36	0	10,832	0	14,529	8,259	30,94
37	0	10,832	321	14,850	71	31,01-
38	0	10,832	0	14,850	8,129	39,14
39	0	10,832	0	14,850	2,442	41,58
40	0	10,832	771	15,621	0	41,58
41	0	10,832	0	15,621	1,948	43,53
42	0	10,832	0	15,621	0	43,53
43	0	10,832	0	15,621	0	43,53
44	0	10,832	0	15,621	0	43,53
45	0	10,832	0	15,621	0	43,53
46	0	10,832	0	15,621	0	43,53
47	0	10,832	0	15,621	0	43,53
48	0	10,832	0	15,621	0	43,53
49	0	10,832	0	15,621	0	43,53
50	0	10,832	0	15,621	0	43,53
51	0	10,832	0	15,621	0	43,53
52	0	10,832	0	15,621	0	43,53
53	0	10,832	0	15,621	0	43,53

GRAPEFRUIT Grade P Dispatches by Export Region

(with Historical Data)

(Values expressed in 17.00kg equivalent cartons)





	— 2025 - Cummulative — 2024 - Cummulative — 2023 - Cummulative	2025	2024	2023
--	--	------	------	------

Week	2025 - Current	2025 - Cummulative	2024 - Current	2024 - Cummulative	2023 - Current	2023 - Cummulative
0	0	0	0	0	0	C
1	0	0	0	0	0	C
2	0	0	0	0	0	C
3	0	0	0	0	0	C
4	0	0	0	0	0	C
5	0	0	0	0	0	C
6	0	0	0	0	0	C
7	0	0	0	0	0	C
8	0	0	0	0	0	C
9	0	0	0	0	0	C
10	0	0	0	0	0	C
11	0	0	0	0	0	C
12	0	0	0	0	0	C
13	0	0	0	0	0	C
14	0	0	0	0	0	C
15	0	0	0	0	0	C
16	0	0	0	0	0	C
17	0	0	0	0	0	C
18	0	0	0	0	0	C
19	0	0	0	0	0	C
20	0	0	0	0	0	C
21	0	0	0	0	0	C
22	0	0	0	0	0	C
23	0	0	0	0	0	C
24	0	0	0	0	0	(
25	0	0	0	0	0	(
26	0	0	0	0		(
27	0	0	0	0		(
28	0	0	0	0	0	(
29	0	0	0	0		(
30	0	0	0	0	0	(
31	0	0	0	0	0	(
32	0	0	0	0		(
33	0	0	0	0	0	C
34	0	0	0	0	0	(
35	0	0	0	0		(
36	0	0	0	0	0	(
37	0	0	0	0		C
38	0	0	0	0		C
39	0	0	0	0		C
40	0	0	0	0		C
41	0	0	0	0		(
42	0	0	0	0		(
43	0	0	0	0		(
44	0	0	0	0		(
45	0	0	0	0		(
46	0	0	0	0		(
47	0	0	0	0		(
48	0	0	0	0		(
49	0	0	0	0		(
50	0	0	0	0		(
51	0	0	0	0		(
52	0	0	0	0		
53	0	0	0	0		

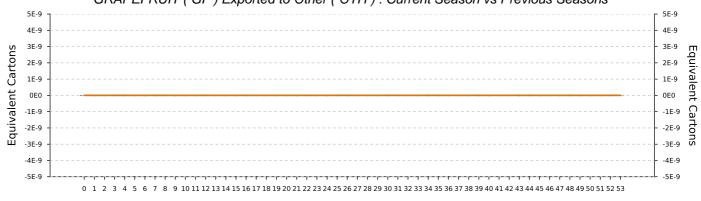
(with Historical Data)

GRAPEFRUIT Grade P Dispatches by Export Region

(Values expressed in 17.00kg equivalent cartons)



GRAPEFRUIT (GF) Exported to Other (OTH): Current Season vs Previous Seasons



—— 2025 - Cummulative —— 2024 - Cummulative —— 2023 - Cummulative 📘 2025 📘 2024 📘 2023
--

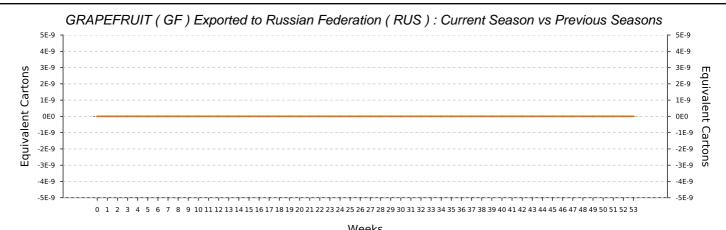
Week	2025 - Current	2025 - Cummulative	2024 - Current	2024 - Cummulative	2023 - Current	2023 - Cummulative
0	0	0	0	0	0	O
1	0	0	0	0	0	C
2	0	0	0	0	0	C
3	0	0	0	0	0	С
4	0	0	0	0	0	С
5	0	0	0	0	0	С
6	0	0	0	0	0	С
7	0	0	0	0	0	С
8	0	0	0	0	0	C
9	0	0	0	0	0	C
10	0	0	0	0	0	C
11	0	0	0	0	0	C
12	0	0	0	0	0	C
13	0	0	0	0	0	C
14	0	0	0	0	0	С
15	0	0	0	0	0	С
16	0	0	0	0	0	C
17	0	0	0	0	0	C
18	0	0	0	0	0	C
19	0	0	0	0	0	C
20	0	0	0	0	0	C
21	0	0	0	0	0	C
22	0	0	0	0	0	C
23	0	0	0	0	0	C
24	0	0	0	0	0	C
25	0	0	0	0	0	C
26	0	0	0	0	0	C
27	0	0	0	0	0	C
28	0	0	0	0	0	C
29	0	0	0	0	0	C
30	0	0	0	0	0	C
31	0	0	0	0	0	C
32	0	0	0	0	0	C
33	0	0	0	0	0	C
34	0	0	0	0	0	C
35	0	0	0	0	0	C
36	0	0	0	0	0	C
37	0	0	0	0	0	C
38	0	0	0	0	0	C
39	0	0	0	0	0	C
40	0	0	0	0	0	C
41	0	0	0	0	0	C
42	0	0	0	0	0	C
43	0	0	0	0	0	C
44	0	0	0	0	0	C
45	0	0	0	0	0	C
46	0	0	0	0	0	C
47	0	0	0	0	0	C
48	0	0	0	0	0	C
49	0	0	0	0	0	C
50	0	0	0	0	0	C
51	0	0	0	0	0	C
52	0	0	0	0	0	C
53	0	0	0	0	0	

GRAPEFRUIT Grade P Dispatches by Export Region

(with Historical Data) (Values expressed in 17.00kg equivalent cartons)



0



	20	025 - Cummulative	e — 2024 - Cum	nmulative — 202	23 - Cummulative	2025 2024	4 2023
I	Week	2025 - Current	2025 - Cummulative	2024 - Current	2024 - Cummulative	2023 - Current	2023 - Cummula
	0	0	0	0	0	0	
	1	0	0	0	0	0	
	2	0	0	0	0	0	
	3	0	0	0	0	0	
	4	0	0	0	0	0	

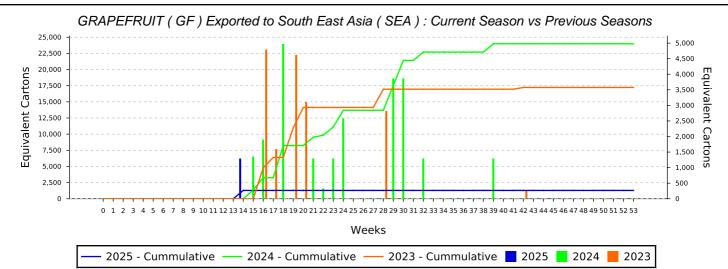
7	0	0	0	(0] 9
8	0	0	0	C	0	q
9	0	0	0	C	0	q
10	0	0	0	C	0	q
11	0	0	0	C	0	q
12	0	0	0	C	0	d
13	0	0	0	C	0	d
14	0	0	0	C	0	d
15	0	0	0	C	0	d
16	0	0	0	C	0	d
17	0	0	0	C	0	q
18	0	0	0	C	0	q
19	0	0	0	C	0	d
20	0	0	0	C	0	q
21	0	0	0	C	0	q
22	0	0	0	C	0	q
23	0	0	0	C	0	q
24	0	0	0	C	0	q
25	0	0	0	C	0	q
26	0	0	0	C	0	q
27	0	0	0	C	0	q
28	0	0	0	C	0	q
29	0	0	0	C	0	q
30	0	0	0	C		
31	0	0	0	C		
32	0	0	0	C		
33	0	0	0	C		
34	0	0	0	C		
35	0	0	0	C		
36	0	0	0	C		
37	0	0	0	C		
38	0	0	0	C		
39	0	0	0	C		
40	0	0	0	С		
41	0	0	0	С		
42	0	0	0	С		
43	0	0	0	С		
44	0	0	0	C		
45	0	0	0	C		
46	0	0	0	C		
47 48	0	0	0	C		
48	0	0	0	0		
50	0	0	0	0		
50	0	0	0	0		
52	0	0	0	0		
53	0	0	0	0		
03	1 0	1 0	I 0	C	η O	1 9

GRAPEFRUIT Grade P Dispatches by Export Region

(with Historical Data)

(Values expressed in 17.00kg equivalent cartons)





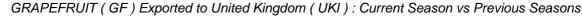
Week	2025 - Current	2025 - Cummulative	2024 - Current	2024 - Cummulative	2023 - Current	2023 - Cummulative
0	2025 - Current 0	2025 - Cummulative	2024 - Current 0	2024 - Cummulative	2023 - Current 0	2020 Carrinalative
1	0	0	0	0	0	
2	0	0	0	0	0	
3	0	0	0	0	0	
4	0	0	0	0	0	
5	0	0	0	0	0	
6	0	0	0	0	0	
7	0	0	0	0	0	
8	0	0	0	0	0	
9	0	0	0	0	0	
10	0	0	0	0	0	
11	0	0	0	0	0	
12	0	0	0	0	0	
13	0	0	0	0	0	
14	1,286	1,286	0	0	0	
15	0	1,286	1,352	1,352	0	
16	0	1,286	1,903	3,255	4,800	4,80
17	0	1,286	1,903	3,255	1,600	6,40
18	0	1,286	4,979	8,234	1,600	6,40
19	0	1,286	4,979	8,234 8,234	4,622	11,02
20	0	1,286	0	8,234	3,106	14,12
21	0	1,286	1,286	9,520	3,700	14,12
22	0	1,286	321	9,841	0	14,12
23	0	1,286	1,286	11,127	0	14,12
24	0	1,286	2,571	13,698	0	14,12
25	0	1,286	2,371	13,698	0	14,12
26	0	1,286	0	13,698	0	14,12
27	0	1,286	0	13,698	0	14,12
28	0	1,286	0	13,698	2,824	16,95
29	0	1,286	3,857	17,555	0	16,95
30	0	1,286	3,857	21,413	0	16,95
31	0	1,286	0	21,413	0	16,95
32	0	1,286	1,286	22,698	0	16,95
33	0	1,286	0	22,698	0	16,95
34	0	1,286	0	22,698	0	16,95
35	0	1,286	0	22,698	0	16,95
36	0	1,286	0	22,698	0	16,95
37	0	1,286	0	22,698	0	16,95
38	0	1,286	0	22,698	0	16,95
39	0	1,286	1,286	23,984	0	16,95
40	0	1,286	0	23,984	0	16,95
41	0	1,286	0	23,984	0	16,95
42	0	1,286	0	23,984	278	17,22
43	0	1,286	0	23,984	0	17,22
44	0	1,286	0	23,984	0	17,22
45	0	1,286	0	23,984	0	17,22
46	0	1,286	0	23,984	0	17,22
47	0	1,286	0	23,984	0	17,22
48	0	1,286	0	23,984	0	17,22
49	0	1,286	0	23,984	0	17,22
50	0	1,286	0	23,984	0	17,22
51	0	1,286	0	23,984	0	17,22
52	0	1,286	0	23,984	0	17,22
53	0	1,286	0	23,984	0	17,22

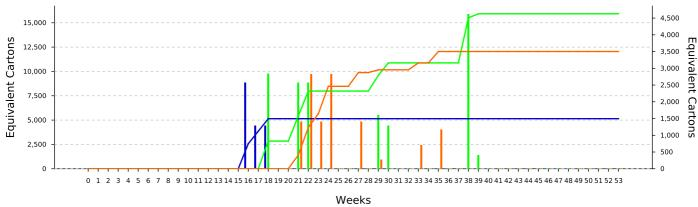
GRAPEFRUIT Grade P Dispatches by Export Region

(with Historical Data)

(Values expressed in 17.00kg equivalent cartons)







2025 - Cummulative 2024 - Cummulative 2023 - Cummulative 2025 2024

Week	2025 - Current	2025 - Cummulative	2024 - Current	2024 - Cummulative	2023 - Current	2023 - Cummulative
0	0	0	0	0	0	d
1	0	0	0	0	0	C
2	0	0	0	0	0	C
3	0	0	0	0	0	C
4	0	0	0	0	0	C
5	0	0	0	0	0	C
6	0	0	0	0	0	a
7	0	0	0	0	0	a
8	0	0	0	0	0	C
9	0	0	0	0	0	C
10	0	0	0	0	0	O
11	0	0	0	0	0	C
12	0	0	0	0	0	Q
13	0	0	0	0	0	Q
14	0	0	0	0	0	Q
15	0	0	0	0	0	Q
16	2,571	2,571	0	0	0	Q
17	1,286	3,857	0	0	0	Q
18	1,286	5,143	2,842	2,842	0	Q
19	0	5,143	0	2,842	0	<u> </u>
20	0	5,143	0	2,842	0	C
21	0	5,143	2,571	5,413	1,412	1,412
22	0	5,143	2,571	7,985	2,824	4,235
23	0	5,143	0	7,985	1,412	5,647
24	0	5,143	0	7,985	2,824	8,471
25	0	5,143	0	7,985	0	8,471
26	0	5,143	0	7,985	0	8,471
27	0	5,143	0	7,985	1,412	9,882
28	0	5,143	0	7,985	0	9,882
29	0	5,143	1,607	9,592	282	10,165
30	0	5,143	1,286	10,878	0	10,165
31	0	5,143	0	10,878	0	10,165
32	0	5,143	0	10,878	0	10,165
33	0	5,143	0	10,878	706	10,871
34	0	5,143	0	10,878	0	10,871
35	0	5,143	0	10,878	1,176	12,047
36	0	5,143	0	10,878	0	12,047
37	0	5,143	0	10,878	0	12,047
38	0	5,143	4,629	15,506	0	12,047
39	0	5,143	418	15,924	0	12,047
40	0	5,143	0	15,924	0	12,047
41	0	5,143	0	15,924	0	12,047
42	0	5,143	0	15,924	0	12,047
43	0	5,143	0	15,924	0	12,047
44	0	5,143	0	15,924	0	12,047
45	0	5,143	0	15,924	0	12,047
46	0	5,143	0	15,924	0	12,047
47	0	5,143	0	15,924	0	12,047
48	0	5,143	0	15,924	0	12,047
49	0	5,143	0	15,924	0	12,047
50	0	5,143	0	15,924	0	12,047
51	0	5,143	0	15,924	0	12,047
52	0	5,143	0	15,924	0	12,047
53	0	5,143	0	15,924	0	12,047

GRAPEFRUIT Grade P Dispatches by Export Region

(Values expressed in 17.00kg equivalent cartons)

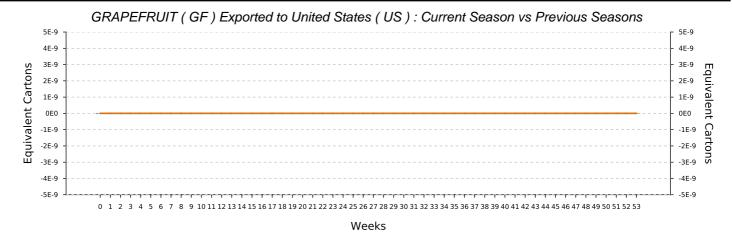
2023 - Cummulative 2025

2024



(with Historical Data)

2025 - Cummulative



2024 - Cummulative

Week	2025 - Current	2025 - Cummulative	2024 - Current	2024 - Cummulative	2023 - Current	2023 - Cummulative
0	2025 - Current 0	2025 - Currimulative 0	2024 - Current 0	2024 - Curimulative		
1	0	0	0	0		
2	0	0	0	-		
3	0	0	0	0		
4	0	0	0	0		
5	0	0	0	0		
6						
7	0	0	0	0		
8	0	0	0	0		
9	0	0	0	0		
10	0	0	0	0		
11	0	0	0	0		
12	0	0	0	0		
13	0	0	0	0		
14	0	0	0	0		
15	0	0	0	0		
16						
17	0	0	0	0		
18	0	0		0		
19	0	0	0	0		
20	0	0	0	0		
21	0			0		
22		0	0			
23	0	0	0	0		
23	0	0	0	0		
25	0	0	0			
26	0	0	0	0		
27	0	0	0	0		
28	0	0	0	0		
29	0	0	0	0		
30	0	0	0	0		
31	0	0	0	0		
32	0	0	0	0		
33	0	0	0	0		
34	0	0	0	0		
35	0	0	0	0		
36	0	0	0			
37	0	0	0	0		
38	0	0	0	0		
39	0	0	0	0		
40	0	0	0	0		
41	0	0	0	0		
42						
43	0	0	0	0		
43		0	0	0		
45	0		0	0		
45 46		0	0			
47	0	0	0	0	0	
47	0	0	0	0		
	0	0	0	0		
49	0	0	0	0		
50	0	0	0	0		
51	0	0	0	0		
52	0	0	0	0		
53	0	0	0	0	0	(

GRAPEFRUIT Grade P Dispatches by Export Region



(with Historical Data)

(Values expressed in 17.00kg equivalent cartons)



Glossary of Key Terms

Actual Cartons (ActCtn)

• Number of cartons that are on a pallet as provided by data source. (The number cartons can differ depending on the pack type code e.g. J60B has 2 cartons, and A15C has 80 cartons)

Country of Origin

Reports are based on South African exports only. The country of origin code in the data source is ZA.

Equivalent Cartons (EqvCtns)

- The net mass provided by the data source, divided by the standard mass as per commodity.
- Nett mass is validated to be within certain tolerance based on pack type codes. e.g. Grapes standard mass is
 4.5 kg where the Oranges are 15kg and Grapefruit is at 17kg

Pallet Quantity (Plt_Qty)

The Pallet Quantity provided by data source. No distinction is made between pallet types

Port Of Loading (POL)

Port of Loading

Shipped Date

- Shipped date is the sail date from the Port of Loading for the vessel.
- Pomefruit & Stonefruit Shipped Date / Export Week is the date of the last South African port of loading
- (Initially the shipped date is received from the data source.
 The vessel sail date is updated according to Marine traffic and Transnet to use the actual shipped dates)

Shipped_week

- The week of the year, starting on a Monday, derived from the shipped date.
- Pome and Stone fruit use Shipped_week_za in this field.

Shipped week pol

• The week of the year, starting on a Monday, derived from the shipped date when the vessel left the port.

Shipped week za

• The week of the year, starting on a Monday, derived from the shipped date when the vessel left the last South African POL. (NOT the port the container was loaded in)

Indemnity

Note: The airfreight volumes are supplied by PPECB.

GRAPEFRUIT Grade P Dispatches by Export Region



(with Historical Data)

(Values expressed in 17.00kg equivalent cartons)



Glossary of Key Terms

Year To Date (YTD)

Year To Date (YTD) Data for the current season. The season dates are managed on commodity level.

Note: The airfreight volumes are supplied by PPECB.