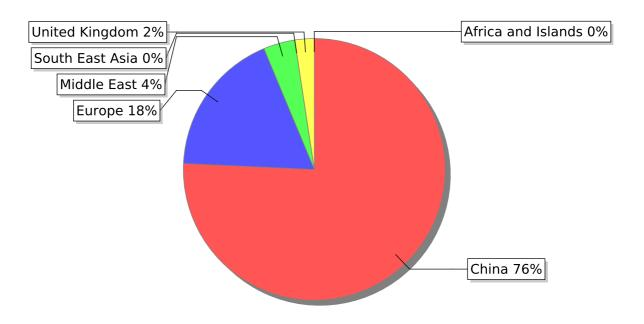
(with Historical Data)

(Values expressed in 17.00kg equivalent cartons)

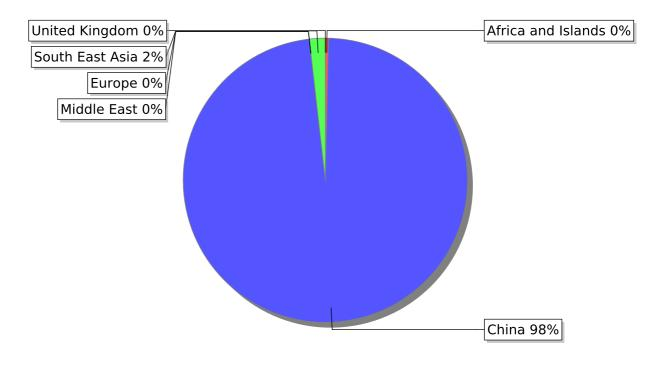


GRAPEFRUIT (GF): Current Season vs Previous Season

Current Season (2025) (YTD)



Previous Season (2024) (YTD)



Indemnity:

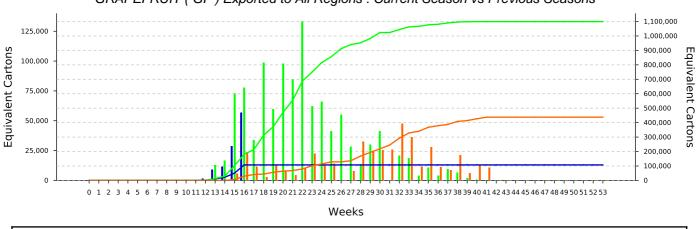
(with Historical Data)

GRAPEFRUIT Grade P Dispatches by Export Region

(Values expressed in 17.00kg equivalent cartons)



GRAPEFRUIT (GF) Exported to All Regions: Current Season vs Previous Seasons



— 2025 - cummulative — 2024 - cummulative — 2023 - cummulative ■ 2025 ■ 2024 ■ 2023

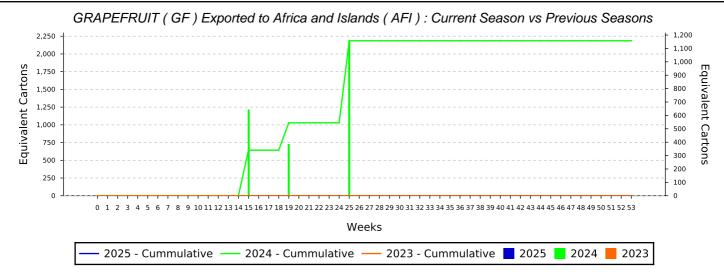
Week	2025 - Current	2025 - Cummulative	2024 - Current	2024 - Cummulative	2023 - Current	2023 - Cummulative
0	0	0	0	0	0	(
1	0	0	0	0	0	(
2	0	0	0	0	0	
3	0	0	0	0	0	(
4	0	0	0	0	0	(
5	0	0	0	0	0	(
6	0	0	0	0	0	
7	0	0	0	0	0	
8	0	0	0	0	0	
9	0	0	0	0	0	
10	0	0	0	0	0	
11	0	0	0	0	0	
12	1,286	1,286	0	0	0	
13	9,000	10,286	12,857	12,857	0	
14	11,571	21,857	16,714	29,572	0	
15	28,607	50,464	72,843	102,414	5,845	5,84
16	56,829	107,293	77,840	180,254	23,594	29,43
17	0	107,293	33,863	214,118	11,620	41,05
18	0	107,293	98,783	312,900	2,689	43,74
19	0	107,293	59,657	372,558	12,425	56,172
20	0	107,293	97,879	470,437	7,878	64,05
21	0	107,293	84,279	554,716	4,565	68,61
22	0	107,293	133,042	687,758	10,351	78,96
23	0	107,293	62,100	749,858	22,438	101,40
24	0	107,293	65,861	815,719	12,945	114,34
25	0	107,293	41,272	856,991	14,047	128,39
26	0	107,293	55,029	912,019	0	128,39
27	0	107,293	28,093	940,112	7,842	136,23
28	0	107,293	12,407	952,519	32,282	168,52
29	0	107,293	29,893	982,412	25,059	193,57
30	0	107,293	41,143	1,023,555	25,318	218,89
31	0	107,293	0	1,023,555	25,835	244,73
32	0	107,293	20,571	1,044,127	47,694	292,42
33	0	107,293	18,514	1,062,641	36,231	328,65
34	0	107,293	3,857	1,066,498	11,459	340,11
35	0	107,293	10,479	1,076,977	27,694	367,81
36	0	107,293	3,857	1,080,834	10,995	378,80-
37	0	107,293	9,257	1,090,091	8,424	387,22
38	0	107,293	6,429	1,096,520	21,062	408,29
39	0	107,293	1,704	1,098,223	5,937	414,22
40	0	107,293	771	1,098,995	12,424	426,65
41	0	107,293	0	1,098,995	10,883	437,53
42	0	107,293	0	1,098,995	278	437,81
43	0	107,293	0	1,098,995	0	437,81
44	0	107,293	0	1,098,995	0	437,81
45	0	107,293	0	1,098,995	0	437,81
46	0	107,293	0	1,098,995	0	437,81
47	0	107,293	0	1,098,995	0	437,81
48	0	107,293	0	1,098,995	0	437,81
49	0	107,293	0	1,098,995	0	437,81
50	0	107,293	0	1,098,995	0	437,81
51	0	107,293	0	1,098,995	0	437,81
52	0	107,293	0	1,098,995	0	437,81
53	0	107,293	0	1,098,995	0	437,81

GRAPEFRUIT Grade P Dispatches by Export Region

(with Historical Data)

(Values expressed in 17.00kg equivalent cartons)





Week	2025 - Current	2025 - Cummulative	2024 - Current	2024 - Cummulative	2023 - Current	2023 - Cummulative
0	0	0	0	0	0	Q
1	0	0	0	0	0	d
2	0	0	0	0	0	q
3	0	0	0	0	0	q
4	0	0	0	0	0	q
5	0	0	0	0	0	q
6	0	0	0	0	0	q
7	0	0	0	0	0	q
8	0	0	0	0	0	q
9	0	0	0	0	0	q
10	0	0	0	0	0	q
11	0	0	0	0	0	q
12	0	0	0	0	0	q
13	0	0	0	0	0	a
14	0	0	0	0	0	a
15	0	0	643	643	0	a
16	0	0	0	643	0	a
17	0	0	0	643	0	d
18	0	0	0	643	0	d
19	0	0	386	1,029	0	d
20	0	0	0	1,029	0	d
21	0	0	0	1,029	0	d
22	0	0	0	1,029	0	d
23	0	0	0	1,029	0	d
24	0	0	0	1,029	0	d
25	0	0	1,157	2,186	0	d
26	0	0	0	2,186	0	d
27	0	0	0	2,186	0	d
28	0	0	0	2,186	0	d
29	0	0	0	2,186	0	d
30	0	0	0	2,186	0	d
31	0	0	0	2,186	0	d
32	0	0	0	2,186	0	d
33	0	0	0	2,186	0	d
34	0	0	0	2,186	0	d
35	0	0	0	2,186	0	d
36	0	0	0	2,186	0	d
37	0	0	0	2,186	0	d
38	0	0	0	2,186	0	d
39	0	0	0	2,186	0	d
40	0	0	0	2,186	0	d
41	0	0	0	2,186	0	d
42	0	0	0	2,186	0	d
43	0	0	0	2,186	0	d
44	0	0	0	2,186	0	d
45	0	0	0	2,186	0	d
46	0	0	0	2,186	0	d
47	0	0	0	2,186	0	7
48	0	0	0	2,186	0	7
49	0	0	0	2,186	0	7
50	0	0	0	2,186	0	4
51	0	0	0	2,186	0	4
52	0	0	0	2,186	0	4
53	0	0	0	2,186	0	4
55	U	0	U	2,186	Ü	<u> </u>

GRAPEFRUIT Grade P Dispatches by Export Region

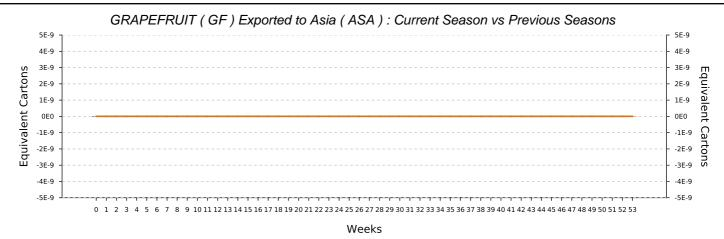
(Values expressed in 17.00kg equivalent cartons)

2023 - Cummulative 2025



(with Historical Data)

2025 - Cummulative



2024 - Cummulative

Week 2024 - Current 2023 - Current 2023 - Cummulative

Indemnity:

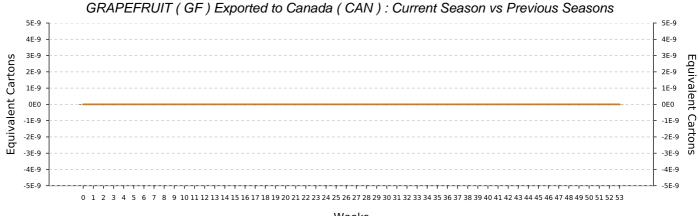
Agri-hub shall take all reasonable precautions to ensure that any information and data provided by Agri-hub from its information sources are correct. Neither Agri-hub nor any of its directors, employees or information sources take any responsibility for action or losses that might occur as a result of the usage of this information.

(with Historical Data)

GRAPEFRUIT Grade P Dispatches by Export Region

(Values expressed in 17.00kg equivalent cartons)





— 2025 - Cummulative — 2024 - Cummulative —	– 2023 - Cummulative	2025	2024	2023
---	----------------------	------	------	------

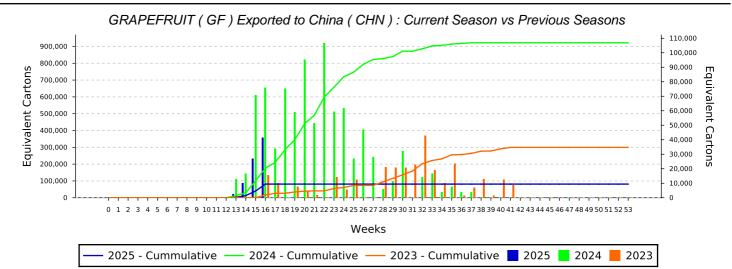
Week	2025 - Current	2025 - Cummulative	2024 - Current	2024 - Cummulative	2023 - Current	2023 - Cummulative
0	0	0	0	0	0	C
1	0	0	0	0	0	C
2	0	0	0	0	0	C
3	0	0	0	0	0	C
4	0	0	0	0	0	C
5	0	0	0	0	0	C
6	0	0	0	0	0	C
7	0	0	0	0	0	C
8	0	0	0	0	0	C
9	0	0	0	0	0	C
10	0	0	0	0	0	C
11	0	0	0	0	0	C
12	0	0	0	0	0	C
13	0	0	0	0	0	C
14	0	0	0	0	0	C
15	0	0	0	0	0	C
16	0	0	0	0	0	C
17	0	0	0	0	0	C
18	0	0	0	0	0	C
19	0	0	0	0	0	C
20	0	0	0	0	0	C
21	0	0	0	0	0	C
22	0	0	0	0	0	C
23	0	0	0	0	0	C
24	0	0	0	0	0	(
25	0	0	0	0	0	(
26	0	0	0	0		(
27	0	0	0	0		(
28	0	0	0	0	0	(
29	0	0	0	0		(
30	0	0	0	0	0	(
31	0	0	0	0	0	(
32	0	0	0	0		(
33	0	0	0	0	0	C
34	0	0	0	0	0	(
35	0	0	0	0		(
36	0	0	0	0	0	(
37	0	0	0	0		C
38	0	0	0	0		C
39	0	0	0	0		C
40	0	0	0	0		C
41	0	0	0	0		(
42	0	0	0	0		(
43	0	0	0	0		(
44	0	0	0	0		(
45	0	0	0	0		(
46	0	0	0	0		(
47	0	0	0	0		(
48	0	0	0	0		(
49	0	0	0	0		(
50	0	0	0	0		(
51	0	0	0	0		(
52	0	0	0	0		
53	0	0	0	0		

GRAPEFRUIT Grade P Dispatches by Export Region

(with Historical Data)

(Values expressed in 17.00kg equivalent cartons)





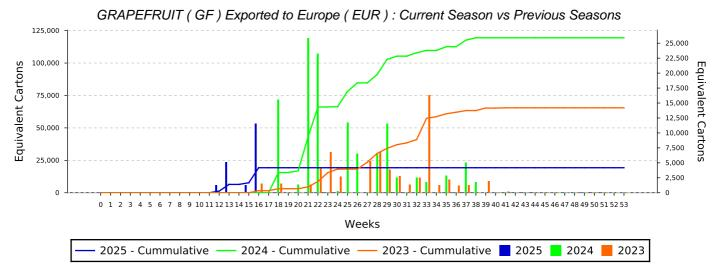
Week	2025 - Current	2025 - Cummulative	2024 - Current	2024 - Cummulative	2023 - Current	2023 - Cummulative
0	0	0	0	0	0	C
1	0	0	0	0	0	C
2	0	0	0	0	0	C
3	0	0	0	0	0	С
4	0	0	0	0	0	C
5	0	0	0	0	0	C
6	0	0	0	0	0	C
7	0	0	0	0	0	C
8	0	0	0	0	0	C
9	0	0	0	0	0	C
10	0	0	0	0	0	C
11	0	0	0	0	0	C
12	0	0	0	0	0	C
13	2,571	2,571	12,857	12,857	0	C
14	10,286	12,857	16,714	29,572	0	C
15	27,000	39,857	70,848	100,419	974	974
16	41,400	81,257	75,937	176,356	15,617	16,591
17	0	81,257	33,863	210,220	10,020	26,611
18	0	81,257	75,373	285,592	0	26,611
19	0	81,257	59,272	344,864	7,802	34,414
20	0	81,257	95,244	440,108	4,772	39,185
21	0	81,257	51,557	491,665	1,741	40,926
22	0	81,257	106,878	598,543	113	41,039
23	0	81,257	59,529	658,071	14,202	55,242
24	0	81,257	61,747	719,818	5,792	61,034
25	0	81,257	27,064	746,882	12,424	73,457
26	0	81,257	47,186	794,068	0	73,457
27	0	81,257	28,093	822,161	0	73,457
28	0	81,257	5,914	828,075	21,035	94,493
29	0	81,257	11,571	839,647	20,894	115,387
30	0	81,257	32,143	871,790	20,894	136,281
31	0	81,257	0	871,790	22,824	159,104
32	0	81,257	14,143	885,933	43,059	202,163
33	0	81,257	16,714	902,647	19,200	221,363
34	0	81,257	3,857	906,504	10,165	231,528
35	0	81,257	7,586	914,090	23,718	255,246
36	0	81,257	3,857	917,947	1,553	256,799
37	0	81,257	3,857	921,804	7,059	263,857
38	0	81,257	0	921,804	12,933	276,790
39	0	81,257	0	921,804	1,553	278,343
40	0	81,257	0	921,804	12,424	290,766
41	0	81,257	0	921,804	8,756	299,522
42	0	81,257	0	921,804	0	299,522
43	0	81,257	0	921,804	0	299,522
44	0	81,257	0	921,804	0	299,522
45	0	81,257	0	921,804	0	299,522
46	0	81,257	0	921,804	0	299,522
47	0	81,257	0	921,804	0	299,522
48	0	81,257	0	921,804	0	299,522
49	0	81,257	0	921,804	0	299,522
50	0	81,257	0	921,804	0	299,522
51	0	81,257	0	921,804	0	299,522
52	0	81,257	0	921,804	0	299,522
	U	01,201	U	32 1,00 4	· • • • • • • • • • • • • • • • • • • •	200,022

GRAPEFRUIT Grade P Dispatches by Export Region

(with Historical Data)

(Values expressed in 17.00kg equivalent cartons)





Week	2025 - Current	2025 - Cummulative	2024 - Current	2024 - Cummulative	2023 - Current	2023 - Cummulative
0	0	0	0	0	0	
1	0	0	0	0	0	
2	0	0	0	0	0	
3	0	0	0	0	0	
4	0	0	0	0	0	
5	0	0	0	0	0	
6	0	0	0	0	0	
7	0	0	0	0	0	
8	0	0	0	0	0	
9						
10	0	0	0	0	0	
11	0	0	0	0	0	
	0	0	0	0	0	
12	1,286	1,286	0	0	0	
13	5,143	6,429	0	0	0	
14	0	6,429	0	0	0	
15	1,286	7,714	0	0	0	
16	11,571	19,286	0	0	1,553	1
17	0	19,286	0	0	0	1
18	0	19,286	15,589	15,589	1,553	3
19	0	19,286	0	15,589	0	3
20	0	19,286	1,350	16,939	0	3
21	0	19,286	25,907	42,847	1,412	4
22	0	19,286	23,271	66,118	4,167	8
23	0	19,286	0	66,118	6,824	15
24	0	19,286	257	66,375	2,706	18
25	0	19,286	11,764	78,139	0	18
26	0	19,286	6,557	84,697	0	18
27	0	19,286	0,557	84,697	5,294	23
28	0	19,286	6,493	91,190	6,824	30
29					,	
30	0	19,286	11,571	102,761	3,882	34
	0	19,286	2,571	105,332	2,824	37
31	0	19,286	0	105,332	1,412	38
32	0	19,286	2,571	107,904	2,588	4:
33	0	19,286	1,800	109,704	16,325	57
34	0	19,286	0	109,704	1,294	58
35	0	19,286	2,893	112,597	2,224	60
36	0	19,286	0	112,597	1,183	62
37	0	19,286	5,079	117,675	1,294	60
38	0	19,286	1,800	119,475	0	63
39	0	19,286	0	119,475	1,942	65
40	0	19,286	0	119,475	0	65
41	0	19,286	0	119,475	179	65
42	0	19,286	0	119,475	0	65
43	0	19,286	0	119,475	0	65
44	0	19,286	0	119,475	0	65
45	0	19,286	0	119,475	0	65
46	0	19,286	0	119,475	0	65
47	0	19,286	0	119,475	0	65
48						
	0	19,286	0	119,475	0	65
49	0	19,286	0	119,475	0	65
50	0	19,286	0	119,475	0	65
51	0	19,286	0	119,475	0	65
52	0	19,286	0	119,475	0	65
53	0	19,286	0	119,475	0	65

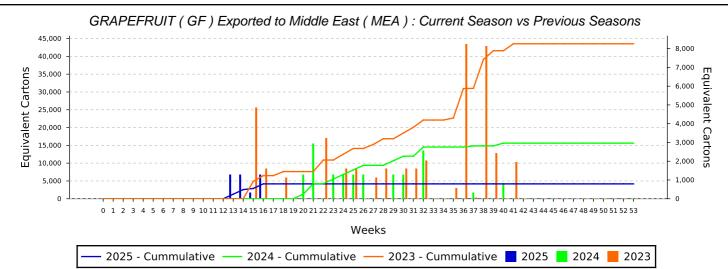
Indemnity:

GRAPEFRUIT Grade P Dispatches by Export Region

(with Historical Data)

(Values expressed in 17.00kg equivalent cartons)





Week	2025 - Current	2025 - Cummulative	2024 - Current	2024 - Cummulative	2023 - Current	2023 - Cummulative
Week 0	2025 - Current 0	2025 - Cummulative	2024 - Current 0	2024 - Cummulative 0	2023 - Current 0	2023 - Cummulative
1	0	0	0	0		
2	0	0	0	0	0	
3	0	0	0	0	0	
4	0	0	0	0		
5	0	0	0	0	0	
6	0	0	0	0	0	
7	0	0	0	0		(
8	0	0	0	0	0	(
9	0	0	0	0	0	(
10	0	0	0	0	0	(
11	0	0	0	0	0	(
12	0	0	0	0	0	(
13	1,286	1,286	0	0	0	(
14	1,286	2,571	0	0	0	(
15	321	2,893	0	0	4,871	4,87
16	1,286	4,179	0	0	1,624	6,49
17	0	4,179	0	0	0	6,49
18	0	4,179	0	0	1,136	7,63
19	0	4,179	0	0	0	7,63
20 21	0	4,179	1,286	1,286	0	7,63
27	0	4,179	2,957	4,243	0	7,63
23	0	4,179 4,179	0	4,243	3,247 0	10,878
24	0	4,179	1,286 1,286	5,529 6,814	1,624	10,878 12,50°
25	0	4,179	1,286	8,100	1,624	14,125
26	0	4,179	1,286	9,386	0	14,125
27	0	4,179	0	9,386	1,136	15,26
28	0	4,179	0	9,386	1,600	16,86
29	0	4,179	1,286	10,671	0	16,86
30	0	4,179	1,286	11,957	1,600	18,46
31	0	4,179	0	11,957	1,600	20,06
32	0	4,179	2,571	14,529	2,047	22,108
33	0	4,179	0	14,529	0	22,108
34	0	4,179	0	14,529	0	22,108
35	0	4,179	0	14,529	576	22,685
36	0	4,179	0	14,529	8,259	30,94
37	0	4,179	321	14,850	71	31,014
38	0	4,179	0	14,850	8,129	39,144
39	0	4,179	0	14,850	2,442	41,585
40	0	4,179	771	15,621	0	41,585
41	0	4,179	0	15,621	1,948	43,534
42	0	4,179	0	15,621	0	43,534
43 44	0	4,179	0	15,621	0	43,534
44 45	0	4,179	0	15,621	0	43,534
46	0	4,179 4,179	0	15,621 15,621	0	43,53 ² 43,53 ²
47	0	4,179 4,179	0	15,621 15,621	0	43,534
48	0	4,179	0	15,621	0	43,534
49	0	4,179	0	15,621	0	43,534
50	0	4,179	0	15,621	0	43,534
51	0	4,179	0	15,621	0	43,534
52	0	4,179	0	15,621	0	43,534
53	0	4,179	0	15,621	0	43,534

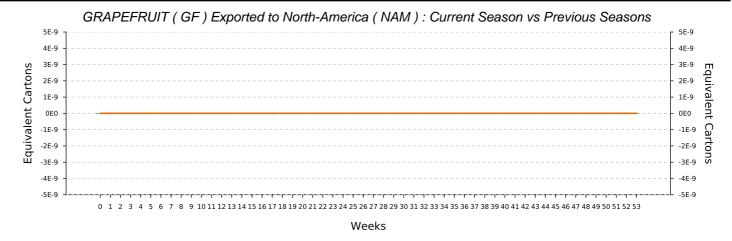
GRAPEFRUIT Grade P Dispatches by Export Region

(Values expressed in 17.00kg equivalent cartons)



0

(with Historical Data)



	—— 2025 - Cummulative —— 2024 - Cummulative —— 2023 - Cummulative 📘 2025 📘 2024 📘 2023							
	, i ,	205 0	0.005 0 4 //	0004 0	0004 0 44	1 2000 0		
Week	K 2	2025 - Current	2025 - Cummulative	2024 - Current	2024 - Cummulative	2023 - Current	2023 - Cummulative	
0		0	0	0	0	0		
1		0	0	0	0	0		
2		0	0	0	0	0		
3		0	0	0	0	0		
4		0	0	0	0	0		
5		0	0	0	0	0		
6		0	0	0	0	0		

10	0	0	0	0	0	q
11	0	0	0	0	0	q
12	0	0	0	0	0	q
13	0	0	0	0	0	q
14	0	0	0	0	0	q
15	0	0	0	0	0	q
16	0	0	0	0	0	q
17	0	0	0	0	0	q
18	0	0	0	0	0	q
19	0	0	0	0	0	q
20	0	0	0	0	0	q
21	0	0	0	0	0	q
22	0	0	0	0	0	q
23	0	0	0	0	0	q
24	0	0	0	0	0	q
25	0	0	0	0	0	q
26	0	0	0	0	0	q
27	0	0	0	0	0	q
28	0	0	0	0	0	q
29	0	0	0	0	0	q
30	0	0	0	0	0	q
31	0	0	0	0	0	q
32	0	0	0	0	0	q
33	0	0	0	0	0	q
34	0	0	0	0	0	q
35	0	0	0	0	0	q
36	0	0	0	0	0	q
37	0	0	0	0	0	q
38	0	0	0	0	0	q
39	0	0	0	0	0	q
40	0	0	0	0	0	q
41	0	0	0	0	0	q
42	0	0	0	0	0	q
43	0	0	0	0	0	q
44	0	0	0	0	0	q
45	0	0	0	0	0	q
46	0	0	0	0	0	d
47	0	0	0	0	0	d
48	0	0	0	0	0	q
49	0	0	0	0	0	q
50	0	0	0	0	0	d
51	0	0	0	0	0	d
52	0	0	0	0	0	d
53	0	0	0	0	0	o d

Indemnity:

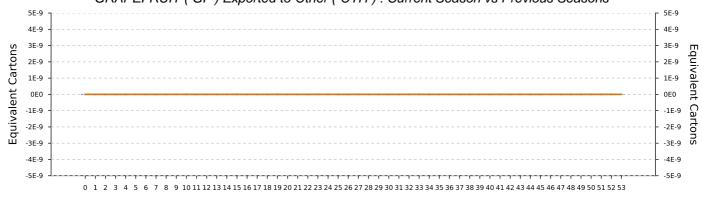
Agri-hub shall take all reasonable precautions to ensure that any information and data provided by Agri-hub from its information sources are correct. Neither Agri-hub nor any of its directors, employees or information sources take any responsibility for action or losses that might occur as a result of the usage of this information.

GRAPEFRUIT Grade P Dispatches by Export Region

(with Historical Data) (Values expressed in 17.00kg equivalent cartons)



GRAPEFRUIT (GF) Exported to Other (OTH): Current Season vs Previous Seasons



— 2025 - Cummulative —	2024 - Cummulative — 2023 - Cummulative	2025	2024	2023

Week	2025 - Current	2025 - Cummulative	2024 - Current	2024 - Cummulative	2023 - Current	2023 - Cummulative
0	0	0	0	0	0	q
1	0	0	0	0	0	d
2	0	0	0	0	0	q
3	0	0	0	0	0	q
4	0	0	0	0	0	q
5	0	0	0	0	0	q
6	0	0	0	0		d
7	0	0	0	0		d
8	0	0	0	0		a
9	0	0	0	0		q
10	0	0	0	0		q
11	0	0	0	0		Q
12	0	0	0	0		q
13	0	0	0	0		q
14	0	0	0	0		q
15	0	0	0	0		q
16	0	0	0	0		9
17	0	0	0	0		q
18	0	0	0	0		9
19	0	0	0	0		9
20 21	0	0	0	0		9
22	0	0	0	0		9
23	0	0	0	0		9
24	0	0	0	0		9
25	0	0	0	0		9
26	0	0	0	0		9
27	0	0	0	0		4
28	0	0	0	0		4
29	0	0	0	0		7
30	0	0	0	0		7
31	0	0	0	0		7
32	0	0	0	0		ď
33	0	0	0	0		d
34	0	0	0	0		d
35	0	0	0	0		d
36	0	0	0	0		d
37	0	0	0	0		d
38	0	0	0	0	0	d
39	0	0	0	0		d
40	0	0	0	0	0	d
41	0	0	0	0	0	d
42	0	0	0	0	0	d
43	0	0	0	0		d
44	0	0	0	0		d
45	0	0	0	0		d
46	0	0	0	0		d
47	0	0	0	0		q
48	0	0	0	0		q
49	0	0	0	0		q
50	0	0	0	0		q
51	0	0	0	0		q
52	0	0	0	0		C
53	0	0	0	0	0	q

Page: 10

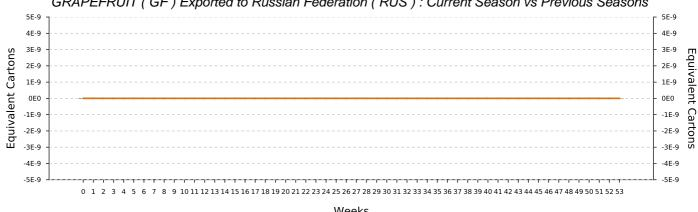
(with Historical Data)

GRAPEFRUIT Grade P Dispatches by Export Region

(Values expressed in 17.00kg equivalent cartons)



GRAPEFRUIT (GF) Exported to Russian Federation (RUS): Current Season vs Previous Seasons



— 2025 - Cummulative	— 2024 - Cummulative –	— 2023 - Cummulative	2025	2024	2023

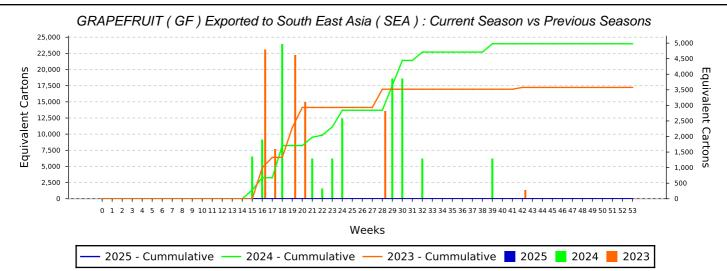
Week	2025 - Current	2025 - Cummulative	2024 - Current	2024 - Cummulative	2023 - Current	2023 - Cummulative
0	0	0	0	0	0	C
1	0	0	0	0	0	C
2	0	0	0	0	0	C
3	0	0	0	0	0	C
4	0	0	0	0	0	C
5	0	0	0	0	0	C
6	0	0	0	0	0	C
7	0	0	0	0	0	C
8	0	0	0	0	0	C
9	0	0	0	0	0	C
10	0	0	0	0	0	C
11	0	0	0	0	0	C
12	0	0	0	0	0	C
13	0	0	0	0	0	C
14	0	0	0	0	0	C
15	0	0	0	0	0	C
16	0	0	0	0	0	C
17	0	0	0	0	0	C
18	0	0	0	0	0	C
19	0	0	0	0	0	C
20	0	0	0	0	0	C
21	0	0	0	0	0	C
22	0	0	0	0	0	C
23	0	0	0	0	0	C
24	0	0	0	0	0	(
25	0	0	0	0	0	(
26	0	0	0	0		(
27	0	0	0	0		(
28	0	0	0	0	0	(
29	0	0	0	0		(
30	0	0	0	0	0	(
31	0	0	0	0	0	(
32	0	0	0	0		(
33	0	0	0	0	0	C
34	0	0	0	0	0	(
35	0	0	0	0		(
36	0	0	0	0		(
37	0	0	0	0		C
38	0	0	0	0		(
39	0	0	0	0		C
40	0	0	0	0		C
41	0	0	0	0		(
42	0	0	0	0		(
43	0	0	0	0		(
44	0	0	0	0		(
45	0	0	0	0		(
46	0	0	0	0		(
47	0	0	0	0		(
48	0	0	0	0		(
49	0	0	0	0		(
50	0	0	0	0		(
51	0	0	0	0		(
52	0	0	0	0		
53	0	0	0	0		

GRAPEFRUIT Grade P Dispatches by Export Region

(with Historical Data)

(Values expressed in 17.00kg equivalent cartons)





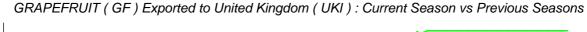
Week	2025 - Current	2025 - Cummulative	2024 - Current	2024 - Cummulative	2023 - Current	2023 - Cummulative
0	2023 - Current 0	2025 - Cummulative	2024 - Current 0	2024 - Cummulative	2023 - Current 0	2020 Carrinalative
1	0	0	0	0	0	
2	0	0	0	0	0	
3	0	0	0	0	0	
4	0	0	0	0	0	
5	0	0	0	0	0	
6	0	0	0	0	0	
7	0	0	0	0	0	
8	0	0	0	0	0	
9	0	0	0	0	0	
10	0	0	0	0	0	
11	0	0	0	0	0	
12	0	0	0	0	0	
13	0	0	0	0	0	
14	0	0	0	0	0	
15	0	0	1,352	1,352	0	
16	0	0	1,903	3,255	4,800	4,80
17	0	0	1,903	3,255	1,600	6,40
18	0	0	4,979	3,255 8,234	1,600	6,40
19	0	0	4,979	8,234 8,234	4,622	11,02
20	0	0	0		· ·	
21	0	0	1,286	8,234 9,520	3,106	14,12 14,12
22	0		321			
23		0		9,841	0	14,12
23	0	0	1,286	11,127	0	14,12
25			2,571	13,698		14,12
26	0	0	0	13,698	0	14,12
27	0	0	0	13,698	0	14,12
28	0	0	0	13,698	0	14,12
29	0	0	0	13,698	2,824	16,95
30	0	0	3,857	17,555	0	16,95
31	0	0	3,857	21,413	0	16,95
32	0	0	0	21,413	0	16,95
33	0	0	1,286	22,698	0	16,95
	0	0	0	22,698	0	16,95
34	0	0	0	22,698	0	16,95
35 36	0	0	0	22,698	0	16,95
	0	0	0	22,698	0	16,95
37 38	0	0	0	22,698	0	16,95
39	0	0	0	22,698	0	16,95
40	0	0	1,286	23,984	0	16,95
	0	0	0	23,984	0	16,95
41	0	0	0	23,984	0	16,95
42	0	0	0	23,984	278	17,22
43	0	0	0	23,984	0	17,22
44	0	0	0	23,984	0	17,22
45	0	0	0	23,984	0	17,22
46	0	0	0	23,984	0	17,22
47	0	0	0	23,984	0	17,22
48	0	0	0	23,984	0	17,22
49	0	0	0	23,984	0	17,22
50	0	0	0	23,984	0	17,22
51	0	0	0	23,984	0	17,22
52	0	0	0	23,984	0	17,22
53	0	0	0	23,984	0	17,22

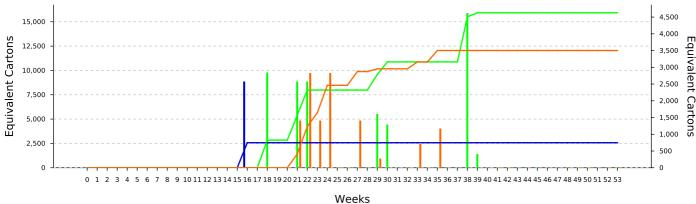
GRAPEFRUIT Grade P Dispatches by Export Region

(with Historical Data)

(Values expressed in 17.00kg equivalent cartons)







2025 - Cummulative 2024 - Cummulative 2023 - Cummulative 2025 2024

Week	2025 - Current	2025 - Cummulative	2024 - Current	2024 - Cummulative	2023 - Current	2023 - Cummulative
0	0	0	0	0	0	C
1	0	0	0	0	0	C
2	0	0	0	0	0	C
3	0	0	0	0	0	C
4	0	0	0	0	0	C
5	0	0	0	0	0	C
6	0	0	0	0	0	(
7	0	0	0	0	0	(
8	0	0	0	0	0	(
9	0	0	0	0	0	C
10	0	0	0	0	0	(
11	0	0	0	0	0	(
12	0	0	0	0	0	(
13	0	0	0	0	0	(
14	0	0	0	0	0	(
15	0	0	0	0	0	(
16	2,571	2,571	0	0	0	(
17	0	2,571	0	0	0	(
18	0	2,571	2,842	2,842	0	(
19	0	2,571	0	2,842	0	C
20	0	2,571	0	2,842	0	C
21	0	2,571	2,571	5,413	1,412	1,412
22	0	2,571	2,571	7,985	2,824	4,235
23	0	2,571	0	7,985	1,412	5,647
24	0	2,571	0	7,985	2,824	8,471
25	0	2,571	0	7,985	0	8,471
26	0	2,571	0	7,985	0	8,471
27	0	2,571	0	7,985	1,412	9,882
28	0	2,571	0	7,985	0	9,882
29	0	2,571	1,607	9,592	282	10,165
30	0	2,571	1,286	10,878	0	10,165
31	0	2,571	0	10,878	0	10,165
32	0	2,571	0	10,878	0	10,165
33	0	2,571	0	10,878	706	10,871
34	0	2,571	0	10,878	0	10,871
35	0	2,571	0	10,878	1,176	12,047
36	0	2,571	0	10,878	0	12,047
37	0	2,571	0	10,878	0	12,047
38	0	2,571	4,629	15,506	0	12,047
39	0	2,571	418	15,924	0	12,047
40	0	2,571	0	15,924	0	12,047
41	0	2,571	0	15,924	0	12,047
42	0	2,571	0	15,924	0	12,047
43	0	2,571	0	15,924	0	12,047
44	0	2,571	0	15,924	0	12,047
45	0	2,571	0	15,924	0	12,047
46	0	2,571	0	15,924	0	12,047
47	0	2,571	0	15,924	0	12,047
48	0	2,571	0	15,924	0	12,047
49	0	2,571	0	15,924	0	12,047
50	0	2,571	0	15,924	0	12,047
51	0	2,571	0	15,924	0	12,047
52	0	2,571	0	15,924	0	12,047
53	0	2,571	0	15,924	0	12,047

GRAPEFRUIT Grade P Dispatches by Export Region

(Values expressed in 17.00kg equivalent cartons)

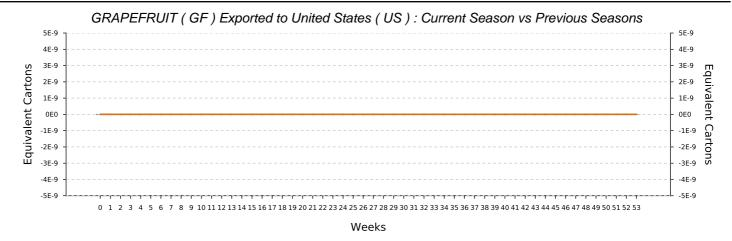
- 2023 - Cummulative 2025

2024



(with Historical Data)

2025 - Cummulative



2024 - Cummulative -

Week	2025 - Current	2025 - Cummulative	2024 - Current	2024 - Cummulative	2023 - Current	2023 - Cummulative
0	0	0	0	0		
1	0	0	0	0	0	
2	0	0	0	0		
3	0	0	0	0		
4	0	0	0	0		
5	0	0	0	0		
6	0	0	0	0	0	
7	0	0	0	0		
8	0	0	0	0	0	
9	0	0	0	0		
10	0	0	0	0		
11	0	0	0	0	0	
12	0	0	0	0	0	
13	0	0	0	0	0	
14	0	0	0	0		
15	0	0	0	0		
16	0	0	0	0		
17	0	0	0	0	0	
18	0	0	0	0	0	
19	0	0	0	0	0	
20	0	0	0	0	0	
21	0	0	0	0	0	
22	0	0	0	0	0	
23	0	0	0	0	0	
24	0	0	0	0	0	
25	0	0	0	0	0	
26	0	0	0	0	0	
27	0	0	0	0	0	
28	0	0	0	0	0	
29	0	0	0	0	0	
30	0	0	0	0	0	
31	0	0	0	0	0	
32	0	0	0	0	0	
33	0	0	0	0	0	
34	0	0	0	0	0	
35	0	0	0	0		
36	0	0	0	0		
37	0	0	0	0	0	
38	0	0	0	0		
39	0	0	0	0	0	
40	0	0	0	0		
41	0	0	0	0		
42	0	0	0	0		
43	0	0	0	0		
44	0	0	0	0		
45	0	0	0	0	0	
46	0	0	0	0	0	
47	0	0	0	0		
48	0	0	0	0		
49	0	0	0	0		
50	0	0	0	0		
51	0	0	0	0		
52	0	0	0	0		
53	0	0	0	0		

GRAPEFRUIT Grade P Dispatches by Export Region



(with Historical Data)

(Values expressed in 17.00kg equivalent cartons)



Glossary of Key Terms

Actual Cartons (ActCtn)

 Number of cartons that are on a pallet as provided by data source. (The number cartons can differ depending on the pack type code e.g. J60B has 2 cartons, and A15C has 80 cartons)

Country of Origin

Reports are based on South African exports only. The country of origin code in the data source is ZA.

Equivalent Cartons (EqvCtns)

- The net mass provided by the data source, divided by the standard mass as per commodity.
- Nett mass is validated to be within certain tolerance based on pack type codes. e.g. Grapes standard mass is
 4.5 kg where the Oranges are 15kg and Grapefruit is at 17kg

Pallet Quantity (Plt_Qty)

The Pallet Quantity provided by data source. No distinction is made between pallet types

Port Of Loading (POL)

Port of Loading

Shipped Date

- Shipped date is the sail date from the Port of Loading for the vessel.
- Pomefruit & Stonefruit Shipped Date / Export Week is the date of the last South African port of loading
- (Initially the shipped date is received from the data source.
 The vessel sail date is updated according to Marine traffic and Transnet to use the actual shipped dates)

Shipped_week

- The week of the year, starting on a Monday, derived from the shipped date.
- Pome and Stone fruit use Shipped_week_za in this field.

Shipped_week_pol

• The week of the year, starting on a Monday, derived from the shipped date when the vessel left the port.

Shipped week za

• The week of the year, starting on a Monday, derived from the shipped date when the vessel left the last South African POL. (NOT the port the container was loaded in)

Indemnity

Note: The airfreight volumes are supplied by PPECB.

GRAPEFRUIT Grade P Dispatches by Export Region



(with Historical Data)

(Values expressed in 17.00kg equivalent cartons)



Glossary of Key Terms

Year To Date (YTD)

Year To Date (YTD) Data for the current season. The season dates are managed on commodity level.

Page: 16