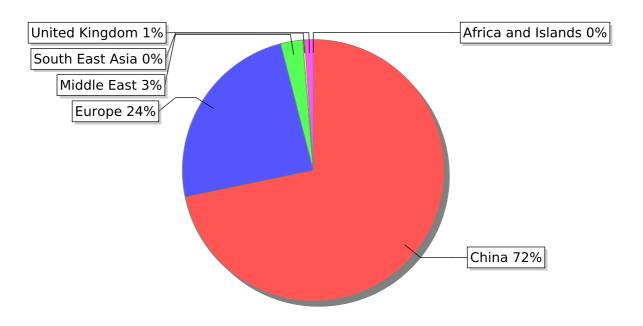
(with Historical Data)

(Values expressed in 17.00kg equivalent cartons)

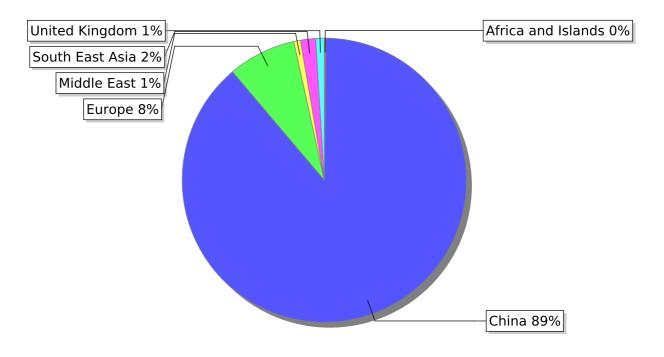


GRAPEFRUIT (GF): Current Season vs Previous Season

Current Season (2025) (YTD)



Previous Season (2024) (YTD)



Indemnity:

Agri-hub shall take all reasonable precautions to ensure that any information and data provided by Agri-hub from its information sources are correct. Neither Agri-hub nor any of its directors, employees or information sources take any responsibility for action or losses that might occur as a result of the usage of this information.

Note: The airfreight volumes are supplied by PPECB.

Equivalent Cartons

2025 - cummulative

GRAPEFRUIT Grade P Dispatches by Export Region

(Values expressed in 17.00kg equivalent cartons)

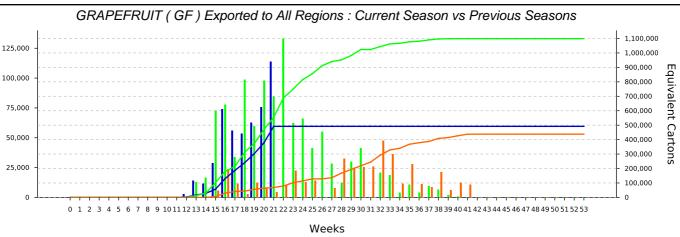
2023 - cummulative **2**025



2024

2023

(with Historical Data)



2024 - cummulative

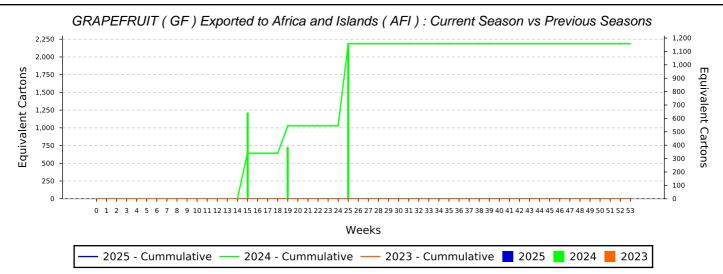
Week	2025 - Current	2025 - Cummulative	2024 - Current	2024 - Cummulative	2023 - Current	2023 - Cummulative
0	0	0	0	0	0	(
1	0	0	0	0	0	(
2	0	0	0	0	0	(
3	0	0	0	0	0	(
4	0	0	0	0	0	
5	0	0	0	0	0	
6	0	0	0	0	0	
7	0	0	0	0	0	
8	0	0	0	0	0	
9	0	0	0	0	0	
10	0	0	0	0	0	
11	0	0	0	0	0	
12	2,571	2,571	0	0	0	
13	14,143	16,714	12,857	12,857	0	
14	11,571	28,286	16,714	29,572	0	
15	28,607	56,893	72,843	102,414	5,845	5,84
16	73,929	130,822	77,840	180,254	23,594	29,43
17	55,864	186,686	33,863	214,118	11,620	41,05
18	53,389	240,076	98,783	312,900	2,689	43,74
19	62,711	302,787	59,657	372,558	12,425	56,17
20	75,472	378,258	97,879	470,437	7,878	64,05
21	113,625	491,883	84,279	554,716	4,565	68,61
22	0	491,883	133,042	687,758	10,351	78,96
23	0	491,883	62,100	749,858	22,438	101,40
24	0	491,883	65,861	815,719	12,945	114,34
25	0	491,883	41,272	856,991	14,047	128,39
26	0	491,883	55,029	912,019	0	128,39
27	0	491,883	28,093	940,112	7,842	136,23
28	0	491,883	12,407	952,519	32,282	168,52
29	0	491,883	29,893	982,412	25,059	193,57
30	0	491,883	41,143	1,023,555	25,318	218,89
31	0	491,883	0	1,023,555	25,835	244,73
32	0	491,883	20,571	1,044,127	47,694	292,42
33	0	491,883	18,514	1,062,641	36,231	328,65
34	0	491,883	3,857	1,066,498	11,459	340,11
35	0	491,883	10,479	1,076,977	27,694	367,81
36	0	491,883	3,857	1,080,834	10,995	378,80
37	0	491,883	9,257	1,090,091	8,424	387,22
38	0	491,883	6,429	1,096,520	21,062	408,29
39	0	491,883	1,704	1,098,223	5,937	414,22
40	0	491,883	771	1,098,995	12,424	426,65
41	0	491,883	0	1,098,995	10,883	437,53
42	0	491,883	0	1,098,995	278	437,81
43	0	491,883	0	1,098,995	0	437,81
44	0	491,883	0	1,098,995	0	437,81
45	0	491,883	0	1,098,995	0	437,81
46	0	491,883	0	1,098,995	0	437,81
47	0	491,883	0	1,098,995	0	437,81
48	0	491,883	0	1,098,995	0	437,81
49	0	491,883	0	1,098,995	0	437,81
50	0	491,883	0	1,098,995	0	437,81
51	0	491,883	0	1,098,995	0	437,81
52	0	491,883	0	1,098,995	0	437,81
53	0	491,883	0	1,098,995	0	437,81
		,		, ,		- ,-

GRAPEFRUIT Grade P Dispatches by Export Region

(with Historical Data)

(Values expressed in 17.00kg equivalent cartons)





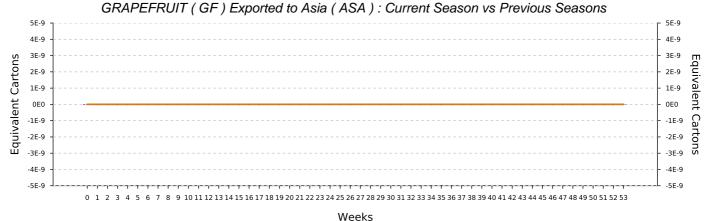
Week	2025 - Current	2025 - Cummulative	2024 - Current	2024 - Cummulative	2023 - Current	2023 - Cummulative
0	2025 - Current 0	2025 - Currimulative 0	2024 - Current 0	2024 - Curimulative 0		2020 - Garrinalative
1	0	0	0	0		
2	0	0	0	0	0	(
3	0	0	0	0		
4	0	0	0	0	0	(
5	0	0	0	0	0	(
6	0	0	0	0	0	(
7	0	0	0	0	0	(
8	0	0	0	0	0	(
9	0	0	0	0		(
10	0	0	0	0	0	(
11	0	0	0	0	0	(
12	0	0	0	0	0	(
13	0	0	0	0	0	(
14	0	0	0	0	0	(
15	0	0	643	643	0	(
16 17	0	0	0	643	0	(
17	0	0	0	643	0	(
19	0	0	0 386	643 1,029	0	(
20	0	0	0	1,029	0	(
21	0	0	0	1,029	0	(
22	0	0	0	1,029	0	(
23	0	0	0	1,029	0	-
24	0	0	0	1,029	0	(
25	0	0	1,157	2,186	0	(
26	0	0	0	2,186	0	(
27	0	0	0	2,186	0	(
28	0	0	0	2,186	0	(
29	0	0	0	2,186	0	(
30	0	0	0	2,186	0	(
31	0	0	0	2,186	0	(
32	0	0	0	2,186	0	(
33	0	0	0	2,186	0	(
34	0	0	0	2,186	0	(
35	0	0	0	2,186	0	(
36	0	0	0	2,186	0	(
37	0	0	0	2,186	0	(
38	0	0	0	2,186	0	(
39	0	0	0	2,186	0	(
40 41	0	0	0	2,186	0	(
41 42	0	0	0	2,186	0	(
42	0	0	0	2,186	0	
43	0	0	0	2,186 2,186	0	
45	0	0	0	2,186	0	
46	0	0	0	2,186	0	
47	0	0	0	2,186	0	,
48	0	0	0	2,186	0	
49	0	0	0	2,186	0	
50	0	0	0	2,186	0	1
51	0	0	0	2,186	0	1
52	0	0	0	2,186	0	
53	0	0	0	2,186	0	(

(with Historical Data)

GRAPEFRUIT Grade P Dispatches by Export Region

(Values expressed in 17.00kg equivalent cartons)





— 2025 - Cummulative — 2024 - Cummulative — 2023 - Cummulative 📘 2025 📘 2024 📕 2023]
---	---

Week	2025 - Current	2025 - Cummulative	2024 - Current	2024 - Cummulative	2023 - Current	2023 - Cummulative
0	0	0	0	0	0	C
1	0	0	0	0	0	C
2	0	0	0	0	0	C
3	0	0	0	0	0	C
4	0	0	0	0	0	C
5	0	0	0	0	0	C
6	0	0	0	0	0	C
7	0	0	0	0	0	C
8	0	0	0	0	0	C
9	0	0	0	0	0	C
10	0	0	0	0	0	C
11	0	0	0	0	0	C
12	0	0	0	0	0	C
13	0	0	0	0	0	C
14	0	0	0	0	0	C
15	0	0	0	0	0	C
16	0	0	0	0	0	C
17	0	0	0	0	0	C
18	0	0	0	0	0	C
19	0	0	0	0	0	C
20	0	0	0	0	0	C
21	0	0	0	0	0	C
22	0	0	0	0	0	C
23	0	0	0	0	0	C
24	0	0	0	0	0	(
25	0	0	0	0	0	(
26	0	0	0	0		(
27	0	0	0	0		(
28	0	0	0	0	0	(
29	0	0	0	0		(
30	0	0	0	0	0	(
31	0	0	0	0	0	(
32	0	0	0	0		(
33	0	0	0	0	0	C
34	0	0	0	0	0	(
35	0	0	0	0		(
36	0	0	0	0	0	(
37	0	0	0	0		C
38	0	0	0	0		C
39	0	0	0	0		C
40	0	0	0	0		C
41	0	0	0	0		(
42	0	0	0	0		(
43	0	0	0	0		(
44	0	0	0	0		(
45	0	0	0	0		(
46	0	0	0	0		(
47	0	0	0	0		(
48	0	0	0	0		(
49	0	0	0	0		(
50	0	0	0	0		(
51	0	0	0	0		(
52	0	0	0	0		
53	0	0	0	0		

GRAPEFRUIT Grade P Dispatches by Export Region

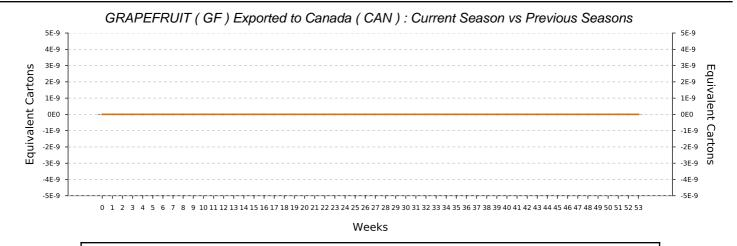
(with Historical Data)

2025 - Cummulative

(Values expressed in 17.00kg equivalent cartons)

2023 - Cummulative
 2025





2024 - Cummulative -

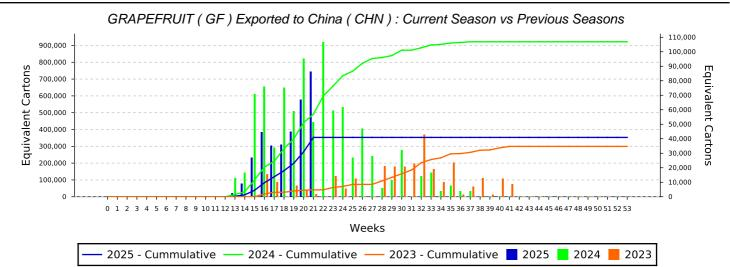
Week	2025 - Current	2025 - Cummulative	2024 - Current	2024 - Cummulative	2023 - Current	2023 - Cummulative
0	2025 - Current 0	2025 - Cummulative 0		2024 - Cummulative 0		
1	0	0	0	0	0	
2	0	0	0	0	0	
3	0	0	0	0	0	
4	0	0	0	0	0	
5	0	0		0	0	
6			0			
7	0	0	0	0	0	
	0	0	0	0	0	
8	0	0	0	0	0	
9	0	0	0	0	0	
10	0	0	0	0	0	
11	0	0	0	0	0	
12	0	0	0	0	0	
13	0	0	0	0	0	
14	0	0	0	0	0	
15	0	0	0	0	0	
16	0	0	0	0	0	
17	0	0	0	0	0	
18	0	0	0	0	0	
19	0	0	0	0	0	
20	0	0	0	0	0	
21	0	0	0	0	0	
22	0	0	0	0	0	
23	0	0	0	0	0	
24	0	0	0	0	0	
25	0	0	0	0	0	
26	0	0	0	0	0	
27	0	0	0	0	0	
28	0	0	0	0	0	
29				0	0	
30	0	0	0			
31	0	0	0	0	0	
32	0	0	0	0	0	
	0	0	0	0	0	
33	0	0	0	0	0	
34	0	0	0	0	0	
35	0	0	0	0	0	
36	0	0	0	0	0	
37	0	0	0	0	0	
38	0	0	0	0	0	
39	0	0	0	0	0	
40	0	0	0	0	0	
41	0	0	0	0	0	
42	0	0	0	0	0	
43	0	0	0	0	0	
44	0	0	0	0	0	
45	0	0	0	0	0	
46	0	0	0	0	0	
47	0	0	0	0	0	
48	0	0	0	0	0	
49	0	0	0	0	0	
50	0	0	0	0	0	
51	0	0	0	0	0	
52	0	0		0	0	
53	0	0	0	0		

GRAPEFRUIT Grade P Dispatches by Export Region

(with Historical Data)

(Values expressed in 17.00kg equivalent cartons)





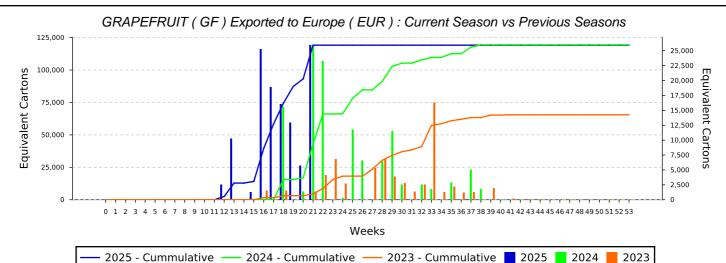
Week	2025 - Current	2025 - Cummulative	2024 - Current	2024 - Cummulative	2023 - Current	2023 - Cummulativ
0	0	0	0	0	0	
1	0	0	0	0	0	
2	0	0	0	0	0	
3	0	0	0	0	0	
4	0	0	0	0	0	
5	0	0	0	0	0	
6	0	0	0	0	0	
7	0	0	0	0	0	
8	0	0	0	0	0	
9	0	0	0	0	0	
10	0	0	0	0	0	
11	0	0	0	0	0	
12	0	0	0	0	0	
13	2,571	2,571	12,857	12,857	0	
14	9,000	11,571	16,714	29,572	0	
15	27,000	38,572	70,848	100,419	974	
16	44,743	83,315	75,937	176,356	15,617	1
17	35,357	118,672	33,863	210,220	10,020	2
18	36,000	154,672	75,373	285,592	0,020	2
19			,		*	
20	44,839	199,511	59,272	344,864	7,802	
21	67,018	266,529	95,244	440,108	4,772	3
22	86,336	352,865	51,557	491,665	1,741	4
	0	352,865	106,878	598,543	113	4
23	0	352,865	59,529	658,071	14,202	5
24	0	352,865	61,747	719,818	5,792	6
25	0	352,865	27,064	746,882	12,424	7
26	0	352,865	47,186	794,068	0	7
27	0	352,865	28,093	822,161	0	7
28	0	352,865	5,914	828,075	21,035	9
29	0	352,865	11,571	839,647	20,894	11
30	0	352,865	32,143	871,790	20,894	13
31	0	352,865	0	871,790	22,824	15
32	0	352,865	14,143	885,933	43,059	20
33	0	352,865	16,714	902,647	19,200	22
34	0	352,865	3,857	906,504	10,165	23
35	0	352,865	7,586	914,090	23,718	25
36	0	352,865	3,857	917,947	1,553	25
37	0	352,865	3,857	921,804	7,059	26
38	0	352,865	0	921,804	12,933	27
39	0	352,865	0	921,804	1,553	27
40	0	352,865	0	921,804	12,424	29
41	0	352,865	0	921,804	8,756	29
42	0	352,865	0	921,804	0,730	29
43	0	352,865	0	921,804	0	29
44	0				0	
45		352,865	0	921,804		29
	0	352,865	0	921,804	0	29
46	0	352,865	0	921,804	0	29
47	0	352,865	0	921,804	0	29
48	0	352,865	0	921,804	0	29
49	0	352,865	0	921,804	0	29
50	0	352,865	0	921,804	0	29
51	0	352,865	0	921,804	0	29
52	0	352,865	0	921,804	0	29
53	0	352,865	0	921,804	0	29

GRAPEFRUIT Grade P Dispatches by Export Region

(with Historical Data)

(Values expressed in 17.00kg equivalent cartons)





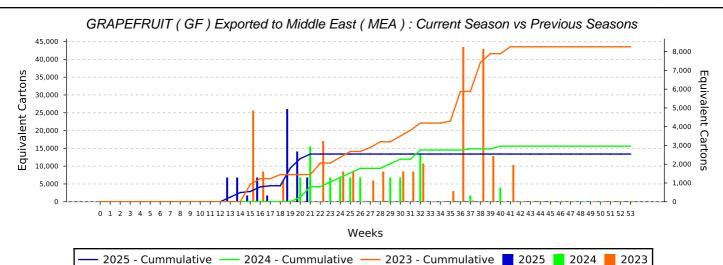
Week	2025 - Current	2025 - Cummulative	2024 - Current	2024 - Cummulative	2023 - Current	2023 - Cummulative
0	0	0	2024 - Garrena 0	0 O	2023 - Ourient 0	2023 - Oummalative
1	0	0	0	0	0	
2	0	0	0	0	0	
3	0	0	0	0	0	
4	0	0	0	0	0	
5	0	0	0	0	0	
6	0	0	0	0	0	
7	0	0	0	0	0	
8	0	0	0	0	0	
9	0	0	0	0	0	
10	0	0	0	0	0	
11	0	0	0	0	0	
12	2,571	2,571	0	0	0	
13	10,286	12,857	0	0	0	
14	10,280	12,857	0	0	0	
15	1,286	14,143	0	0	0	
16	25,329	39,472	0	0	1,553	1,55
17	18,900	58,372	0	0	1,553	1,55
18	18,900	58,372 74,475	15,589	15,589	1,553	3,10
19	16,104	74,475 87,397	15,589	15,589	1,553	3,10
20				16,939	0	
21	5,786 26,004	93,182	1,350 25,907			3,10 4,51
22		119,186		42,847	1,412	
23	0	119,186	23,271	66,118	4,167	8,68
23	0	119,186	257	66,118	6,824	15,50
25		119,186		66,375	2,706	18,21
26	0	119,186	11,764	78,139	0	18,21
27	0	119,186	6,557	84,697	0	18,21
28	0	119,186	0	84,697	5,294	23,50
29	0	119,186	6,493	91,190	6,824	30,33
30	0	119,186	11,571	102,761	3,882	34,21
31	0	119,186	2,571	105,332	2,824	37,03
32	0	119,186	0	105,332	1,412	38,44
33	0	119,186	2,571	107,904	2,588	41,03
33	0	119,186	1,800	109,704	16,325	57,36
	0	119,186	0	109,704	1,294	58,68
35	0	119,186	2,893	112,597	2,224	60,88
36	0	119,186	0	112,597	1,183	62,06
37	0	119,186	5,079	117,675	1,294	63,35
38 39	0	119,186	1,800	119,475	0	63,38
	0	119,186	0	119,475	1,942	65,30
40	0	119,186	0	119,475	0	65,30
41	0	119,186	0	119,475	179	65,47
42	0	119,186	0	119,475	0	65,47
43	0	119,186	0	119,475	0	65,47
44	0	119,186	0	119,475	0	65,47
45	0	119,186	0	119,475	0	65,47
46	0	119,186	0	119,475	0	65,47
47	0	119,186	0	119,475	0	65,47
48	0	119,186	0	119,475	0	65,47
49	0	119,186	0	119,475	0	65,47
50	0	119,186	0	119,475	0	65,47
51	0	119,186	0	119,475	0	65,47
52	0	119,186	0	119,475	0	65,47
53	0	119,186	0	119,475	0	65,47

GRAPEFRUIT Grade P Dispatches by Export Region

(with Historical Data)

(Values expressed in 17.00kg equivalent cartons)



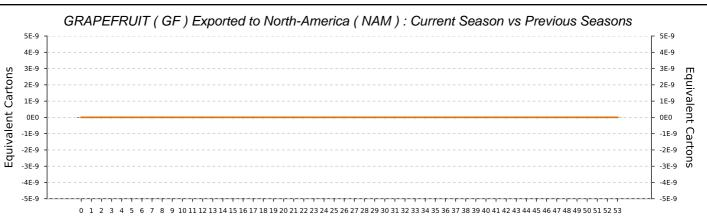


Week	2025 - Current	2025 - Cummulative	2024 - Current	2024 - Cummulative	2023 - Current	2023 - Cummulative
0	0	0	0	0	0	q
1	0	0	0	0	0	q
2	0	0	0	0	0	q
3	0	0	0	0	0	q
4	0	0	0	0	0	q
5	0	0	0	0	0	Q
6	0	0	0	0	0	Q
7	0	0	0	0	0	Q
8	0	0	0	0	0	Q
9	0	0	0	0	0	Q
10	0	0	0	0	0	C
11	0	0	0	0	0	C
12	0	0	0	0	0	C
13	1,286	1,286	0	0	0	C
14	1,286	2,571	0	0	0	C
15	321	2,893	0	0	4,871	4,871
16	1,286	4,179	0	0	1,624	6,494
17	321	4,500	0	0	0	6,494
18	0	4,500	0	0	1,136	7,631
19	4,950	9,450	0	0	0	7,631
20	2,668	12,118	1,286	1,286	0	7,631
21	1,286	13,404	2,957	4,243	0	7,631
22	0	13,404	0	4,243	3,247	10,878
23	0	13,404	1,286	5,529	0	10,878
24	0	13,404	1,286	6,814	1,624	12,501
25	0	13,404	1,286	8,100	1,624	14,125
26	0	13,404	1,286	9,386	0	14,125
27	0	13,404	0	9,386	1,136	15,261
28	0	13,404	0	9,386	1,600	16,861
29	0	13,404	1,286	10,671	0	16,861
30	0	13,404	1,286	11,957	1,600	18,461
31	0	13,404	0	11,957	1,600	20,061
32	0	13,404	2,571	14,529	2,047	22,108
33	0	13,404	0	14,529	0	22,108
34	0	13,404	0	14,529	0	22,108
35	0	13,404	0	14,529	576	22,685
36	0	13,404	0	14,529	8,259	30,944
37	0	13,404	321	14,850	71	31,014
38	0	13,404	0	14,850	8,129	39,144
39	0	13,404	0	14,850	2,442	41,585
40	0	13,404	771	15,621	0	41,585
41	0	13,404	0	15,621	1,948	43,534
42	0	13,404	0	15,621	0	43,534
43	0	13,404	0	15,621	0	43,534
44	0	13,404	0	15,621	0	43,534
45	0	13,404	0	15,621	0	43,534
46	0	13,404	0	15,621	0	43,534
47	0	13,404	0	15,621	0	43,534
48	0	13,404	0	15,621	0	43,534
49	0	13,404	0	15,621	0	43,534
50	0	13,404	0	15,621	0	43,534
51	0	13,404	0	15,621	0	43,534
52	0	13,404	0	15,621	0	43,534
53	0	13,404	0	15,621	0	43,534

GRAPEFRUIT Grade P Dispatches by Export Region

(with Historical Data) (Values expressed in 17.00kg equivalent cartons)







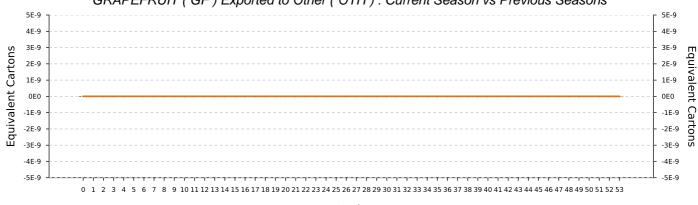
Week	2025 - Current	2025 - Cummulative	2024 - Current	2024 - Cummulative	2023 - Current	2023 - Cummulative
0	0	0	0	0	0	C
1	0	0	0	0	0	C
2	0	0	0	0	0	C
3	0	0	0	0	0	C
4	0	0	0	0	0	C
5	0	0	0	0	0	C
6	0	0	0	0	0	C
7	0	0	0	0	0	C
8	0	0	0	0	0	C
9	0	0	0	0	0	C
10	0	0	0	0	0	C
11	0	0	0	0	0	C
12	0	0	0	0	0	C
13	0	0	0	0	0	C
14	0	0	0	0	0	C
15	0	0	0	0	0	C
16	0	0	0	0	0	C
17	0	0	0	0	0	C
18	0	0	0	0	0	C
19	0	0	0	0	0	C
20	0	0	0	0	0	C
21	0	0	0	0	0	C
22	0	0	0	0	0	C
23	0	0	0	0	0	C
24	0	0	0	0	0	(
25	0	0	0	0	0	(
26	0	0	0	0		(
27	0	0	0	0		(
28	0	0	0	0	0	(
29	0	0	0	0		(
30	0	0	0	0	0	(
31	0	0	0	0	0	(
32	0	0	0	0		(
33	0	0	0	0	0	C
34	0	0	0	0	0	(
35	0	0	0	0		(
36	0	0	0	0	0	(
37	0	0	0	0		C
38	0	0	0	0		C
39	0	0	0	0		C
40	0	0	0	0		C
41	0	0	0	0		(
42	0	0	0	0		(
43	0	0	0	0		(
44	0	0	0	0		(
45	0	0	0	0		(
46	0	0	0	0		(
47	0	0	0	0		(
48	0	0	0	0		(
49	0	0	0	0		(
50	0	0	0	0		(
51	0	0	0	0		(
52	0	0	0	0		
53	0	0	0	0		

GRAPEFRUIT Grade P Dispatches by Export Region

(Values expressed in 17.00kg equivalent cartons) (with Historical Data)



GRAPEFRUIT (GF) Exported to Other (OTH): Current Season vs Previous Seasons



— 2025 - Cummulative	— 2024 - Cummulative -	— 2023 - Cummulative	2025	2024	2023

Week	2025 - Current	2025 - Cummulative	2024 - Current	2024 - Cummulative	2023 - Current	2023 - Cummulative
0	0	0	0	0	0	C
1	0	0	0	0	0	C
2	0	0	0	0	0	C
3	0	0	0	0	0	C
4	0	0	0	0	0	C
5	0	0	0	0	0	C
6	0	0	0	0	0	C
7	0	0	0	0	0	C
8	0	0	0	0	0	C
9	0	0	0	0	0	C
10	0	0	0	0	0	C
11	0	0	0	0	0	C
12	0	0	0	0	0	C
13	0	0	0	0	0	C
14	0	0	0	0	0	C
15	0	0	0	0	0	C
16	0	0	0	0	0	C
17	0	0	0	0	0	C
18	0	0	0	0	0	C
19	0	0	0	0	0	C
20	0	0	0	0	0	C
21	0	0	0	0	0	C
22	0	0	0	0	0	C
23	0	0	0	0	0	C
24	0	0	0	0	0	(
25	0	0	0	0	0	(
26	0	0	0	0		(
27	0	0	0	0		(
28	0	0	0	0	0	(
29	0	0	0	0		(
30	0	0	0	0	0	(
31	0	0	0	0	0	(
32	0	0	0	0		(
33	0	0	0	0	0	C
34	0	0	0	0	0	(
35	0	0	0	0		(
36	0	0	0	0	0	(
37	0	0	0	0		C
38	0	0	0	0		(
39	0	0	0	0		C
40	0	0	0	0		C
41	0	0	0	0		(
42	0	0	0	0		(
43	0	0	0	0		(
44	0	0	0	0		(
45	0	0	0	0		(
46	0	0	0	0		(
47	0	0	0	0		(
48	0	0	0	0		(
49	0	0	0	0		(
50	0	0	0	0		(
51	0	0	0	0		(
52	0	0	0	0		
53	0	0	0	0		

GRAPEFRUIT Grade P Dispatches by Export Region

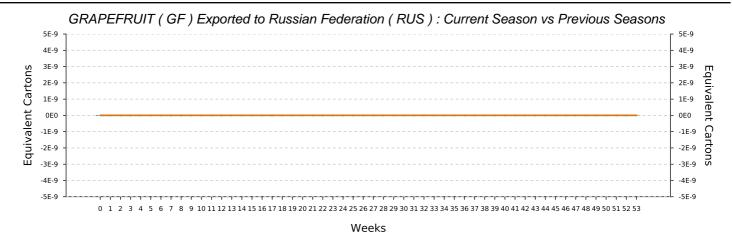
(Values expressed in 17.00kg equivalent cartons)

2023 - Cummulative 2025



(with Historical Data)

2025 - Cummulative



2024 - Cummulative

Week 2024 - Current 2023 - Current 2023 - Cummulative

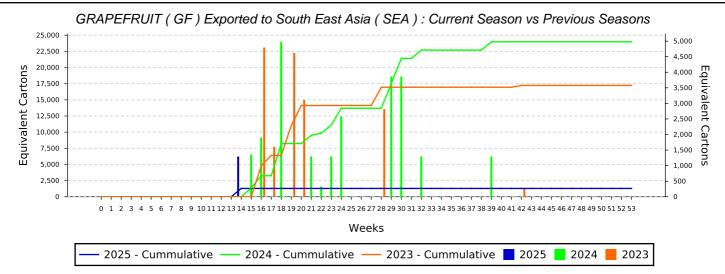
Indemnity:

GRAPEFRUIT Grade P Dispatches by Export Region

(with Historical Data)

(Values expressed in 17.00kg equivalent cartons)





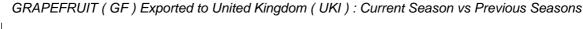
Week	2025 - Current	2025 - Cummulative	2024 - Current	2024 - Cummulative	2023 - Current	2023 - Cummulative
0	0	0	0	0	0	(
1	0	0	0	0	0	(
2	0	0	0	0	0	(
3	0	0	0	0	0	(
4	0	0	0	0	0	(
5	0	0	0	0	0	(
6	0	0	0	0	0	(
7	0	0	0	0	0	(
8	0	0	0	0	0	(
9	0	0	0	0	0	(
10	0	0	0	0	0	(
11	0	0	0	0	0	(
12	0	0	0	0	0	(
13	0	0	0	0	0	(
14	1,286	1,286	0	0	0	(
15	0	1,286	1,352	1,352	0	(
16	0	1,286	1,903	3,255	4,800	4,800
17	0	1,286	0	3,255	1,600	6,400
18	0	1,286	4,979	8,234	0	6,400
19	0	1,286	0	8,234	4,622	11,022
20	0	1,286	0	8,234	3,106	14,128
21	0	1,286	1,286	9,520	0	14,128
22	0	1,286	321	9,841	0	14,128
23	0	1,286	1,286	11,127	0	14,128
24	0	1,286	2,571	13,698	0	14,128
25	0	1,286	0	13,698	0	14,128
26	0	1,286	0	13,698	0	14,128
27	0	1,286	0	13,698	0	14,128
28	0	1,286	0	13,698	2,824	16,952
29	0	1,286	3,857	17,555	0	16,952
30	0	1,286	3,857	21,413	0	16,952
31	0	1,286	0	21,413	0	16,952
32	0	1,286	1,286	22,698	0	16,952
33	0	1,286	0	22,698	0	16,952
34	0	1,286	0	22,698	0	16,952
35	0	1,286	0	22,698	0	16,952
36	0	1,286	0	22,698	0	16,952
37	0	1,286	0	22,698	0	16,952
38	0	1,286	0	22,698	0	16,952
39	0	1,286	1,286	23,984	0	16,952
40	0	1,286	0	23,984	0	16,952
41	0	1,286	0	23,984	0	16,952
42	0	1,286	0	23,984	278	17,229
43	0	1,286	0	23,984	0	17,229
44	0	1,286	0	23,984	0	17,229
45	0	1,286	0	23,984	0	17,229
46	0	1,286	0	23,984	0	17,229
47	0	1,286	0	23,984	0	17,229
48	0	1,286	0	23,984	0	17,229
49	0	1,286	0	23,984	0	17,229
50	0	1,286	0	23,984	0	17,22
51	0	1,286	0	23,984	0	17,22
52	0	1,286	0	23,984	0	17,229
53	0	1,286	0	23,984	0	17,229
	ı o	1,200	U	20,904	U	11,223

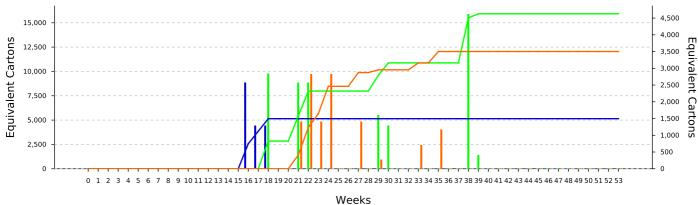
GRAPEFRUIT Grade P Dispatches by Export Region

(with Historical Data)

(Values expressed in 17.00kg equivalent cartons)







2025 - Cummulative 2024 - Cummulative 2023 - Cummulative 2025 2024

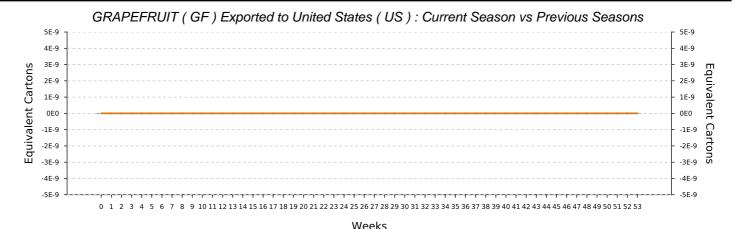
Week	2025 - Current	2025 - Cummulative	2024 - Current	2024 - Cummulative	2023 - Current	2023 - Cummulative
0	0	0	0	0	0	q
1	0	0	0	0	0	q
2	0	0	0	0	0	q
3	0	0	0	0	0	q
4	0	0	0	0	0	q
5	0	0	0	0	0	q
6	0	0	0	0	0	q
7	0	0	0	0	0	Q
8	0	0	0	0	0	C
9	0	0	0	0	0	C
10	0	0	0	0	0	C
11	0	0	0	0	0	C
12	0	0	0	0	0	C
13	0	0	0	0	0	C
14	0	0	0	0	0	C
15	0	0	0	0	0	C
16	2,571	2,571	0	0	0	C
17	1,286	3,857	0	0	0	C
18	1,286	5,143	2,842	2,842	0	C
19	0	5,143	0	2,842	0	C
20	0	5,143	0	2,842	0	C
21	0	5,143	2,571	5,413	1,412	1,412
22	0	5,143	2,571	7,985	2,824	4,235
23	0	5,143	0	7,985	1,412	5,647
24	0	5,143	0	7,985	2,824	8,471
25	0	5,143	0	7,985	0	8,471
26	0	5,143	0	7,985	0	8,471
27	0	5,143	0	7,985	1,412	9,882
28	0	5,143	0	7,985	0	9,882
29	0	5,143	1,607	9,592	282	10,165
30	0	5,143	1,286	10,878	0	10,165
31	0	5,143	0	10,878	0	10,165
32	0	5,143	0	10,878	0	10,165
33	0	5,143	0	10,878	706	10,871
34	0	5,143	0	10,878	0	10,871
35	0	5,143	0	10,878	1,176	12,047
36	0	5,143	0	10,878	0	12,047
37	0	5,143	0	10,878	0	12,047
38	0	5,143	4,629	15,506	0	12,047
39	0	5,143	418	15,924	0	12,047
40	0	5,143	0	15,924	0	12,047
41	0	5,143	0	15,924	0	12,047
42	0	5,143	0	15,924	0	12,047
43	0	5,143	0	15,924	0	12,047
44	0	5,143	0	15,924	0	12,047
45	0	5,143	0	15,924	0	12,047
46	0	5,143	0	15,924	0	12,047
47	0	5,143	0	15,924	0	12,047
48	0	5,143	0	15,924	0	12,047
49	0	5,143	0	15,924	0	12,047
50	0	5,143	0	15,924	0	12,047
51	0	5,143	0	15,924	0	12,047
52	0	5,143	0	15,924	0	12,047
53	0	5,143	0	15,924	0	12,047

GRAPEFRUIT Grade P Dispatches by Export Region

(Values expressed in 17.00kg equivalent cartons)



(with Historical Data)



	—— 2025 - Cummulative —— 2024 - Cummulative —— 2023 - Cummulative 📘 2025 📘 2024 📘 2023						
I	Week	2025 - Current	2025 - Cummulative	2024 - Current	2024 - Cummulative	2023 - Current	2023 - Cummula
	0	0	0	0	0	0	
	1	0	0	0	0	0	
	2	0	0	0	0	0	
	3	0	0	0	0	0	
	4	0	0	0	0	0	
	5	0	0	0	0	0	
	6	0	0	0	0	0	
	7	0	0	0	0	0	

Ь	0	0	0	0	0	1 9
7	0	0	0	0	0	q
8	0	0	0	0	0	a
9	0	0	0	0	0	d
10	0	0	0	0	0	d
11	0	0	0	0	0	d
12	0	0	0	0	0	d
13	0	0	0	0	0	d
14	0	0	0	0	0	d
15	0		0	0	0	q
16	0	0	0	0	0	a
17	0	0	0	0	0	a
18	0	0	0	0	0	a
19	0	0	0	0	0	a
20	0		0	0	0	a
21	0	0	0	0	0	a
22	0	0	0	0	0	a
23	0		0	0	0	a
24	0		0	0	0	a
25	0	0	0	0	0	a
26	0		0	0	·	
27	0		0	0		
28	0		0	0		
29	0		0	0		
30	0		0	0	0	d
31	0		0	0		
32	0		0	0		
33	0		0	0		
34	0		0	0	·	
35	0		0	0		
36	0		0	0		
37	0		0	0		
38	0		0	0		
39	0		0	0		
40	0		0	0		
41	0		0	0		
42	0		0	0		
43	0		0	0		
44	0		0	0		
45	0		0	0		
46	0		0	0		
47	0		0	0		
48	0		0	0		
49	0		0	0		
50	0		0	0		
51	0	0	0	0	0	q

52

53

0

0

Indemnity:

Agri-hub shall take all reasonable precautions to ensure that any information and data provided by Agri-hub from its information sources are correct. Neither Agri-hub nor any of its directors, employees or information sources take any responsibility for action or losses that might occur as a result of the usage of this information.

0

0

0

0

0

GRAPEFRUIT Grade P Dispatches by Export Region



(with Historical Data)

(Values expressed in 17.00kg equivalent cartons)



Glossary of Key Terms

Actual Cartons (ActCtn)

• Number of cartons that are on a pallet as provided by data source. (The number cartons can differ depending on the pack type code e.g. J60B has 2 cartons, and A15C has 80 cartons)

Country of Origin

Reports are based on South African exports only. The country of origin code in the data source is ZA.

Equivalent Cartons (EqvCtns)

- The net mass provided by the data source, divided by the standard mass as per commodity.
- Nett mass is validated to be within certain tolerance based on pack type codes. e.g. Grapes standard mass is
 4.5 kg where the Oranges are 15kg and Grapefruit is at 17kg

Pallet Quantity (Plt_Qty)

The Pallet Quantity provided by data source. No distinction is made between pallet types

Port Of Loading (POL)

Port of Loading

Shipped Date

- Shipped date is the sail date from the Port of Loading for the vessel.
- Pomefruit & Stonefruit Shipped Date / Export Week is the date of the last South African port of loading
- (Initially the shipped date is received from the data source.
 The vessel sail date is updated according to Marine traffic and Transnet to use the actual shipped dates)

Shipped_week

- The week of the year, starting on a Monday, derived from the shipped date.
- Pome and Stone fruit use Shipped_week_za in this field.

Shipped_week_pol

• The week of the year, starting on a Monday, derived from the shipped date when the vessel left the port.

Shipped week za

• The week of the year, starting on a Monday, derived from the shipped date when the vessel left the last South African POL. (NOT the port the container was loaded in)

Indemnity

Note: The airfreight volumes are supplied by PPECB.

GRAPEFRUIT Grade P Dispatches by Export Region



(with Historical Data)

(Values expressed in 17.00kg equivalent cartons)



Glossary of Key Terms

Year To Date (YTD)

Year To Date (YTD) Data for the current season. The season dates are managed on commodity level.

Page: 16