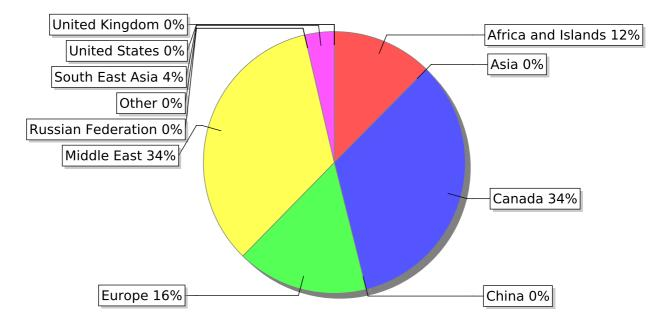
agrihub ORANGES Despatch Summary per Export (Values expressed in 15.00kg equivalent cartons)



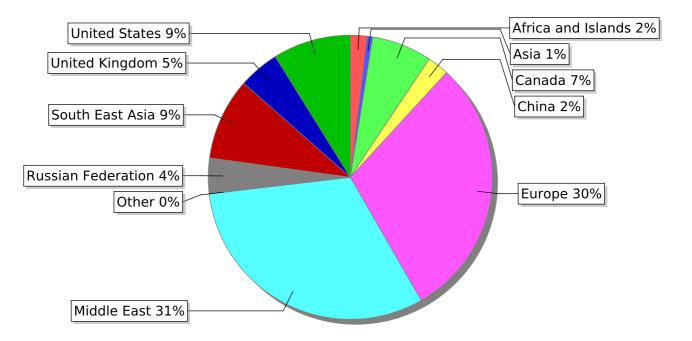
(with Historical Data)

NAVELS (NV): Current Season vs Previous Season

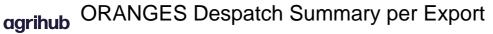
Current Season (2025) (YTD)



Previous Season (2024) (YTD)

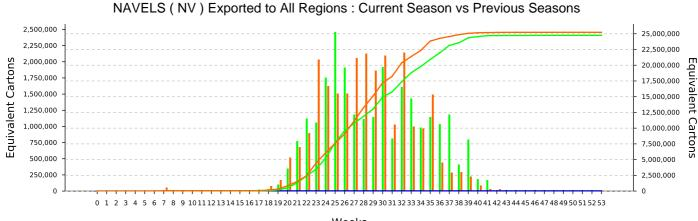


Indemnity:



(Values expressed in 15.00kg equivalent cartons)





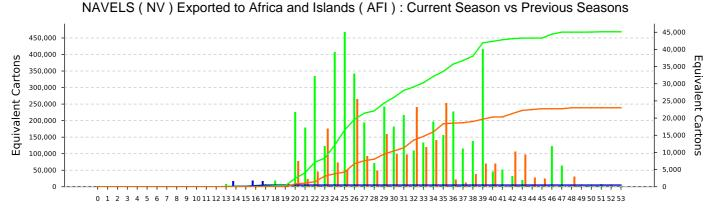
			Weeks			
2025 - c	ummulative —	– 2024 - cumm	ulative — 20)23 - cummulati	ive 🗖 2025 📕	2024 📕 2
Week	2025 - Current	2025 - Cummulative	2024 - Current	2024 - Cummulative	2023 - Current	2023 - Cummulat
0	0	0	0	0	0	
1	0	0	0	0	0	
2	0	0	0	0	0	
3	0	0	0	0	0	
4	0	0	0	0	0	
5	0	0	2,413	2,413	0	
6	0	0	774	3,187	0	
7	0	0	0	3,187	52,870	5
8	0	0	0	3,187	0	5
9	0	0	0	3,187	0	5
10	0	0	0	3,187	0	5
11	0	0	0	3,187	0	5
12	143	143	0	3,187	0	5
13	0	143	832	4,019	5,283	5
	6,656	6,799	5,120	9,139	0	ŧ
15 16	582	7,382	1,595	10,733	969	E
10	13,289	20,670	11,612	22,345	1,400	6
17	11,175	31,845	23,781	46,126	13,852	7
18	0	31,845	29,068	75,194	76,273	15
20	0	31,845	97,147	172,341	168,084	31
20	0	31,845	348,217	520,558	518,012	83
21	0	31,845	772,037	1,292,595	678,477	1,51
22	0	31,845 31,845	1,118,128	2,410,723	897,693	2,41
23	0	- /	1,055,128 1,755,909	3,465,851	2,029,536	4,44
25	0	31,845 31,845	2,455,583	5,221,760 7,677,343	1,623,474	7,56
26	0	31,845	1,910,417	9,587,760	1,503,346	9,07
27	0	31,845	1,184,125	10,771,886	2,055,276	9,07
28	0	31,845	1,114,537	11,886,423	2,126,829	13,26
29	0	31,845	1,145,545	13,031,968	1,859,001	15,11
30	0	31,845	1,920,157	14,952,125	2,092,002	17,21
31	0	31,845	813,087	15,765,212	1,024,914	18,23
32	0	31,845	1,608,877	17,374,089	2,144,417	20,38
33	0	31,845	1,432,647	18,806,736	994,092	21,37
34	0	31,845	981,140	19,787,875	964,366	22,33
35	0	31,845	1,141,860	20,929,735	1,490,386	23,82
36	0	31,845	1,035,984	21,965,719	440,008	24,26
37	0	31,845	1,183,352	23,149,071	286,637	24,55
38	0	31,845	407,089	23,556,160	294,785	24,85
39	0	31,845	796,785	24,352,945	221,060	25,07
40	0	31,845	187,771	24,540,716	83,379	25,15
41	0	31,845	169,264	24,709,980	30,743	25,18
42	0	31,845	3,183	24,713,163	28,493	25,21
43	0	31,845	15,833	24,728,996	9,376	25,22
44	0	31,845	1,457	24,730,453	2,758	25,22
45	0	31,845	0	24,730,453	2,355	25,22
46	0	31,845	11,840	24,742,292	0	25,22
47	0	31,845	6,157	24,748,449	0	25,22
48	0	31,845	0	24,748,449	2,938	25,23
49	0	31,845	0	24,748,449	0	25,23
50	0	31,845	250	24,748,699	0	25,23
51	0	31,845	797	24,749,496	0	25,23
52	0	31,845	0	24,749,496	0	25,23
53	0	31,845	0	24,749,496	0	25,23

Agri-hub shall take all reasonable precautions to ensure that any information and data provided by Agri-hub from its information sources are correct. Neither Agri-hub nor any of its directors, employees or information sources take any responsibility for action or losses that might occur as a result of the usage of this information.

Indemnity:

(Values expressed in 15.00kg equivalent cartons)



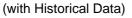


Weeks

Week	2025 - Current	2025 - Cummulative	2024 - Current	2024 - Cummulative	2023 - Current	2023 - Cummulative
0	0	0	0	0	0	
1	0	0	0	0	0	(
2	0	0	0	0	0	(
3	0	0	0	0	0	(
4	0	0	0	0	0	(
5	0	0	0	0	0	(
6	0	0	0	0	0	(
7	0	0	0	0	0	(
8	0	0	0	0	0	(
9	0	0	0	0	0	(
10	0	0	0	0	0	
11	0	0	0	0	0	
12	0	0	0	0	0	
13	0	0	832	832	0	
14	1,664	1,664	0	832	0	(
15	0	1,664	0	832	0	(
16	1,773	3,437	0	832	0	(
17	1,641	5,078	291	1,123	0	(
18	0	5,078	1,862	2,985	0	(
19	0	5,078	250	3,234	862	862
20	0	5.078	21,775	25,009	7,571	8,432
21	0	5.078	17,289	42,298	2,326	10,758
22	0	5,078	32,235	74,533	4,467	15,225
23	0	5,078	11,894	86,428	16,954	32,180
24	0	5,078	39,268	125,696	7,074	39.254
25	0	5,078	45,135	170,831	4,938	44,192
26	0	5,078	33,038	203,869	25,524	69,716
27	0	5.078	18,644	222,513	8,923	78,638
28	0	5,078	6,905	229,418	4,724	83,362
29	0	5,078	23,389	252,807	15,358	98,719
30	0	5,078	17,475	270,282	9,525	108,24
31	0	5.078	20,970	291,252	9,420	117,664
32	0	5,078	10,607	301,859	23,186	140.85
33	0	5,078	12,826	314,684	11,592	152,443
34	0	5,078	19,020	333,704	13,552	165,995
35	0	5,078	15,085	348,789	24,361	190,356
36	0	5,078	21,916	370,705	2,079	192,435
37	0	5,078	11,101	381,807	1,239	193,674
38	0	5,078	13,310	395,117	3,785	197,459
39	0	5,078	40,085	435,202	6,762	204,22
40	0	5,078	4,390	439,593	6,757	210,978
41	0	5,078	5,020	444,613	180	211,158
42	0	5,078	3,100	447,713	10,294	221,452
43	0	5,078	1,928	449,640	9,376	230,828
44	0	5,078	0	449,640	2,758	233,586
45	0	5,078	0	449,640	2,355	235,942
46	0	5,078	11,840	461,480	0	235,942
47	0	5,078	6,157	467,637	0	235,942
48	0	5,078	0	467,637	2,938	238,87
49	0	5,078	0	467,637	0	238,87
50	0	5,078	250	467,886	0	238,87
51	0	5,078	797	468,684	0	238,87
52	0	5,078	0	468,684	0	238,879
53	0	5,078	0	468,684	0	238,879

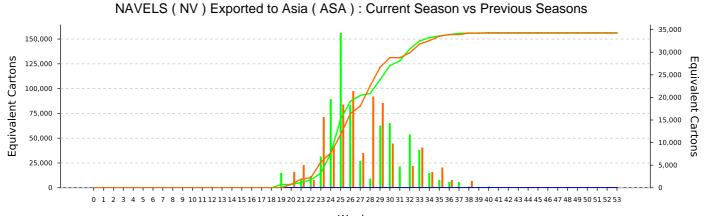
Indemnity:





(Values expressed in 15.00kg equivalent cartons)



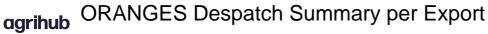


Weeks

— 2025 - Cummulative — 2024 - Cummulative — 2023 - Cummulative 📕 2025 📕 2024 📕 2023

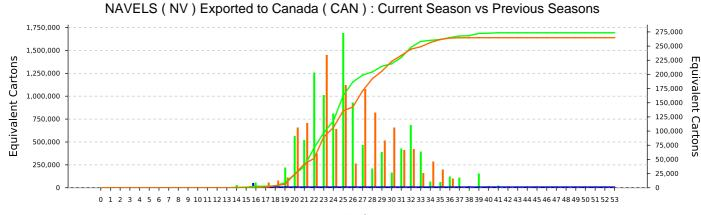
Week	2025 - Current	2025 - Cummulative	2024 - Current	2024 - Cummulative	2023 - Current	2023 - Cummulative
0	0	0	0	0	0	
1	0	0	0	0	0	
2	0	0	0	0	0	
3	0	0	0	0	0	
4	0	0	0	0	0	
5	0	0	0	0	0	
6	0	0	0	0	0	
7	0	0	0	0	0	
8	0	0	0	0	0	
9	0	0	0	0	0	
10	0	0	0	0	0	
11	0	0	0	0	0	
12	0	0	0	0	0	
13	0	0	0	0	0	
14	0	0	0	0	0	
15	0	0	0	0	0	
16	0	0	0	0	0	
17	0	0	0	0	0	
18	0	0	0	0	0	
19	0	0	3,245	3,245	0	
20	0	0	0	3,245	3,499	3,49
21	0	0	2,080	5,325	5,007	8,50
22	0	0	2,628	7,953	1,685	10,19
23	0	0	6,938	14,891	15,652	25,84
24	0	0	19,677	34,567	9,091	34,93
25	0	0	34,306	68,874	18,400	53,33
26	0	0	18,272	87,146	21,414	74,74
27	0	0	5,907	93,053	7,684	82,43
28	0	0	2,080	95,133	20,221	102,6
29	0	0	13,781	108,913	18,811	121,4
30	0	0	14,334	123,247	9,776	131,24
31	0	0	4,742	127,990	0	131,2-
32	0	0	11,758	139,748	4,770	136,0
33	0	0	8,325	148,073	8,882	144,8
34	0	0	3,288	151,361	3,445	148,3
35	0	0	1,734	153,096	4,530	152,80
36	0	0	1,318	154,414	1,698	154,5
37	0	0	1,318	155,732	0	154,50
38	0	0	254	155,986	1,440	156,0
39	0	0	0	155,986	0	156,00
40	0	0	332	156,318	0	156,00
41	0	0	0	156,318	0	156,00
42	0	0	0	156,318	0	156,00
43	0	0	0	156,318	0	156,00
44	0	0	0	156,318	0	156,00
45	0	0	0	156,318	0	156,00
46	0	0	0	156,318	0	156,00
47	0	0	0	156,318	0	156,00
48	0	0	0	156,318	0	156,0
49	0	0	0	156,318	0	156,0
50	0	0	0	156,318	0	156,00
51	0	0	0	156,318	0	156,00
52	0	0	0	156,318	0	156,00
53	0	0	0	156,318	0	156,00

Indemnity:



(Values expressed in 15.00kg equivalent cartons)





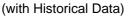
Weeks

	— 2025 - Cummulative –	— 2024 - Cummulative –	— 2023 - Cummulative	2025	2024	2023	
--	------------------------	------------------------	----------------------	------	------	------	--

Week	2025 - Current	2025 - Cummulative	2024 - Current	2024 - Cummulative	2023 - Current	2023 - Cummulative
0	0	0	0	0	0	
1	0	0	0	0	0	
2	0	0	0	0	0	
3	0	0	0	0	0	
4	0	0	0	0	0	
5	0	0	0	0	0	
6	0	0	0	0	0	
7	0	0	0	0	0	
8	0	0	0	0	0	
9	0	0	0	0	0	
10	0	0	0	0	0	
11	0	0	0	0	0	
12	0	0	0	0	0	
13	0	0	0	0	0	
14	0	0	5,120	5,120	0	
15	0	0	1,595	6,714	0	
16	7,946	7,946	9,199	15,913	0	
17	0	7,946	250	16,163	8,835	8,8
18	0	7,946	4,659	20,822	12,351	21,18
19	0	7,946	35,486	56,308	18,500	39,68
20	0	7,946	91,595	147,903	106,654	146,34
21	0	7,946	84,438	232,341	114,003	260,34
22	0	7,946	203,420	435,762	60,057	320,3
23	0	7,946	163,715	599,477	234,390	554,75
24	0	7,946	131,221	730,698	103,344	658,1
25	0	7,946	273,464	1,004,162	180,940	839,0
26	0	7,946	150,306	1,154,468	43,005	882,0
27	0	7,946	75,839	1,230,307	174,651	1,056,73
28	0	7,946	33,866	1,264,173	132,779	1,189,50
29	0	7,946	63,036	1,327,209	83,720	1,273,22
30	0	7,946	26,529	1,353,738	105,928	1,379,1
31	0	7,946	69,365	1,423,104	66,314	1,445,4
32	0	7,946	111,115	1,534,219	68,603	1,514,0
33	0	7,946	63,937	1,598,156	25,757	1,539,8
34	0	7,946	11,413	1,609,569	46,182	1,586,0
35	0	7,946	10,234	1,619,802	32,373	1,618,38
36	0	7,946	19,824	1,639,626	16,674	1,635,0
37	0	7,946	17,694	1,657,320	2,641	1,637,70
38	0	7,946	3,161	1,660,481	1,036	1,638,7
39	0	7,946	25,067	1,685,547	163	1,638,8
40	0	7,946	2,755	1,688,303	83	1,638,98
41	0	7,946	4,258	1,692,561	0	1,638,9
42	0	7,946	0	1,692,561	0	1,638,98
43	0	7,946	0	1,692,561	0	1,638,9
44	0	7,946	0	1,692,561	0	1,638,9
45	0	7,946	0	1,692,561	0	1,638,9
46	0	7,946	0	1,692,561	0	1,638,9
47	0	7,946	0	1,692,561	0	1,638,98
48	0	7,946	0	1,692,561	0	1,638,9
49	0	7,940	0	1,692,561	0	1,638,9
50	0	7,940	0	1,692,561	0	1,638,9
51	0	7,940	0	1,692,561	0	1,638,9
52	0	7,940	0	1,692,561	0	1,638,98
53	0	7,940	0	1,692,561	0	1,638,98

Indemnity:

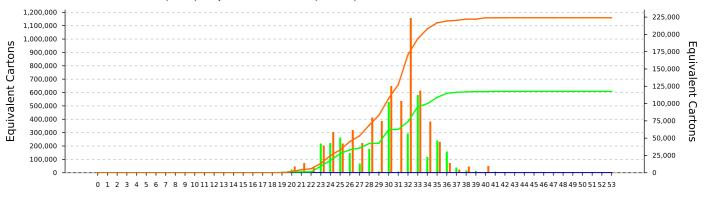




(Values expressed in 15.00kg equivalent cartons)



NAVELS (NV) Exported to China (CHN): Current Season vs Previous Seasons



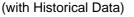
Weeks

|--|

Week	2025 - Current	2025 - Cummulative	2024 - Current	2024 - Cummulative	2023 - Current	2023 - Cummulative
0	0	0	0	0	0	C
1	0	0	0	0	0	(
2	0	0	0	0	0	(
3	0	0	0	0	0	(
4	0	0	0	0	0	(
5	0	0	0	0	0	(
6	0	0	0	0	0	(
7	0	0	0	0	0	(
8	0	0	0	0		(
9	0	0	0	0	0	
10	0	0	0	0	0	
11	0	0	0	0		
12	0	0	0	0	0	
13	0	0	0	0	0	
14	0	0	0	0		
15	0	0	0	0	0	
16	0	0	0	0	0	
17	0	0	0	0	0	
18	0	0	0	0	0	
19	0	0	1,664	1,664	0	
20	0	0	4,796	6,460	8,919	8,91
21	0	0	0	6,460	13,771	22,69
22	0	0	416	6,876	7,416	30,10
23	0	0	42,307	49,183	39,655	69,762
24	0	0	43,147	92,330	58,538	128,30
25	0	0	50,880	143,210	42,405	170,700
26	0	0	28,312	171,523	62,022	232,728
27	0	0	13,031	184,554	43.012	275,73
28	0	0	34,259	218,812	80,113	355,852
29	0	0	2,101	220,913	74,465	430,31
30	0	0	102,226	323,139	125,110	555,42
31	0	0	1,705	323,133	,	659,28
32	0	0	56,603	381,447	223,976	883,26
33	0	0	112,341	493,788	119,162	1,002,420
34	0	0	22,884	516,672	74,027	1,076,453
35	0	0	46,589	563,261	44,747	1,121,200
36	0	0	30,999	594,260	14,012	1,135,212
30	0	0	7,453	601,713	4,652	1,139,863
38	0	0	3,058	604,771	9,061	1,148,925
39	0	0	2,390	607,161	9,067	1,148,923
40	0	0	2,390	607,161	10,029	1,148,923
40	0	0	1,664	608,825	0	1,158,95
47	0	0	0	608,825	174	1, 159, 128
43	0	0	0	608,825	0	1,159,128
43	0	0	0		0	
44 45	0	0	0	608,825 608,825	0	1,159,128 1,159,128
45	0	0	0	608,825	0	
40	0		0		0	1,159,128
47	0	0	0	608,825	0	1,159,128 1,159,128
48				608,825		
49 50	0	0	0	608,825	0	1,159,12
50	0	0	0	608,825	0	1,159,12
51	0	0	0	608,825	0	1,159,128
52	0	0	0	608,825	0	1,159,128
53	0	0	0	608,825	0	1,159,128

Indemnity:

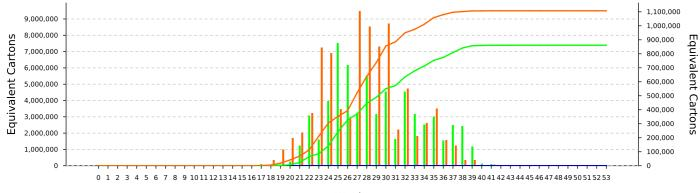




(Values expressed in 15.00kg equivalent cartons)



NAVELS (NV) Exported to Europe (EUR) : Current Season vs Previous Seasons

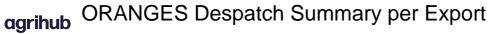


Weeks

— 2025 - Cummulative	— 2024 - Cummulative	— 2023 - Cummulative	2025	2024	2023	
----------------------	----------------------	----------------------	------	------	------	--

	0005 0 /	0005 0 1 1			0.000 O 1	0000 0 1 1
Week 0	2025 - Current	2025 - Cummulative	2024 - Current	2024 - Cummulative	2023 - Current	2023 - Cummulative
1	0	0	0	0	0	
2	0	0	0	0	0	
3		0		v	0	
4	0	-	0	0	-	
5	0	0	0	0	0	
6	0	0	2,413	2,413	0	
7	0	0	774	3,187	0	
8	0	0	0	3,187	0	
9	0	0	0	3,187	0	
10	0	0	0	3,187 3,187	0	
10	0	0	0	3,187	0	
12	0	0	0		0	
12	0	0	0	3,187 3,187	0	
13		4,992	0	3,187	0	
15	4,992	,	0	,	0	
16	0	4,992 4,992	0	3,187 3,187	0	
17	0	4,992	14,005	3,187	1,676	1.67
17	0	4,992 4,992	14,005	17,192	39,806	1,67 41,48
18	0	4,992 4,992	5,408	24,264	39,806 114,850	41,48
20	0	4,992	31,363	55,627	198,913	355,24
20	0	4,992	143,993	199,621	237,340	592,58
21	0	4,992	358,702	558,323	377,526	
23	0	4,992	188,953	747,276	844,778	1,814,88
23	0	4,992	461,882	1,209,158	806,187	2,621,07
25	0	4,992	878,384	2,087,542	407,039	3,028,11
26	0	4,992	718,535	2,087,342	343,565	3,371,67
20	0	4,992	375,927	3,182,003	1,107,403	4,479,08
28	0	4,992	644,836	3,826,839	995,945	<u>4,479,08</u> 5,475,02
29	0	4,992	369,579	4,196,418	995,945 850,790	6,325,81
30	0	4,992	529,186	4,725,604	1,016,512	7,342,32
31	0	4,992	191,944	4,917,547	258,258	7,600,58
32	0	4,992	529,991	5,447,539	552,026	8,152,61
33	0	4,992	369,125	5,816,664	213,491	8,366,10
34	0	4,992	294,554	6,111,219	304,809	8,670,91
35	0	4,992	352,952	6,464,171	410,803	9,081,71
36	0	4,992	180,394	6,644,565	185,066	9,266,78
37	0	4,992	291,760	6,936,325	144,685	9,411,46
38	0	4,992	283,754	7,220,079	41,031	9,452,49
39	0	4,992	137,614	7,357,693	41,993	9,494,49
40	0	4,992	16,130	7,373,823		9,494,49
41	0	4,992	13,930	7,387,753	7,283	9,501,77
42	0	4,992	83	7,387,836	0	9,501,77
43	0	4,992	0	7,387,836	0	9,501,77
44	0	4,992	1,457	7,389,292	0	9,501,77
45	0	4,992	0	7,389,292	0	9,501,77
46	0	4,992	0	7,389,292	0	9,501,77
47	0	4,992	0	7,389,292	0	9,501,77
48	0	4,992	0	7,389,292	0	9,501,77
49	0	4,992	0	7,389,292	0	9,501,77
50	0	4,992	0	7,389,292	0	9,501,77
51	0	4,992	0	7,389,292	0	9,501,77
52	0	4,992	0	7,389,292	0	9,501,77
53	0	4,992	0	7,389,292	0	9,501,77

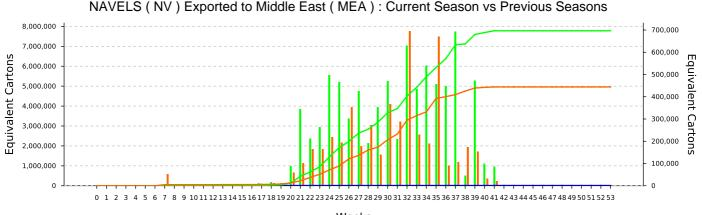
Indemnity:



Citrus Growers' Association Casoutiates Materia Grower levies working for you!

(with Historical Data)

(Values expressed in 15.00kg equivalent cartons)



Weeks

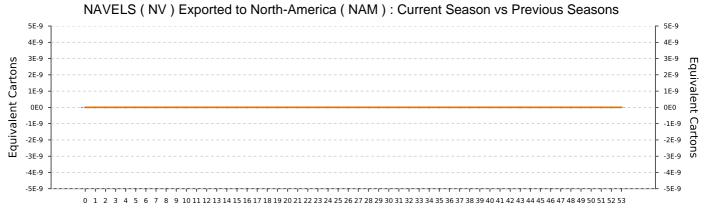
—	– 2025 - Cummulative	— 2024 - Cummulative ·	— 2023 - Cummulative	2025	2024	2023	
---	----------------------	------------------------	----------------------	------	------	------	--

Week	2025 - Current	2025 - Cummulative	2024 - Current	2024 - Cummulative	2023 - Current	2023 - Cummulative
0	0	0	0	0	0	2020 00
1	0	0	0	0	0	
2	0	0	0	0	0	
3	0	0	0	0	0	
4	0	0		0	0	
5	0	0	0	0	0	
6	0	0	0	0	0	
7	0	0	0	0	52,870	52,87
8	0	0	0	0	02,070	52,87
9	0	0	0	0	0	52,87
10	0	0	0	0	0	52,87
11	0	0	0	0	0	52,87
12	143	143	0	0	0	52,87
13	0	143	0	0	5,283	58,15
14	0	143	0	0	0,203	58,15
15	582	726	0	0	969	59,12
16	2,074	2,800	2,413	2,413	909	59,12
17	9,534	12,334	9,235	2,413	3,342	62,46
18	9,534	12,334	9,235	28,598	11,872	74,33
19	0	12,334	13,312	41,910	11,612	85.94
20	0	12,334	89,646	131,556	60,573	146,52
20	0	12,334	344,304	475,859	102,136	248,65
22	0	12,334	212,918	688,778	164,945	413,60
23	0	12,334	264,339	953,116	164,232	577,83
23	0	12,334	497,122	1,450,238	218,171	796,00
25	0	12,334	497,122 465,728	1,450,238	194,748	990,75
26	0	12,334	302,761	2,218,727	354,730	1,345,48
20	0	12,334	424,913	2,643,640	179,098	1,524,58
28	0	12,334	192,520	2,836,161	272,986	1,524,56
29	0	12,334	354,258	3, 190, 419	140,166	1,937,73
30	0	12,334	471,333	3,661,752	368,501	2,306,23
30	0	12,334	210,321	3,872,072	287,665	2,593,90
32	0	12,334	630,246	4,502,318	696,513	3,290,41
33	0	12,334	435,137	4,937,455	229,873	3,520,28
34	0	12,334			190,233	
34	0	,	539,806	5,477,261	,	3,710,52
35	0	12,334 12,334	457,347 448,658	5,934,608 6,383,267	669,996 91,074	4,380,51
30	0	,	448,658 692,465		91,074 105,608	, ,
37	0	12,334		7,075,732		4,577,19
39	0	12,334	45,267	7,120,998	173,774	4,750,97
39 40	0	12,334	472,306	7,593,305	154,619	4,905,59
40	0	12,334	100,012 87,289	7,693,316	33,385	4,938,97
41		12,334		7,780,606	20,503	, ,
42	0	12,334	0	7,780,606	400	4,959,87
43	0	12,334	0	7,780,606	0	4,959,87
44 45	0	12,334	0	7,780,606	0	4,959,87
	0	12,334	0	7,780,606	0	4,959,87
46 47	0	12,334	0	7,780,606	0	4,959,87
	0	12,334	0	7,780,606	0	4,959,87
48	0	12,334	0	7,780,606	0	4,959,87
49	0	12,334	0	7,780,606	0	4,959,87
50	0	12,334	0	7,780,606	0	4,959,8
51	0	12,334	0	7,780,606	0	4,959,87
52	0	12,334	0	7,780,606	0	4,959,87
53	0	12,334	0	7,780,606	0	4,959,87

Indemnity:



(Values expressed in 15.00kg equivalent cartons)



20	25 - Cummulative	e — 2024 - Cumn	nulative — 202	23 - Cummulative	2025 2024	2023
Week	2025 - Current	2025 - Cummulative	2024 - Current	2024 - Cummulative	2023 - Current	2023 - Cummulati
0	0	0	0	0	0	
1 2	0	0	0 0	0	0 0	
3	0	0	0	0	0	
4	0	0	0	0	0	
5	0	0	0	0	0	
6	0	0	0	0	0	
7	0	0	0	0	0	
8	0	0	0	0	0	
9	0	0	0	0	0	
10	0	0	0	0	0	
11	0	0	0	0	0	
12	0	0	0	0	0	
13	0	0	0	0	0	
14	0	0	0	0	0	
15	0	0	0	0	0	
16	0	0	0	0	0	
17	0	0	0	0	0	
18 19	0	0	0	0	0	
20	0	0	0 0	0	0	
20	0	0	0	0	0	
22	0	0	0	0	0	
23	0	0	0	0	0	
24	0	0	0	0	0	
25	0	0	0	0	0	
26	0	0	0	0	0	
27	0	0	0	0	0	
28	0	0	0	0	0	
29	0	0	0	0	0	
30	0	0	0	0	0	
31	0	0	0	0	0	
32	0	0	0	0	0	
33	0	0	0	0	0	
34	0	0	0	0	0	
35	0	0	0	0	0	
36	0	0	0	0	0	
37 38	0	0	0	0	0	
38	0	0	0 0	0 0	0	
40	0	0	0	0	0	
41	0	0	0	0	0	
42	0	0	0	0	0	
43	0	0	0	0	0	
44	0	0	0	0	0	
45	0	0	0	0	0	
46	0	0	0	0	0	
47	0	0	0	0	0	
48	0	0	0	0	0	
49	0	0	0	0	0	
50	0	0	0	0	0	
51	0	0	0	0	0	
52	0	0	0	0	0	

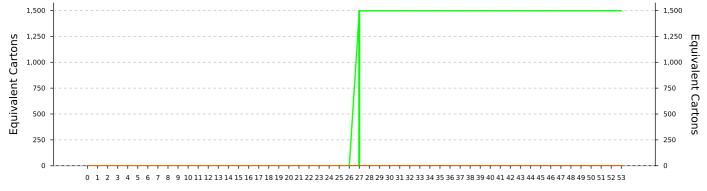
Indemnity:





(Values expressed in 15.00kg equivalent cartons)

NAVELS (NV) Exported to Other (OTH) : Current Season vs Previous Seasons



Weeks

— 2025 - Cummulative — 2024 - Cummulative — 2023 - Cummulative 🗖 2025 📮 2024 📕 2023	—	2025 - Cummulative	— 2024 - Cummulative	— 2023 - Cummulative	2025	2024	2023
-------------------------------------------------------------------------------------	---	--------------------	----------------------	----------------------	------	------	------

Week	2025 - Current	2025 - Cummulative	2024 - Current	2024 - Cummulative	2023 - Current	2023 - Cummulative
0	0	0	0	0		(
1	0	0	0	0		
2	0	0	0	0		
3	0	0	0	0		
4	0	0	0	0		
5	0	0	0	0		
6	0	0	0	0		
7	0	0	0	0		
8	0	0	0	0	0	
9	0	0	0	0	0	
10	0	0	0	0	0	
11	0	0	0	0		
12	0	0	0	0		
13	0	0	0	0		
14	0	0	0	0		
15	0	0	0	0		
16	0	0	0	0		
17	0	0	0	0		
18	0	0	0	0		(
19	0	0	0	0		(
20	0	0	0	0		(
21	0	0	0	0		(
22	0	0	0	0		
23	0	0	0	0		(
24 25	0	0	0	0		(
	0	0	0	0		(
26 27	0	0	0	0		(
27	0	0	1,498	1,498	0	(
28	0	0	0 0	1,498 1,498	0	
30	0	0	0	1,498	0	
31	0	0	0	1,498	0	
32	0	0	0	1,498	0	
33	0	0	0	1,498	0	
34	0	0	0	1,498	0	
35	0	0	0	1,498	0	
36	0	0	0	1,498	0	
37	0	0	0	1,498	0	(
38	0	0	0	1,498	0	(
39	0	0	0	1,498	0	
40	0	0	0	1,498	0	
41	0	0	0	1,498	0	(
42	0	0	0	1,498	0	
43	0	0	0	1,498	0	
44	0	0	0	1,498	0	
45	0	0	0	1,498	0	
46	0	0	0	1,498	0	
47	0	0	0	1,498	0	
48	0	0	0	1,498	0	
49	0	0	0	1,498	0	
50	0	0	0	1,498	0	
51	0	0	0	1,498	0	
52	0	0	0	1,498	0	
53	0	0	0	1,498	0	

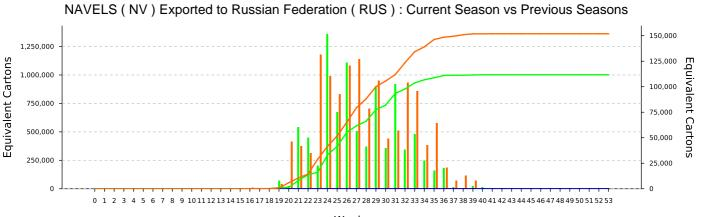
Indemnity:



Citrus Growers' Association Creation Contract Co

(with Historical Data)

(Values expressed in 15.00kg equivalent cartons)



Weeks

	— 2025 - Cummulative —	– 2024 - Cummulative –	— 2023 - Cummulative	2025	2024	2023	
--	------------------------	------------------------	----------------------	------	------	------	--

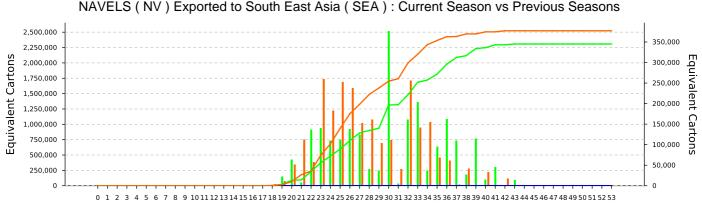
Week	2025 - Current	2025 - Cummulative	2024 - Current	2024 - Cummulative	2023 - Current	2023 - Cummulative
0	0	0	0	0	0	(
1	0	0	0	0	0	
2	0	0	0	0	0	
3	0	0	0	0	0	
4	0	0	0	0	0	
5	0	0	0	0	0	
6	0	0	0	0	0	
7		0		-		
8	0		0	0	0	
9	0	0	0	0	0	
9 10	0	0	0	0	0	
10	0	0	0	0	0	
	0	0	0	0	0	
12	0	0	0	0	0	
13	0	0	0	0	0	
14	0	0	0	0	0	
15	0	0	0	0	0	
16	0	0	0	0	1,400	1,40
17	0	0	0	0	0	1,40
18	0	0	946	946	0	1,40
19	0	0	8,299	9,245	4,719	6,11
20	0	0	2,867	12,112	46,398	52,51
21	0	0	60,376	72,489	41,676	94,19
22	0	0	50,089	122,577	34,912	129,10
23	0	0	22,682	145,259	131,378	260,48
24	0	0	151,888	297,147	110,718	371,20
25	0	0	75,350	372,497	92,884	464,08
26	0	0	123,807	496,304	121,025	585,11
27	0	0	56,497	552,801	127,225	712,33
28	0	0	41,591	594,391	78,503	790,83
29	0	0	100,454	694,846	106,166	897,00
30	0	0	40,119	734,965	49,477	946,48
31	0	0	102,805	837,770	57,306	1,003,78
32	0	0	38,596	876,366	104,373	1,108,16
33	0	0	53,719	930,085	95,907	1,204,06
34	0	0	27,667			1,247,16
35	0	0	17,647	957,752 975,399	43,092 64,379	1,247,16
36	0	0	20,318	975,399 995,718	20,693	1,311,53
30			,	,	,	, ,
37 38	0	0	1,941	997,659	8,258	1,340,49
	0	0	0	997,659	12,861	1,353,35
39 40	0	0	2,533	1,000,193	8,220	1,361,57
	0	0	1,592	1,001,784	0	1,361,57
41	0	0	72	1,001,856	493	1,362,06
42	0	0	0	1,001,856	0	1,362,06
43	0	0	0	1,001,856	0	1,362,06
44	0	0	0	1,001,856	0	1,362,06
45	0	0	0	1,001,856	0	1,362,06
46	0	0	0	1,001,856	0	1,362,06
47	0	0	0	1,001,856	0	1,362,06
48	0	0	0	1,001,856	0	1,362,06
49	0	0	0	1,001,856	0	1,362,06
50	0	0	0	1,001,856	0	1,362,06
51	0	0	0	1,001,856	0	1,362,06
52	0	0	0	1,001,856	0	1,362,06
53	0	0	0	1,001,856	0	1,362,06

Indemnity:



(Values expressed in 15.00kg equivalent cartons)





Weeks

🗕 🗕 — 2025 - Cummulative — 2024 - Cummulative — 2023 - Cummulative 📕 2025 📕 2024 📕 202	23
----------------------------------------------------------------------------------------	----

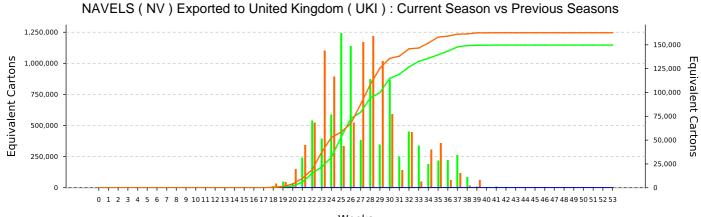
Week	2025 - Current	2025 - Cummulative	2024 - Current	2024 - Cummulative	2023 - Current	2023 - Cummulative
0	0	0	0	0	0	0
1	0	0	0	0	0	(
2	0	0	0	0	0	(
3	0	0	0	0	0	(
4	0	0	0	0	0	(
5	0	0	0	0	0	(
6	0	0	0	0	0	(
7	0	0	0	0	0	
8	0	0	0	0	0	
9	0	0	0	0	0	
10	0	0	0	0	0	
11	0	0	0	0	0	
12	0	0	0	0	0	
13	0	0	0	0	0	
13	0	0	0	0	0	L.
14	0	0	0	0	0	
15			0	0	0	
17	1,495	1,495	0	0	0	ل م
17	0	1,495	-		-	1.000
18	0	1,495 1,495	1,323 23,062	1,323 24,385	4,809 11,491	4,809
20	0	1,495	63,352	24,385 87,737	51,191	67,491
20		,				,
21	0	1,495 1,495	8,492 136,450	96,229	112,645	180,136 238,125
22	0			232,679	57,989	
23	-	1,495 1,495	141,125	373,804 483,596	259,499	497,624
24	0	,	109,793	,	183,683	681,307 933,878
25		1,495	112,926	596,522	252,571	,
20	0	1,495	137,981	734,503	238,327	1,172,205
27	0	1,495	125,001	859,504	152,813	1,325,018
20	0	1,495 1,495	40,234	899,738	161,908	1,486,927
30	0	,	36,685	936,423	103,865	, ,
30	-	1,495	377,291	1,313,714	111,659	1,702,451
31	0	1,495	5,916	1,319,630	40,341	1,742,793
33	0	1,495	161,131	1,480,761	255,984	1,998,776
33	0	1,495	203,646	1,684,406	142,392	2,141,168
34	0	1,495	37,208	1,721,615	155,137	2,296,305
35 36	0	1,495	95,274	1,816,889	68,935	2,365,240
30	0	1,495	162,000	1,978,889	61,324	2,426,564
37 38	0	1,495	110,685	2,089,574	2,536	2,429,100
38	0	1,495	27,460	2,117,034	42,045	2,471,145
39 40	0	1,495	115,390	2,232,425	930	2,472,075
40	0	1,495	15,541	2,247,965	33,124	2,505,199
41 42	0	1,495	46,254	2,294,219	0	2,505,199
	0	1,495	0	2,294,219	17,625	2,522,824
43	0	1,495	13,905	2,308,124	0	2,522,824
44	0	1,495	0	2,308,124	0	2,522,824
45 46	0	1,495	0	2,308,124	0	2,522,824
-	0	1,495	0	2,308,124	0	2,522,824
47	0	1,495	0	2,308,124	0	2,522,824
48	0	1,495	0	2,308,124	0	2,522,824
49	0	1,495	0	2,308,124	0	2,522,824
50	0	1,495	0	2,308,124	0	2,522,824
51	0	1,495	0	2,308,124	0	2,522,824
52	0	1,495	0	2,308,124	0	2,522,824
53	0	1,495	0	2,308,124	0	2,522,824

Indemnity:



(Values expressed in 15.00kg equivalent cartons)





Weeks

— 2025 - Cummulative —	– 2024 - Cummulative –	— 2023 - Cummulative	2025	2024	2023	

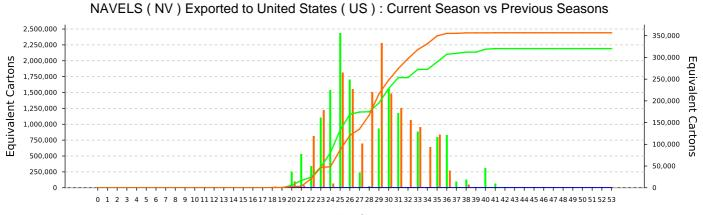
Week	2025 - Current	2025 - Cummulative	2024 - Current	2024 - Cummulative	2023 - Current	2023 - Cummulative
0	0	0	0	2024 - Oummulative 0	0	
1	0	0	0	0	0	
2	0	0	0	0	0	
3	0	0	0	0	0	
4	0	0	0	0	0	
5	0	0	0	0	0	
6	0		0	0		
7		0	0	0	0	
8	0	0	0	0	0	
9	0			-		
		0	0	0	0	
10	0	0	0	0	0	
	0	0	0	0	0	
12	0	0	0	0	0	
13	0	0	0	0	0	
14	0	0	0	0	0	
15	0	0	0	0	0	
16	0	0	0	0	0	
17	0	0	0	0	0	
18	0	0	1,664	1,664	4,235	4,23
19	0	0	6,422	8,086	6,047	10,28
20	0	0	5,114	13,200	19,728	30,01
21	0	0	31,914	45,114	44,833	74,84
22	0	0	70,769	115,883	68,334	143,17
23	0	0	51,653	167,536	144,144	287,32
24	0	0	77,053	244,589	116,583	403,90
25	0	0	162,643	407,232	43,565	447,46
26	0	0	148,620	555,852	68,622	516,09
27	0	0	50,327	606,178	152,988	669,07
28	0	0	113,926	720,104	159,461	828,54
29	0	0	45,290	765,394	132,916	961,45
30	0	0	113,596	878,990	77,605	1,039,06
31	0	0	32,928	911,918	18,666	1,057,72
32	0	0	58,830	970,748	58,684	1,116,41
33	0	0	44,427	1,015,176	6,728	1,123,13
34	0	0	25,143	1,040,319	40,074	1,163,21
35	0	0	28,344	1,068,662	47,209	1,210,42
36	0	0	28,913	1,097,575	7,992	1,218,41
37	0	0	34,142	1,131,717	15,703	1,234,11
38	0	0	11,369	1,143,085	2,248	1,236,36
39	0	0	1,400	1,144,485	8,373	1,244,73
40	0	0	1,039	1,145,524	0,373	1,244,73
40	0	0	1,039	1,145,524	734	1,244,73
42	0	0	0	1,146,621	0	1,245,47
43	0	0	0	1,146,621	0	1,245,47
43						
44 45	0	0	0	1,146,621	0	1,245,47
45 46	0	0	0	1,146,621	0	1,245,47
40	0	0	0	1,146,621	0	1,245,47
	0	0	0	1,146,621	0	1,245,47
48	0	0	0	1,146,621	0	1,245,47
49	0	0	0	1,146,621	0	1,245,47
50	0	0	0	1,146,621	0	1,245,47
51	0	0	0	1,146,621	0	1,245,47
52	0	0	0	1,146,621	0	1,245,47
53	0	0	0	1,146,621	0	1,245,47

Indemnity:



(Values expressed in 15.00kg equivalent cartons)





Weeks

Week	2025 - Current	2025 - Cummulative	2024 - Current	2024 - Cummulative	2023 - Current	2023 - Cummulative
0	0	0	0	0	0	
1	0	0	0	0	0	
2	0	0	0	0	0	
3	0	0	0	0	0	
4	0	0	0	0	0	
5	0	0	0	0	0	
6	0	0	0	0	0	
7	0	0	0	0	0	
8	0	0	0	0	0	
9	0	0	0	0	0	
10	0	0	0	0	0	
11	0	0	0	0	0	
12	0	0	0	0	0	
13	0	0	0	0	0	
14	0	0	0	0	0	
15	0	0	0	0	0	
16	0	0	0	0	0	
17	0	0	0	0	0	
18	0	0	0	0	3,200	3,20
19	0	0	0	0	0,200	3,20
20	0	0	37,709	37,709	14,568	17,76
21	0	0	77,260	114,970	4,740	22,50
22	0	0	50,500	165,470	119,036	141,54
23	0	0	161,520	326,990	178,854	320,39
24	0	0	224,858	551,849	10,085	330,48
25	0	0	356,767	908,616	265,770	596,25
26	0	0	248,786	1,157,402	226,911	823,16
27	0	0	35,150	1,192,552	101,479	924,64
28	0	0	4,320	1,196,872	220,102	1,144,74
29	0	0	136,973	1,333,845	332,744	1,477,48
30	0	0	228,068	1,561,913	216,973	1,694,46
31	0	0	172,390	1,734,304	183,084	1,877,54
32	0	0	0	1,734,304	156,301	2,033,84
33	0	0	129,163	1,863,467	140,308	2,174,15
34	0	0	0	1,863,467	93,814	2,267,96
35	0	0	116,654	1,980,121	123,053	2,391,02
36	0	0	121,643	2,101,763	39,396	2,430,41
37	0	0	14,792	2,116,555	1,316	2,431,73
38	0	0	19,457	2,136,012	7,503	2,439,23
39	0	0	0	2,136,012	0	2,439,23
40	0	0	45,981	2,181,994	0	2,439,23
41	0	0	9,679	2,191,673	1,550	2,440,78
42	0	0	0	2,191,673	0	2,440,78
43	0	0	0	2,191,673	0	2,440,78
44	0	0	0	2,191,673	0	2,440,78
45	0	0	0	2,191,673	0	2,440,78
46	0	0	0	2,191,673	0	2,440,78
47	0	0	0	2,191,673	0	2,440,78
48	0	0	0	2,191,673	0	2,440,78
49	0	0	0	2,191,673	0	2,440,78
50	0	0	0	2,191,673	0	2,440,78
51	0	0	0	2,191,673	0	2,440,78
52	0	0	0	2,191,673	0	2,440,78
53	0	0	0	2,191,673	0	2,440,78

Indemnity:

(Values expressed in 15.00kg equivalent cartons)



Glossary of Key Terms

Actual Cartons (ActCtn)

• Number of cartons that are on a pallet as provided by data source. (The number cartons can differ depending on the pack type code e.g. J60B has 2 cartons, and A15C has 80 cartons)

Country of Origin

• Reports are based on South African exports only. The country of origin code in the data source is ZA.

Equivalent Cartons (EqvCtns)

- The net mass provided by the data source, divided by the standard mass as per commodity.
- Nett mass is validated to be within certain tolerance based on pack type codes. e.g. Grapes standard mass is 4.5 kg where the Oranges are 15kg and Grapefruit is at 17kg

Pallet Quantity (Plt_Qty)

• The Pallet Quantity provided by data source. No distinction is made between pallet types

Port Of Loading (POL)

Port of Loading

Shipped Date

- Shipped date is the sail date from the Port of Loading for the vessel.
- Pomefruit & Stonefruit Shipped Date / Export Week is the date of the last South African port of loading
- (Initially the shipped date is received from the data source.
 The vessel sail date is updated according to Marine traffic and Transnet to use the actual shipped dates)

Shipped_week

- The week of the year, starting on a Monday, derived from the shipped date.
- Pome and Stone fruit use Shipped_week_za in this field.

Shipped_week_pol

• The week of the year, starting on a Monday, derived from the shipped date when the vessel left the port.

Shipped_week_za

• The week of the year, starting on a Monday, derived from the shipped date when the vessel left the last South African POL. (NOT the port the container was loaded in)

Indemnity:

Agri-hub shall take all reasonable precautions to ensure that any information and data provided by Agri-hub from its information sources are correct. Neither Agri-hub nor any of its directors, employees or information sources take any responsibility for action or losses that might occur as a result of the usage of this information.



(Values expressed in 15.00kg equivalent cartons)



Glossary of Key Terms

Year To Date (YTD)

• Year To Date (YTD) Data for the current season. The season dates are managed on commodity level.

Indemnity: