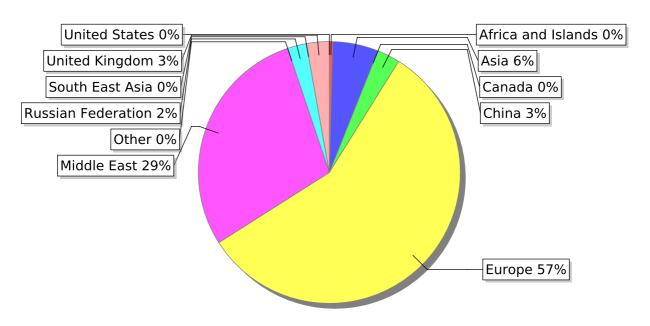
(Values expressed in 15.00kg equivalent cartons)



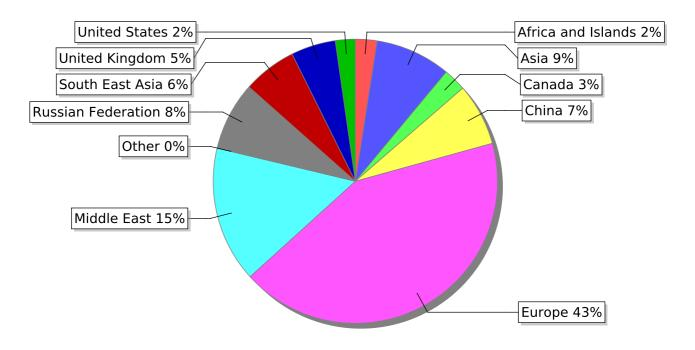
VALENCIA (VL): Current Season vs Previous Season

Current Season (2025) (YTD)

(with Historical Data)



Previous Season (2024) (YTD)



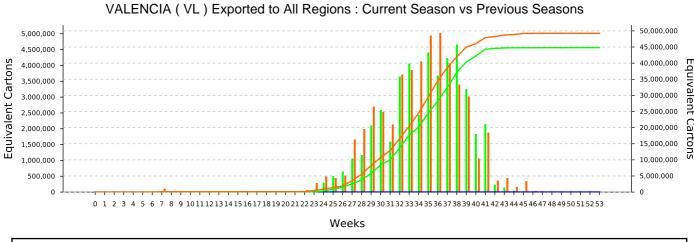
Indemnity:



(with Historical Data)

(Values expressed in 15.00kg equivalent cartons)





Weeks			
— 2025 - cummulative — 2024 - cummulative — 2023 - cummulative I	2025	2024	2023

2023 - Cummulative	2023 - Current	2024 - Cummulative	2024 - Current	2025 - Cummulative	2025 - Current	Week
	0	0	0	0	0	0
	0	0	0	250	250	1
	0	0	0	250	0	2
25	256	0	0	250	0	3
25	0	0	0	250	0	4
25	0	1,131	1,131	250	0	5
25	0	2,379	1,248	250	0	6
104,50	104,249	2,379	0	250	0	7
104,50	0	2,379	0	250	0	8
104,50	0	2,379	0	250	0	9
104,50	0	2,379	0	250	0	10
104,50	0	3,417	1,038	250	0	11
104,50	0	3,417	0	250	0	12
104,50	0	3,417	0	2,580	2,330	13
104,50	0	3,417	0	2,580	0	14
104,50	0	3,417	0	2,580	0	15
108,99	4,485	3,417	0	2,580	0	16
108,99	0	3,417	0	2,580	0	17
108,99	0	3,417	0	2,580	0	18
108,99	0	3,417	0	2,580	0	19
108,99	0	3,417	0	2,580	0	20
111,04	2,051	3,417	0	18,925	16,345	21
176,98	65,944	31,225	27,808	18,925	0	22
464,94	287,963	61,177	29,952	18,925	0	23
947,93	482,990	361,299	300,122	18,925	0	24
1,381,43	433,499	865,186	503,887	18,925	0	25
1,892,47	511,041	1,517,541	652,355	18,925	0	26
3,541,83	1,649,357	2,571,017	1,053,476	18,925	0	27
5,534,48	1,992,649	3,731,324	1,160,306	18,925	0	28
8,232,00	2,697,523	5,830,225	2,098,901	18,925	0	29
10,758,75	2,526,749	8,424,173	2,593,948	18,925	0	30
12,885,09	2,126,335	10,019,596	1,595,422	18,925	0	31
16,592,60	3,707,516	13,659,461	3,639,865	18,925	0	32
20,436,30	3,843,693	17,718,109	4,058,648	18,925	0	33
24,559,40	4, 123, 108	20,141,254	2,423,145	18,925	0	34
29,506,00	4,946,597	24,545,990	4,404,736	18,925	0	35
34,521,18	5,015,181	28,217,415	3,671,425	18,925	0	36
38,580,64	4,059,453	32,450,236	4,232,821	18,925	0	37
41,972,42	3,391,788	37,102,293	4,652,057	18,925	0	38
44,984,85	3,012,423	40,360,994	3,258,701	18,925	0	39
46,034,26	1,049,417	42,189,399	1,828,405	18,925	0	40
47,910,16	1,875,893	44,341,130	2,151,731	18,925	0	41
48,266,94	356,786	44,576,954	235,824	18,925	0	42
48,714,36	447,415	44,718,573	141,619	18,925	0	43
48,870,64	156,281	44,766,709	48,136	18,925	0	44
49,213,70	343,056	44,775,585	8,875	18,925	0	45
49,245,99	32,299	44,793,964	18,379	18,925	0	46
49,253,36	7,369	44,802,777	8,813	18,925	0	47
49,258,32	4,955	44,802,777	0	18,925	0	48
49,258,41	92	44,802,777	0	18,925	0	49
49,258,41	0	44,812,723	9,946	18,925	0	50
49,258,41	0	44,821,043	8,320	18,925	0	51
49,258,41	0	44,821,043	0	18,925	0	52
49,258,41	0	44,821,043	0	18,925	0	53

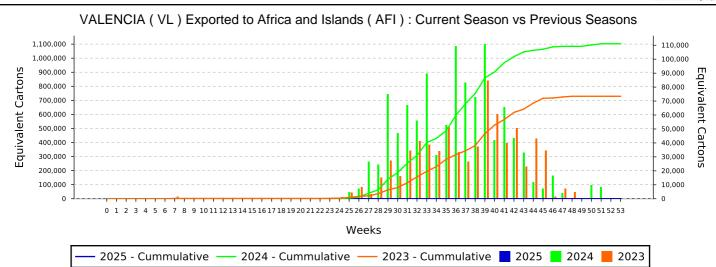
Indemnity:



(with Historical Data)

(Values expressed in 15.00kg equivalent cartons)





Week	2025 - Current	2025 - Cummulative	2024 - Current	2024 - Cummulative	2023 - Current	2023 - Cummulative
0	0	0	0	0	0	
1	250	250	0	0	0	
2	0	250	0	0	0	
3	0	250	0	0	256	
4	0	250	0	0	0	;
5	0	250	0	0	0	
6	0	250	0	0	0	
7	0	250	0	0	1,744	2,
8	0	250	0	0	0	2,
9	0	250	0	0	0	2,
10	0	250	0	0	0	2,
11						
	0	250	0	0	0	2,
12	0	250	0	0	0	2,
13	0	250	0	0	0	2,
14	0	250	0	0	0	2,
15	0	250	0	0	0	2,
16	0	250	0	0	0	2,
17	0	250	0	0	0	2
18	0	250	0	0	0	2
19	0	250	0	0	0	2
20	0	250	0	0	0	2
21	0	250	0	0	0	2
22	0	250	0	0	0	2
23	0	250	0	0	843	
24	0	250	0	0	1,403	4
25	0	250	4,992	4,992	4,386	8
26	0	250	7,458	,		17
27	0	250		12,450	8,506	
28			26,574	39,024	3,371	20
	0	250	24,389	63,413	15,255	35
29	0	250	74,963	138,377	27,429	63
30	0	250	47,235	185,611	16,261	79
31	0	250	67,283	252,894	34,452	11:
32	0	250	56,214	309,108	41,533	155
33	0	250	89,908	399,016	38,981	194
34	0	250	31,275	430,291	34,246	228
35	0	250	52,666	482,957	51,575	280
36	0	250	109,539	592,496	33,637	313
37	0	250	83,281	675,778	26,662	340
38	0	250	72,839	748,617	37,530	376
39	0	250	111,029	859,645	84,882	462
40	0	250	42,136	901,781	60,728	523
41	0	250	65,627	967,409	39,774	563
42	0	250	43,534	1,010,943	50,644	614
43	0	250	33,195	1,044,138	23,171	633
44	0	250				
45			12,109	1,056,246	43,091	680
	0	250	7,211	1,063,458	34,623	714
46	0	250	16,715	1,080,173	1,636	716
47	0	250	4,014	1,084,187	7,369	723
48	0	250	0	1,084,187	4,955	728
49	0	250	0	1,084,187	92	729
50	0	250	9,946	1,094,133	0	729
51	0	250	8,320	1,102,453	0	729
52	0	250	0	1,102,453	0	729
53	0	250	0	1,102,453	0	729

Indemnity:

Agri-hub shall take all reasonable precautions to ensure that any information and data provided by Agri-hub from its information sources are correct. Neither Agri-hub nor any of its directors, employees or information sources take any responsibility for action or losses that might occur as a result of the usage of this information.

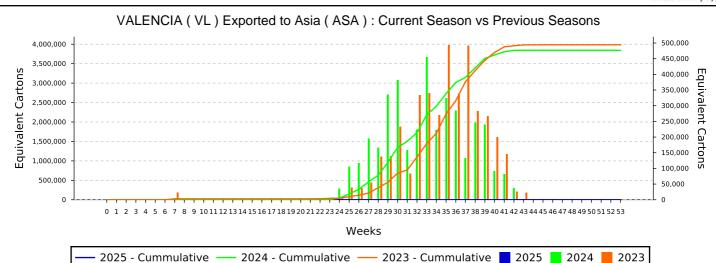
Note: The airfreight volumes are supplied by PPECB.



(with Historical Data)

(Values expressed in 15.00kg equivalent cartons)





Week	2025 - Current	2025 - Cummulative	2024 - Current	2024 - Cummulative	2023 - Current	2023 - Cummulative
0	0	0	0	0	0	
1	0	0	0	0	0	
2	0	0	0	0	0	
3	0	0	0	0	0	
4	0	0	0	0	0	
5	0	0	0	0	0	
6	0	0	0	0	0	
7	0	0	0	0	23,932	23,
8	0	0	0	0	0	23,
9	0	0	0	0	0	23,
10	0	0	0	0	0	23,
11						
12	0	0	0	0	0	23,
	0	0	0	0	0	23,
13	0	0	0	0	0	23,
14	0	0	0	0	0	23,
15	0	0	0	0	0	23,
16	0	0	0	0	0	23
17	0	0	0	0	0	23
18	0	0	0	0	0	23
19	0	0	0	0	0	23
20	0	0	0	0	0	23
21	0	0	0	0	0	23
22	0	0	0	0	3,157	27
23	0	0	5,824	5,824	7,893	34
24	0	0	35,745	41,569	6,469	41
25	0	0	106,748	148,316	38,706	80
26	0	0	117,988	266,304	36,759	116
27	0	0	195,146	461,450	55,047	171
28	0	0	166,026	627,476	137,990	309
29	0	0	335,676	963,151	139,727	449
30	0	0	382,618	1,345,769	233,825	683
31	0	0	158,161	1,503,930	83,728	767
32	0	0	223,563	1,727,493	333,426	1,100
33	0	0	455,650	2,183,143	340,511	1,441
34						
35	0	0	222,978	2,406,122	270,509	1,711
36	0	0	323,848	2,729,969	494,383	2,206
	0	0	284,896	3,014,865	339,131	2,545
37	0	0	132,465	3,147,330	492,470	3,037
38	0	0	245,934	3,393,264	282,419	3,320
39	0	0	240,351	3,633,615	266,715	3,586
40	0	0	91,094	3,724,709	199,993	3,786
41	0	0	81,349	3,806,058	145,952	3,932
42	0	0	36,712	3,842,770	27,056	3,959
43	0	0	1,664	3,844,434	23,183	3,982
44	0	0	0	3,844,434	1,463	3,984
45	0	0	0	3,844,434	1,672	3,986
46	0	0	0	3,844,434	0	3,986
47	0	0	0	3,844,434	0	3,986
48	0	0	0	3,844,434	0	3,986
49	0	0	0	3,844,434	0	3,986
50	0	0	0	3,844,434	0	3,986
51	0	0	0	3,844,434	0	3,986
	·		0	3,5, 10 1	Ü	3,000

Indemnity:

52

53

0

0

Agri-hub shall take all reasonable precautions to ensure that any information and data provided by Agri-hub from its information sources are correct. Neither Agri-hub nor any of its directors, employees or information sources take any responsibility for action or losses that might occur as a result of the usage of this information.

0

0

3.844.434

3,844,434

3,986,11

3,986,118

0

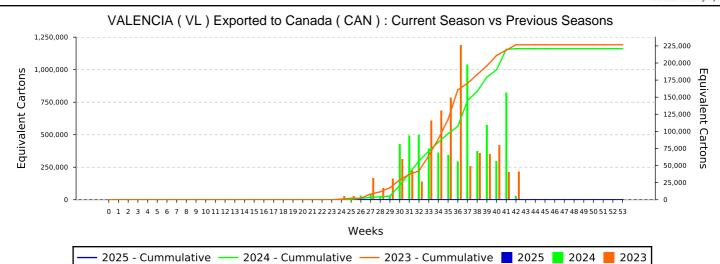
0



(with Historical Data)

(Values expressed in 15.00kg equivalent cartons)





Week	2025 - Current	2025 - Cummulative	2024 - Current	2024 - Cummulative	2023 - Current	2023 - Cummulative
Week 0	2025 - Current 0	2025 - Cummulative	2024 - Current 0	2024 - Cummulative 0	2023 - Current 0	2023 - Cummulative
1	0	0	0	0	0	
2	0	0	0	0	0	
3	0	0	0	0	0	
4	0	0	0	0	0	
5	0	0	0	0	0	
6	0	0	0	0	0	
7	0	0	0	0	0	
8	0	0	0	0	0	
9	0	0	0	0	0	
10	0	0	0	0	0	
11	0	0	0	0	0	
12	0	0	0	0	0	
13	0	0	0	0	0	
14	0	0	0	0	0	
15	0	0	0	0	0	
16	0	0	0	0	0	
17	0	0	0	0	0	
18	0	0	0	0	0	
19	0	0	0	0	0	
20	0	0	0	0	0	
21	0	0	0	0	0	
22	0	0	0	0	0	
23	0	0	0	0	0	
24	0	0	1,412	1,412	5,218	5,21
25	0	0	1,828	3,240	5,735	10,95
26	0	0	6,573	9,812	913	11,86
27	0	0	8,651	18,464	31,973	43,83
28	0	0	3,840	22,304	17,241	61,08
29	0	0	5,745	28,049	31,315	92,39
30	0	0	81,625	109,674	59,856	152,25
31	0	0	93,766	203,440	42,898	195,14
32	0	0	94,707	298,147	26,633	221,78
33	0	0	75,239	373,386	116,046	337,82
34	0	0	69,299	442,685	130,779	468,60
35	0	0	65,354	508,039	149,647	618,25
36	0	0	55,971	564,009	226,660	844,91
37	0	0	197,657	761,666	49,661	894,57
38	0	0	71,523	833,189	68,062	962,63
39	0	0	109,634	942,822	66,648	1,029,28
40	0	0	56,525	999,347	80,321	1,109,60
41	0	0	156,641	1,155,988	40,545	1,150,15
42	0	0	5,734	1,161,722	41,469	1,191,62
43	0	0	0	1,161,722	0	1,191,62
44	0	0	0	1,161,722	0	1,191,62
45	0	0	0	1,161,722	0	1,191,62
46	0	0	0	1,161,722	0	1,191,62
47	0	0	0	1,161,722	0	1,191,62
48	0	0	0	1,161,722	0	1,191,62
49	0	0	0	1,161,722	0	1,191,62
50	0	0	0	1,161,722	0	1,191,62
51	0	0	0	1,161,722	0	1,191,62
52	0	0	0	1,161,722	0	1,191,62
53	0	0	0	1,161,722	0	1,191,62

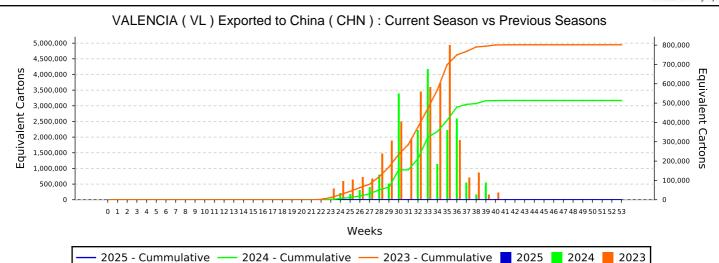
Indemnity:



(with Historical Data)

(Values expressed in 15.00kg equivalent cartons)





Week	2025 - Current	2025 - Cummulative	2024 - Current	2024 - Cummulative	2023 - Current	2023 - Cummulative
o vveek	2025 - Current 0	2025 - Cummulative	2024 - Current 0	2024 - Cummulative	2023 - Current 0	2023 - GummulatiVe
1	0	0	0	0		
2	0	0	0	0	0	
3	0	0	0	0		
4	0	0	0	0	0	
5	0		0		0	
6	0	0	0	0		
7	0	0	0	0	0	
8	0	0	0		0	
9				0		
10	0	0	0	0	0	
11	0	0	0	0	0	
12						
13	0	0	0	0		
14	0	0	0	0	0	
	0	0	0	0	0	
15 16	0	0	0	0	0	
16	0	0	0	0	0	
	0	0	0	0	0	
18 19	0	0	0	0	0	
20	0	0	0	0	0	
	0	0	0	0	0	
21	0	0	0	0	0	
22	0	0	0	0	9,691	9,69
23	0	0	4,992	4,992	58,036	67,72
24	0	0	34,861	39,853	96,043	163,77
25	0	0	30,481	70,334	104,842	268,61
26	0	0	50,397	120,731	118,211	386,82
27	0	0	65,811	186,542	108,909	495,73
28	0	0	130,070	316,612	238,207	733,93
29	0	0	84,028	400,641	307,568	1,041,50
30	0	0	549,801	950,442	405,134	1,446,64
31 32	0	0	4,884	955,326	315,749	1,762,39
	0	0	359,906	1,315,232	559,715	2,322,10
33	0	0	675,287	1,990,519	583,996	2,906,10
34 35	0	0	184,774	2,175,293	603,931	3,510,03
	0	0	360,907	2,536,200	801,745	4,311,77
36	0	0	420,579	2,956,779	310,133	4,621,90
37	0	0	88,824	3,045,603	115,142	4,737,05
38	0	0	27,306	3,072,909	140,011	4,877,06
39	0	0	88,023	3,160,932	26,303	4,903,36
40	0	0	4,992	3,165,924	38,547	4,941,9
41	0	0	3,266	3,169,189	4,838	4,946,75
42	0	0	0	3,169,189	1,561	4,948,31
43	0	0	0	3,169,189	0	4,948,31
44	0	0	0	3,169,189	0	4,948,31
45	0	0	0	3,169,189	0	4,948,31
46	0	0	0	3,169,189	0	4,948,31
47	0	0	0	3,169,189	0	4,948,3
48	0	0	0	3,169,189	0	4,948,3
49	0	0	0	3, 169, 189	0	4,948,3
50	0	0	0	3, 169, 189	0	4,948,3
51	0	0	0	3,169,189	0	4,948,31
52	0	0	0	3,169,189	0	4,948,31
53	0	0	0	3, 169, 189	0	4,948,31

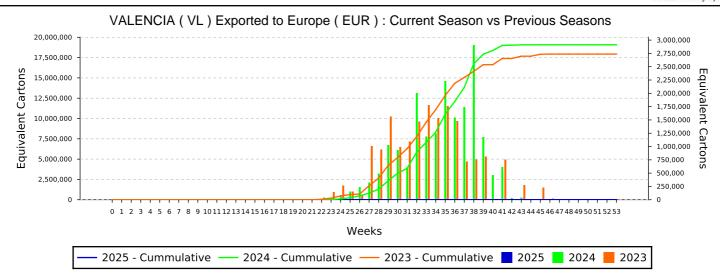
Indemnity:



(with Historical Data)

(Values expressed in 15.00kg equivalent cartons)





Week	2025 - Current	2025 - Cummulative	2024 - Current	2024 - Cummulative	2023 - Current	2023 - Cummulative
0	0	0	0	0	0	C
1	0	0	0	0	0	C
2	0	0	0	0	0	C
3	0	0	0	0	0	С
4	0	0	0	0	0	C
5	0	0	1,131	1,131	0	C
6	0	0	1,248	2,379	0	C
7	0	0	0	2,379	0	C
8	0	0	0	2,379	0	С
9	0	0	0	2,379	0	С
10	0	0	0	2,379	0	C
11	0	0	1,038	3,417	0	C
12	0	0	0	3,417	0	C
13	684	684	0	3,417	0	C
14	0	684	0	3,417	0	C
15	0	684	0	3,417	0	C
16	0	684	0	3,417	4,485	4,485
17	0	684	0	3,417	0	4,485
18	0	684	0	3,417	0	4,485
19	0	684	0	3,417	0	4,485
20	0	684	0	3,417	0	4,485
21	9,970	10,654	0	3,417	0	4,485
22	0	10,654	24,206	27,623	45,003	49,488
23	0	10,654	0	27,623	150,076	199,565
24	0	10,654	71,601	99,224	271,700	471,265
25	0	10,654	151,017	250,241	155,362	626,627
26	0	10,654	237,934	488,175	77,768	704,395
27	0	10,654	320,739	808,914	1,007,768	1,712,163
28	0	10,654	490,740	1,299,654	942,872	2,655,035
29	0	10,654	1,027,655	2,327,309	1,560,084	4,215,119
30	0	10,654	933,739	3,261,048	989,707	5,204,826
31	0	10,654	603,670	3,864,718	1,092,495	6,297,320
32	0	10,654	2,002,603	5,867,320	1,467,007	7,764,327
33	0	10,654	1,190,139	7,057,459	1,782,847	9,547,174
34	0	10,654	1,245,457	8,302,916	1,536,692	11,083,866
35	0	10,654	2,231,977	10,534,893	1,764,130	12,847,996
36	0	10,654	1,547,447	12,082,340	1,480,150	14,328,146
37	0	10,654	1,745,513	13,827,853	722,824	15,050,970
38	0	10,654	2,912,106	16,739,959	759,041	15,810,010
39	0	10,654	1,179,207	17,919,166	813,207	16,623,218
40	0	10,654	460,651	18,379,817	5,439	16,628,657
41	0	10,654	619,581	18,999,398	760,115	17,388,772
42	0	10,654	31,509	19,030,907	0	17,388,772
43	0	10,654	38,190	19,069,097	281,438	17,670,210
44	0	10,654	8,267	19,077,364	3,575	17,673,785
45	0	10,654	0	19,077,364	233,893	17,907,678
46	0	10,654	0	19,077,364	26,066	17,933,744
47	0	10,654	0	19,077,364	0	17,933,744
48	0	10,654	0	19,077,364	0	17,933,744
49	0	10,654	0	19,077,364	0	17,933,744
50	0	10,654	0	19,077,364	0	17,933,744
51	0	10,654	0	19,077,364	0	17,933,744
52	0	10,654	0	19,077,364	0	17,933,744
53	0	10,654	0	19,077,364	0	17,933,744

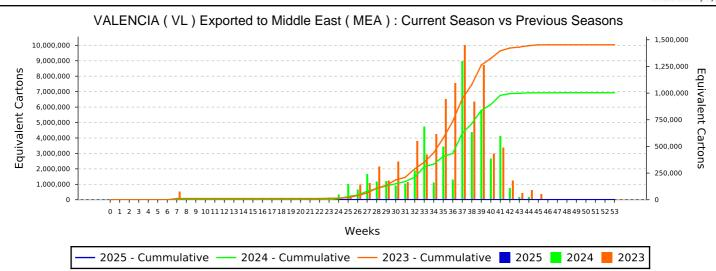
Indemnity:



(with Historical Data)

(Values expressed in 15.00kg equivalent cartons)





Wook	2025 - Current	2025 - Cummulativa	2024 - Current	2024 - Cummulativa	2022 - Current	2022 - Cummulativa
Week 0	2025 - Current 0	2025 - Cummulative	2024 - Current 0	2024 - Cummulative	2023 - Current 0	2023 - Cummulative
1	0	0	0	0	0	<u> </u>
2	0	0	0	0	0	
3	0	0	0	0	0	
4	0	0	0	0	0	
5	0	0	0	0	0	
6	0	0	0	0	0	
7	0	0	0	0	78,573	78,57
8	0	0	0	0	0	78,57
9	0	0	0	0	0	78,57
10	0	0	0	0	0	78,57
11	0	0	0	0	0	78,57
12	0	0	0	0	0	78,57
13	1,646	1,646	0	0	0	78,57
14	0	1,646	0	0	0	78,57
15	0	1,646	0	0	0	78,57
16	0	1,646	0	0	0	78,57
17	0	1,646	0	0	0	78,57
18	0	1,646	0	0	0	78,57
19	0	1,646	0	0	0	78,57
20	0	1,646	0	0	0	78,57
21	4,992	6,638	0	0	0	78,57
22	0	6,638	0	0	0	78,57
23	0	6,638	11,648	11,648	15,028	93,60
24	0	6,638	49,431	61,079	12,754	106,35
25	0	6,638	146,865	207,945	26,941	133,29
26	0	6,638	98,403	306,347	140,995	274,29
27	0	6,638	241,080	547,428	159,395	433,68
28	0	6,638	173,202	720,630	310,704	744,39
29	0	6,638	174,715	895,345	179,639	924,03
30	0	6,638	134,978	1,030,323	358,677	1,282,70
31	0	6,638	152,624	1,182,947	166,892	1,449,59
32	0	6,638	272,397	1,455,344	549,830	1,999,42
33	0	6,638	686,707	2,142,052	424,359	2,423,78
34	0	6,638	160,030	2,302,082	615,883	3,039,67
35	0	6,638	500,348	2,802,429	945,391	3,985,06
36	0	6,638	191,097	2,993,527	1,095,856	5,080,91
37	0	6,638	1,301,860	4,295,386	1,453,150	6,534,06
38	0	6,638	634,110	4,929,496	919,854	7,453,92
39	0	6,638	847,474	5,776,970	1,264,755	8,718,67
40	0	6,638	387,953	6,164,924	432,693	9,151,37
41	0	6,638	596,619	6,761,542	489,650	9,641,02
42	0	6,638	109,763	6,871,305	181,629	9,822,65
43	0	6,638	25,297	6,896,602	63,663	9,886,31
44	0	6,638	24,628	6,921,230	89,962	9,976,27
45	0	6,638	1,664	6,922,894	53,694	10,029,96
46	0	6,638	1,664	6,924,558	4,596	10,034,56
47	0	6,638	4,800	6,929,358	0	10,034,56
48	0	6,638	0	6,929,358	0	10,034,56
49	0	6,638	0	6,929,358	0	10,034,56
50	0	6,638	0	6,929,358	0	10,034,56
51	0	6,638	0	6,929,358	0	10,034,56
52	0	6,638	0	6,929,358	0	10,034,56
53	0	6,638	0	6,929,358	0	10,034,56

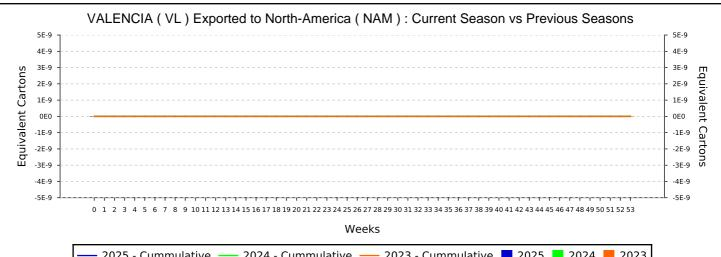
Indemnity:



(with Historical Data)

(Values expressed in 15.00kg equivalent cartons)





Neek	2025 - Current	2025 - Cummulative	2024 - Current	2024 - Cummulative	2023 - Current	2023 - Cummulativ
0	0	0	0	0	0	
1	0	0	0	0	0	
2	0	0	0	0	0	
3	0	0	0	0	0	
4	0	0	0	0	0	
5	0	0	0	0	0	
6	0	0	0	0	0	
7	0	0	0	0	0	
8	0	0	0	0	0	
9	0	0	0	0	0	
11	0	0	0	0	0	
	0	0	0	0	0	
12	0	0	0	0	0	
13 14	0	0	0	0	0	
15	0	0	0	0	0	
	0	0	0	0	0	
16 17	0	0	0	0	0	
18	0	0	0	0	0	
19	0	0	0	0	0	
20	0	0	0	0	0	
21	0	0	0	0	0	
22	0	0	0	0	0	
23	0	0	0	0	0	
24	0	0	0	0	0	
25	0	0	0	0	0	
26	0	0	0	0	0	
27	0	0	0	0	0	
28	0	0	0	0	0	
29	0	0	0	0	0	
30	0	0	0	0	0	
31	0	0	0	0	0	
32	0	0	0	0	0	
33	0	0	0	0	0	
34	0	0	0	0	0	
35	0	0	0	0	0	
36	0	0	0	0	0	
37	0	0	0	0	0	
38	0	0	0	0	0	
39	0	0	0	0	0	
40	0	0	0	0	0	
41	0	0	0	0	0	
42	0	0	0	0	0	
43	0	0	0	0	0	
44	0	0	0	0	0	
45	0	0	0	0	0	
46	0	0	0	0	0	
47	0	0	0	0	0	
48	0	0	0	0	0	
49	0	0	0	0	0	
50	0	0	0	0	0	
51	0	0	0	0	0	
52	0	0	0	0	0	
53	0	0	0	0	0	

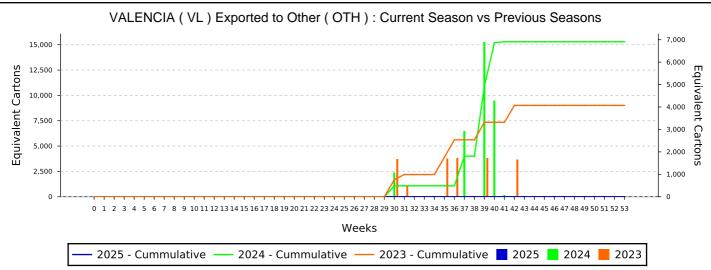
Indemnity:



(with Historical Data)

(Values expressed in 15.00kg equivalent cartons)





Week	2025 - Current	2025 - Cummulative	2024 - Current	2024 - Cummulative	2023 - Current	2023 - Cummulativ
0	0	0	0	0	0	
1	0	0	0	0	0	
2	0	0	0	0	0	
3	0	0	0	0	0	
4	0	0	0	0	0	
5	0	0	0	0	0	
6	0	0	0	0	0	
7	0	0	0	0	0	
8	0	0	0	0	0	
9	0	0	0	0	0	
10	0	0	0	0	0	
11	0	0	0	0	0	
12	0	0	0	0	0	
13	0	0	0	0	0	
14	0	0	0	0	0	
15	0	0	0	0	0	
16	0	0	0	0	0	
17	0	0	0	0	0	
18	0	0	0	0	0	
19	0	0	0	0	0	
20	0	0	0	0	0	
21	0	0	0	0	0	
22	0	0	0	0	0	
23	0	0	0	0	0	
24	0	0	0	0	0	
25	0	0	0	0	0	
26	0	0	0	0	0	
27	0	0	0	0	0	
28	0	0	0	0	0	
29	0	0	0	0	0	
30	0	0	1,082	1,082	1,685	
31	0	0	0	1,082	507	
32	0	0	0	1,082	0	
33	0	0	0	1,082	0	
34	0	0	0	1,082	0	
35	0	0	0	1,082	1,707	
36	0	0	0	1,082	1,719	
37	0	0	2,926	4,008	0	
38	0	0	2,920	4,008	0	
39	0	0	6,908	10,916	1,729	
40	0	0	4,290	15,206	0	
41	0	0	4,290	15,294	0	
42	0	0	0	15,294	1,667	
43	0	0	0	15,294	0	
44	0	0	0	15,294	0	
45	0	0	0	15,294	0	
46	0	0	0	15,294	0	
47	0	0	0	15,294	0	
48	0	0	0		0	
49				15,294		
	0	0	0	15,294	0	
50	0	0	0	15,294	0	
51 52	0	0	0	15,294	0	
52	0	0	0	15,294	0	

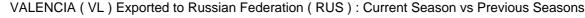
Indemnity:

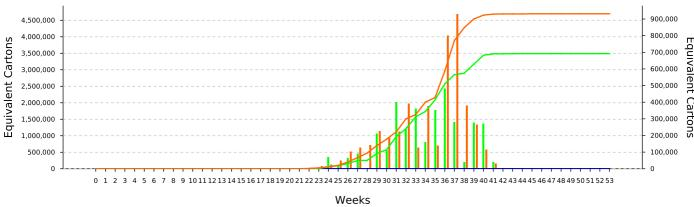


(with Historical Data)

(Values expressed in 15.00kg equivalent cartons)







— 2025 - Cummulative —— 2024 - Cummulative —— 2023 - Cummulative ■ 2025 ■ 2024 ■ 2023

Week	2025 - Current	2025 - Cummulative	2024 - Current	2024 - Cummulative	2023 - Current	2023 - Cummulative
0	0	0	0	0	0	d
1	0	0	0	0	0	d
2	0	0	0	0	0	d
3	0	0	0	0	0	q
4	0	0	0	0	0	q
5	0	0	0	0	0	q
6	0	0	0	0	0	q
7	0	0	0	0	0	q
8	0	0	0	0	0	q
9	0	0	0	0	0	q
10	0	0	0	0	0	q
11	0	0	0	0	0	q
12	0	0	0	0	0	q
13	0	0	0	0	0	q
14	0	0	0	0	0	q
15	0	0	0	0	0	q
16	0	0	0	0	0	q
17	0	0	0	0	0	q
18	0	0	0	0	0	9
19	0	0	0	0	0	q
20	0	0	0	0	0	9
21	1,383	1,383	0	0	2,051	2,051
22	0	1,383	2,038	2,038	6,529	8,580
23	0	1,383	0	2,038	17,356	25,936
24	0	1,383	69,281	71,319	26,745	52,681
25	0	1,383	21,611	92,931	48,955	101,636
26	0	1,383	64,783	157,714	103,082	204,718
27	0	1,383	92,636	250,350	128,567	333,285
28	0	1,383	3,038	253,388	142,976	476,260
29	0	1,383	212,072	465,460	227,829	704,089
30	0	1,383	109,995	575,455	191,425	895,514
31 32	0	1,383	399,830	975,284	224,463	1,119,977
33	0	1,383	238,750	1,214,035	393,259	1,513,235
33	0	1,383	360,673	1,574,708	127,404	1,640,639
35	0	1,383	159,575	1,734,283	377,550	2,018,189
36	0	1,383 1,383	354,527	2,088,810	140,947	2,159,136 2,959,847
37			482,238	2,571,048	800,710	
38	0	1,383	281,148	2,852,196	931,536	3,891,383
39	0	1,383 1,383	40,914 277,656	2,893,110	381,057	4,272,440 4,539,612
40	0	1,383	277,656	3,170,766 3,441,638	267,172 116,311	4,539,612
41	0	1,383	39,633	3,441,638	31,190	4,687,112
42	0	1,383	39,633	3,481,271	4,867	4,687,112
43	0	1,383	2,884	3,487,483	4,807	4,691,979
44	0	1,383	1,468	3,487,463	0	4,691,979 4,691,979
45	0	1,383	0	3,488,952	5,067	4,697,046
46	0	1,383	0	3,488,952	0	4,697,046
47	0	1,383	0	3,488,952	0	4,697,046
48	0	1,383	0	3,488,952	0	4,697,046
49	0	1,383	0	3,488,952	0	4,697,046
50	0	1,383	0	3,488,952	0	4,697,046
51	0	1,383	0	3,488,952	0	4,697,046
52	0	1,383	0	3,488,952	0	4,697,046
53	0	1,383	0	3,488,952	0	4,697,046
	1 0	1,303	U	3,400,932	U	4,097,040

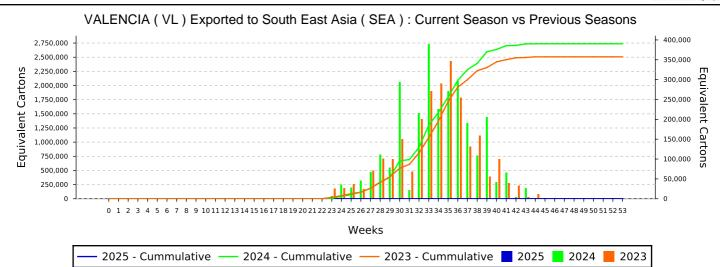
Indemnity:



(with Historical Data)

(Values expressed in 15.00kg equivalent cartons)





Mank	2025 Current	2025 Cummon detino	2024 Current	2024 Cumama dativa	2022 Cument	2022 Cumamarulatirus
Week 0	2025 - Current 0	2025 - Cummulative	2024 - Current 0	2024 - Cummulative	2023 - Current 0	2023 - Cummulative
1	0	0	0	0	0	Ü
2	0	0	0	0	0	
3	0	0	0	0	0	
4	0	0	0	0	0	
5	0	0	0	0	0	
6	0	0	0	0	0	
7	0	0	0	0	0	
8	0	0	0	0	0	
9	0	0	0	0	0	
10	0	0	0	0	0	
11	0	0	0	0	0	
12	0	0	0	0	0	
13	0	0	0	0	0	(
14	0	0	0	0	0	
15	0	0	0	0	0	
16	0	0	0	0	0	
17	0	0	0	0	0	
18	0	0	0	0	0	(
19	0	0	0	0	0	
20	0	0	0	0	0	
21	0	0	0	0	0	
22	0	0	0	0	0	
23	0	0	7,488	7,488	26,241	26,241
24	0	0	36,090	43,578	27,087	53,328
25	0	0	28,253	71,831	37,150	90,478
26	0	0	46,538	118,369	24,775	115,253
27	0	0	66,800	185,169	71,341	186,594
28	0	0	111,657	296,826	100,925	287,519
29	0	0	78,124	374,950	100,658	388,178
30	0	0	294,023	668,973	150,043	538,220
31	0	0	22,133	691,106	69,199	607,420
32	0	0	215,560	906,666	200,386	807,806
33	0	0	390,309	1,296,975	271,302	1,079,108
34	0	0	225,772	1,522,747	289,680	1,368,788
35	0	0	271,363	1,794,110	346,363	1,715,151
36	0	0	296,452	2,090,562	255,584	1,970,735
37	0	0	190,341	2,280,903	131,618	2,102,353
38	0	0	109,162	2,390,065	159,227	2,261,580
39	0	0	205,900	2,595,965	55,572	2,317,152
40	0	0	41,635	2,637,601	99,871	2,417,023
41	0	0	65,597	2,703,198	39,923	2,456,946
42	0	0	4,828	2,708,026	32,815	2,489,761
43	0	0	27,593	2,735,619	5,010	2,494,770
44	0	0	1,664	2,737,283	11,779	2,506,549
45	0	0	0	2,737,283	0	2,506,549
46	0	0	0	2,737,283	0	2,506,549
47	0	0	0	2,737,283	0	2,506,549
48	0	0	0	2,737,283	0	2,506,549
49	0	0	0	2,737,283	0	2,506,549
50	0	0	0	2,737,283	0	2,506,549
51	0	0	0	2,737,283	0	2,506,549
52	0	0	0	2,737,283	0	2,506,549
53	0	0	0	2,737,283	0	2,506,549

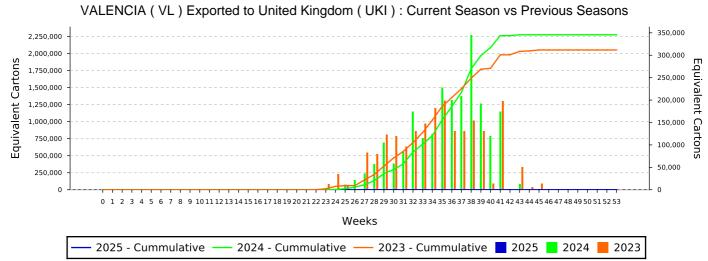
Indemnity:



(with Historical Data)

(Values expressed in 15.00kg equivalent cartons)





Week	2025 - Current	2025 - Cummulative	2024 - Current	2024 - Cummulative	2023 - Current	2023 - Cummulative
0	2023 - Current 0	2023 - Cummulative	2024 - Garrent 0	0	0 2023 - Current	2023 - Cultimulative
1	0	0	0	0	0	
2	0	0	0	0	0	
3				0		
4	0	0	0		0	
5	0	0	0	0	0	
	0	0	0	0	0	
6	0	0	0	0	0	
7	0	0	0	0	0	
8	0	0	0	0	0	
9	0	0	0	0	0	
10	0	0	0	0	0	
11	0	0	0	0	0	
12	0	0	0	0	0	
13	0	0	0	0	0	
14	0	0	0	0	0	
15	0	0	0	0	0	
16	0	0	0	0	0	
17	0	0	0	0	0	
18	0	0	0	0	0	
19	0	0	0	0	0	
20	0	0	0	0	0	
21	0	0	0	0	0	
22	0	0	1,563	1,563	1,564	1,56
23	0	0	0	1,563	12,489	14,05
24						
25	0	0	1,701	3,265	35,571	49,62
	0	0	12,092	15,357	11,029	60,65
26	0	0	22,282	37,638	32	60,68
27	0	0	36,038	73,676	82,986	143,67
28	0	0	57,345	131,022	79,781	223,45
29	0	0	105,922	236,944	123,273	346,72
30	0	0	58,853	295,797	120,136	466,86
31	0	0	84,419	380,216	95,952	562,81
32	0	0	174,500	554,716	130,872	693,68
33	0	0	115,958	670,674	147,665	841,35
34	0	0	123,821	794,495	181,985	1,023,33
35	0	0	227,916	1,022,411	198,802	1,222,13
36	0	0	199,734	1,222,145	131,220	1,353,35
37	0	0	208,806	1,430,951	131,420	1,484,77
38	0	0	345,643	1,776,594	154,115	1,638,89
39	0	0	192,520	1,969,114	131,063	1,769,95
40	0	0	119,828	2,088,942	13,977	1,783,93
41	0	0	174,393	2,263,335	197,873	1,981,80
42	0	0	416	2,263,751	0	1,981,80
43	0	0	12,797	2,276,547	50,950	2,032,75
44	0	0	0	2,276,547	6,412	2,032,73
45	0	0	0	2,276,547	14,107	2,039,77
46						
47	0	0	0	2,276,547	0	2,053,2
	0	0	0	2,276,547	0	2,053,2
48	0	0	0	2,276,547	0	2,053,2
49	0	0	0	2,276,547	0	2,053,2
50	0	0	0	2,276,547	0	2,053,27
51	0	0	0	2,276,547	0	2,053,27
52	0	0	0	2,276,547	0	2,053,27
53	0	0	0	2,276,547	0	2,053,27

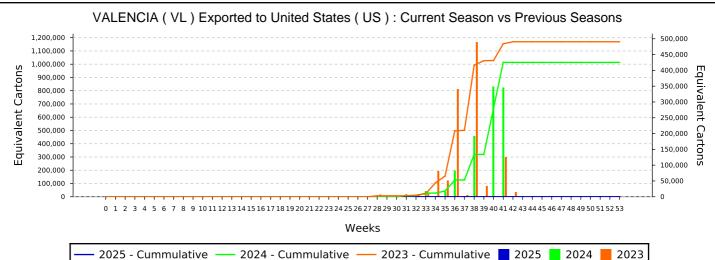
Indemnity:



(with Historical Data)

(Values expressed in 15.00kg equivalent cartons)





Week	2025 - Current	2025 - Cummulative	2024 - Current	2024 - Cummulative	2023 - Current	2023 - Cummulative
0	0	0	0	0	0	
1	0	0	0	0	0	
2	0	0	0	0	0	
3	0	0	0	0	0	
4	0	0	0	0	0	
5	0	0	0	0	0	
6	0	0	0	0	0	
7	0	0	0	0	0	
8	0	0	0	0	0	
9	0	0	0	0	0	
10	0	0	0	0	0	
11	0	0	0	0	0	
12						
	0	0	0	0	0	
13	0	0	0	0	0	
14	0	0	0	0	0	
15	0	0	0	0	0	
16	0	0	0	0	0	
17	0	0	0	0	0	
18	0	0	0	0	0	
19	0	0	0	0	0	
20	0	0	0	0	0	
21	0	0	0	0	0	
22	0	0	0	0	0	
23	0	0	0	0	0	
24	0	0	0	0	0	
25	0	0	0	0	393	
26	0	0	0	0	0	
27	0	0	0	0	0	
28	0	0	0	0		7
29					6,699	7
	0	0	0	0	0	7
30	0	0	0	0	0	7
31	0	0	8,653	8,653	0	7
32	0	0	0	8,653	4,855	11
33	0	0	18,779	27,432	10,582	22
34	0	0	0	27,432	81,853	104
35	0	0	15,830	43,261	51,906	156
36	0	0	83,473	126,735	340,380	496
37	0	0	0	126,735	4,949	501
38	0	0	192,519	319,254	490,473	992
39	0	0	0	319,254	34,377	1,026
40	0	0	348,428	667,682	1,535	1,028
41	0	0	345,775	1,013,458	126,031	1,154
42	0	0	0	1,013,458	15,079	1,169
43	0	0	0	1,013,458	0	1,169
44	0	0	0	1,013,458	0	1,169
45	0	0	0	1,013,458	0	1,169
46	0	0			0	
47			0	1,013,458		1,169
	0	0	0	1,013,458	0	1,169
48	0	0	0	1,013,458	0	1,169
49	0	0	0	1,013,458	0	1,169
50	0	0	0	1,013,458	0	1,169
51	0	0	0	1,013,458	0	1,169
52	0	0	0	1,013,458	0	1,169
53	0	0	0	1,013,458	0	1,16

Indemnity:



(with Historical Data)

(Values expressed in 15.00kg equivalent cartons)



Glossary of Key Terms

Actual Cartons (ActCtn)

• Number of cartons that are on a pallet as provided by data source. (The number cartons can differ depending on the pack type code e.g. J60B has 2 cartons, and A15C has 80 cartons)

Country of Origin

Reports are based on South African exports only. The country of origin code in the data source is ZA.

Equivalent Cartons (EqvCtns)

- The net mass provided by the data source, divided by the standard mass as per commodity.
- Nett mass is validated to be within certain tolerance based on pack type codes. e.g. Grapes standard mass is
 4.5 kg where the Oranges are 15kg and Grapefruit is at 17kg

Pallet Quantity (Plt_Qty)

The Pallet Quantity provided by data source. No distinction is made between pallet types

Port Of Loading (POL)

Port of Loading

Shipped Date

- Shipped date is the sail date from the Port of Loading for the vessel.
- Pomefruit & Stonefruit Shipped Date / Export Week is the date of the last South African port of loading
- (Initially the shipped date is received from the data source.
 The vessel sail date is updated according to Marine traffic and Transnet to use the actual shipped dates)

Shipped_week

- The week of the year, starting on a Monday, derived from the shipped date.
- Pome and Stone fruit use Shipped_week_za in this field.

Shipped_week_pol

• The week of the year, starting on a Monday, derived from the shipped date when the vessel left the port.

Shipped week za

• The week of the year, starting on a Monday, derived from the shipped date when the vessel left the last South African POL. (NOT the port the container was loaded in)

Indemnity.

Note: The airfreight volumes are supplied by PPECB.



agrihub ORANGES Despatch Summary per Export

(with Historical Data)

(Values expressed in 15.00kg equivalent cartons)



Glossary of Key Terms

Year To Date (YTD)

Year To Date (YTD) Data for the current season. The season dates are managed on commodity level.

Indemnity: