agrihub ORANGES Despatch Summary per Export

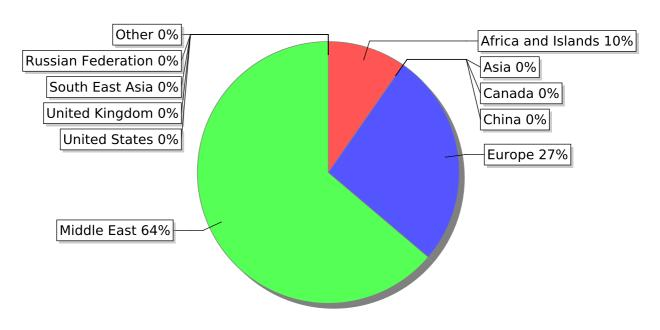
(with Historical Data)

(Values expressed in 15.00kg equivalent cartons)

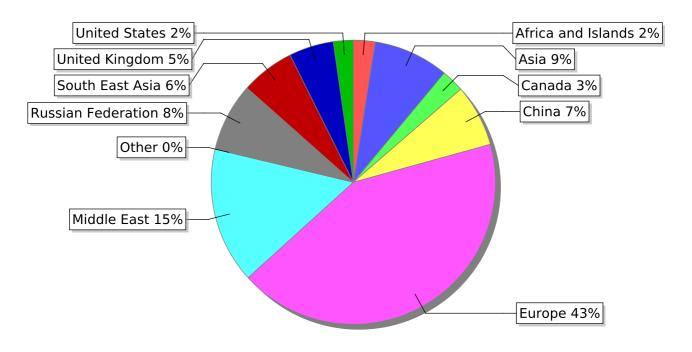


VALENCIA (VL): Current Season vs Previous Season

Current Season (2025) (YTD)



Previous Season (2024) (YTD)



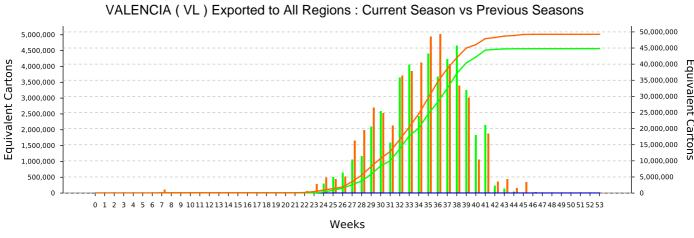
Indemnity:



(with Historical Data)

(Values expressed in 15.00kg equivalent cartons)





| Weeks | | | | | | | | | |
|---|----------------|--------------------|----------------|--------------------|----------------|--------------------|--|--|--|
| — 2025 - cummulative — 2024 - cummulative — 2023 - cummulative 📘 2025 💆 2024 📕 2023 | | | | | | | | | |
| Week | 2025 - Current | 2025 - Cummulative | 2024 - Current | 2024 - Cummulative | 2023 - Current | 2023 - Cummulative | | | |
| 0 | 0 | 0 | 0 | 0 | 0 | d | | | |
| 1 | 250 | 250 | 0 | 0 | 0 | d | | | |

| _ | | | | | | |
|----|-------|-------|-----------|------------|-----------|------------|
| 0 | 0 | 0 | 0 | 0 | | 9 |
| 1 | 250 | 250 | 0 | 0 | | 9 |
| 2 | 0 | 250 | 0 | 0 | | 9 |
| 3 | 0 | 250 | 0 | 0 | | 256 |
| 4 | 0 | 250 | 0 | 0 | 0 | 256 |
| 5 | 0 | 250 | 1,131 | 1,131 | 0 | 256 |
| 6 | 0 | 250 | 1,248 | 2,379 | 0 | 256 |
| 7 | 0 | 250 | 0 | 2,379 | 104,249 | 104,505 |
| 8 | 0 | 250 | 0 | 2,379 | 0 | 104,505 |
| 9 | 0 | 250 | 0 | 2,379 | 0 | 104,505 |
| 10 | 0 | 250 | 0 | 2,379 | 0 | 104,505 |
| 11 | 0 | 250 | 1,038 | 3,417 | 0 | 104,505 |
| 12 | 0 | 250 | 0 | 3,417 | 0 | 104,505 |
| 13 | 2,330 | 2,580 | 0 | 3,417 | 0 | 104,505 |
| 14 | 0 | 2,580 | 0 | 3,417 | 0 | 104,505 |
| 15 | 0 | 2,580 | 0 | 3,417 | 0 | 104,505 |
| 16 | 0 | 2,580 | 0 | 3,417 | 4,485 | 108,990 |
| 17 | 0 | 2,580 | 0 | 3,417 | 0 | 108,990 |
| 18 | 0 | 2,580 | 0 | 3,417 | 0 | 108,990 |
| 19 | 0 | 2,580 | 0 | 3,417 | 0 | 108,990 |
| 20 | 0 | 2,580 | 0 | 3,417 | 0 | 108,990 |
| 21 | 0 | 2,580 | 0 | 3,417 | 2,051 | 111,041 |
| 22 | 0 | 2,580 | 27,808 | 31,225 | 65,944 | 176,986 |
| 23 | 0 | 2,580 | 29,952 | 61,177 | 287,963 | 464,948 |
| 24 | 0 | 2,580 | 300,122 | 361,299 | 482,990 | 947,938 |
| 25 | 0 | 2,580 | 503,887 | 865,186 | 433,499 | 1,381,437 |
| 26 | 0 | 2,580 | 652,355 | 1,517,541 | 511,041 | 1,892,478 |
| 27 | 0 | 2,580 | 1,053,476 | 2,571,017 | 1,649,357 | 3,541,835 |
| 28 | 0 | 2,580 | 1,160,306 | 3,731,324 | 1,992,649 | 5,534,485 |
| 29 | 0 | 2,580 | 2,098,901 | 5,830,225 | 2,697,523 | 8,232,008 |
| 30 | 0 | 2,580 | 2,593,948 | 8,424,173 | 2,526,749 | 10,758,757 |
| 31 | 0 | 2,580 | 1,595,422 | 10,019,596 | 2,126,335 | 12,885,092 |
| 32 | 0 | 2,580 | 3,639,865 | 13,659,461 | 3,707,516 | 16,592,608 |
| 33 | 0 | 2,580 | 4,058,648 | 17,718,109 | 3,843,693 | 20,436,301 |
| 34 | 0 | 2,580 | 2,423,145 | 20,141,254 | 4,123,108 | 24,559,409 |
| 35 | 0 | 2,580 | 4,404,736 | 24,545,990 | 4,946,597 | 29,506,006 |
| 36 | 0 | 2,580 | 3,671,425 | 28,217,415 | 5,015,181 | 34,521,187 |
| 37 | 0 | 2,580 | 4,232,821 | 32,450,236 | 4,059,453 | 38,580,640 |
| 38 | 0 | 2,580 | 4,652,057 | 37,102,293 | 3,391,788 | 41,972,428 |
| 39 | 0 | 2,580 | 3,258,701 | 40,360,994 | 3,012,423 | 44,984,852 |
| 40 | 0 | 2,580 | 1,828,405 | 42,189,399 | 1,049,417 | 46,034,269 |
| 41 | 0 | 2,580 | 2,151,731 | 44,341,130 | 1,875,893 | 47,910,161 |
| 42 | 0 | 2,580 | 235,824 | 44,576,954 | 356,786 | 48,266,947 |
| 43 | 0 | 2,580 | 141,619 | 44,718,573 | 447,415 | 48,714,362 |
| 44 | 0 | 2,580 | 48,136 | 44,766,709 | 156,281 | 48,870,644 |
| 45 | 0 | 2,580 | 8,875 | 44,775,585 | 343,056 | 49,213,700 |
| 46 | 0 | 2,580 | 18,379 | 44,793,964 | 32,299 | 49,245,998 |
| 47 | 0 | 2,580 | 8,813 | 44,802,777 | 7,369 | 49,253,367 |
| 48 | 0 | 2,580 | 0 | 44,802,777 | 4,955 | 49,258,322 |
| 49 | 0 | 2,580 | 0 | 44,802,777 | 92 | 49,258,414 |
| 50 | 0 | 2,580 | 9,946 | 44,812,723 | 0 | 49,258,414 |
| 51 | 0 | 2,580 | 8,320 | 44,821,043 | 0 | 49,258,414 |
| 52 | 0 | 2,580 | 0,320 | 44,821,043 | 0 | 49,258,414 |
| 53 | 0 | 2,580 | 0 | 44,821,043 | 0 | 49,258,414 |
| 55 | l 0 | 2,580 | l 0 | 44,621,043 | 1 | 49,258,41 |

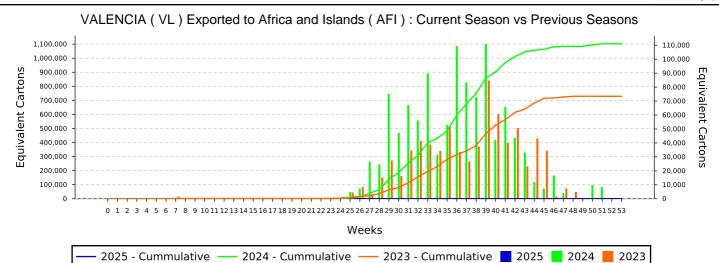
Indemnity:



(with Historical Data)

(Values expressed in 15.00kg equivalent cartons)





| Week | 2025 - Current | 2025 - Cummulative | 2024 - Current | 2024 - Cummulative | 2023 - Current | 2023 - Cummulative |
|------|----------------|--------------------|----------------|--------------------|----------------|--------------------|
| 0 | 0 | 0 | 0 | 0 | 0 | (|
| 1 | 250 | 250 | 0 | 0 | 0 | (|
| 2 | 0 | 250 | 0 | 0 | 0 | (|
| 3 | 0 | 250 | 0 | 0 | 256 | 250 |
| 4 | 0 | 250 | 0 | 0 | 0 | 25 |
| 5 | 0 | 250 | 0 | 0 | 0 | 25 |
| 6 | 0 | 250 | 0 | 0 | 0 | 25 |
| 7 | 0 | 250 | 0 | 0 | 1,744 | 2,00 |
| 8 | 0 | 250 | 0 | 0 | 0 | 2,00 |
| 9 | 0 | 250 | 0 | 0 | 0 | 2,00 |
| 10 | 0 | 250 | 0 | 0 | 0 | 2,00 |
| 11 | 0 | 250 | 0 | 0 | 0 | 2,00 |
| 12 | 0 | 250 | 0 | 0 | 0 | 2,00 |
| 13 | 0 | 250 | 0 | 0 | 0 | 2,00 |
| 14 | 0 | 250 | 0 | 0 | 0 | 2,00 |
| 15 | 0 | 250 | 0 | 0 | 0 | 2,00 |
| 16 | 0 | 250 | 0 | 0 | 0 | 2,00 |
| 17 | 0 | 250 | 0 | 0 | 0 | 2,00 |
| 18 | 0 | 250 | 0 | 0 | 0 | 2,00 |
| 19 | 0 | 250 | 0 | 0 | 0 | 2,00 |
| 20 | 0 | 250 | 0 | 0 | 0 | 2,00 |
| 21 | 0 | 250 | 0 | 0 | 0 | 2,00 |
| 22 | 0 | 250 | 0 | 0 | 0 | 2,00 |
| 23 | 0 | 250 | 0 | 0 | 843 | 2,84 |
| 24 | 0 | 250 | 0 | 0 | 1,403 | 4,24 |
| 25 | 0 | 250 | 4,992 | 4,992 | 4,386 | 8,63 |
| 26 | 0 | 250 | 7,458 | 12,450 | 8,506 | 17,13 |
| 27 | 0 | 250 | 26,574 | 39,024 | 3,371 | 20,50 |
| 28 | 0 | 250 | 24,389 | 63,413 | 15,255 | 35,76 |
| 29 | 0 | 250 | 74,963 | 138,377 | 27,429 | 63,19 |
| 30 | 0 | 250 | 47,235 | 185,611 | 16,261 | 79,45 |
| 31 | 0 | 250 | 67,283 | 252,894 | 34,452 | 113,90 |
| 32 | 0 | 250 | 56,214 | 309,108 | 41,533 | 155,44 |
| 33 | 0 | 250 | 89,908 | 399,016 | 38,981 | 194,42 |
| 34 | 0 | 250 | 31,275 | 430,291 | 34,246 | 228,66 |
| 35 | 0 | 250 | 52,666 | 482,957 | 51,575 | 280,24 |
| 36 | 0 | 250 | 109,539 | 592,496 | 33,637 | 313,87 |
| 37 | 0 | 250 | 83,281 | 675,778 | 26,662 | 340,54 |
| 38 | 0 | 250 | 72,839 | 748,617 | 37,530 | 378,07 |
| 39 | 0 | 250 | 111,029 | 859,645 | 84,882 | 462,95 |
| 40 | 0 | 250 | 42,136 | 901,781 | 60,728 | 523,68 |
| 41 | 0 | 250 | 65,627 | 967,409 | 39,774 | 563,45 |
| 42 | 0 | 250 | 43,534 | 1,010,943 | 50,644 | 614,09 |
| 43 | 0 | 250 | 33,195 | 1,044,138 | 23,171 | 637,27 |
| 44 | 0 | 250 | 12,109 | 1,056,246 | 43,091 | 680,36 |
| 45 | 0 | 250 | 7,211 | 1,063,458 | 34,623 | 714,98 |
| 46 | 0 | 250 | 16,715 | 1,080,173 | 1,636 | 716,62 |
| 47 | 0 | 250 | 4,014 | 1,084,187 | 7,369 | 723,98 |
| 48 | 0 | 250 | 0 | 1,084,187 | 4,955 | 728,94 |
| 49 | 0 | 250 | 0 | 1,084,187 | 92 | 729,03 |
| 50 | 0 | 250 | 9,946 | 1,094,133 | 0 | 729,03 |
| 51 | 0 | 250 | 8,320 | 1,102,453 | 0 | 729,03 |
| 52 | 0 | 250 | 0 | 1,102,453 | 0 | 729,03 |
| 53 | 0 | 250 | 0 | 1,102,453 | 0 | 729,03 |

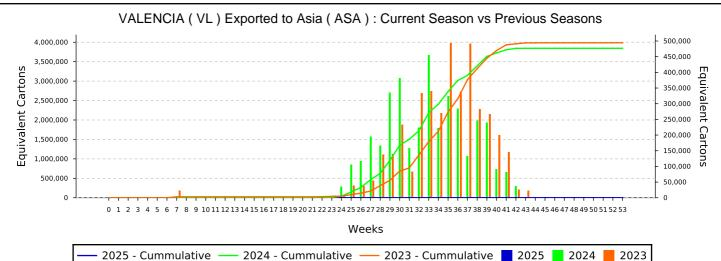
Indemnity:



(with Historical Data)

(Values expressed in 15.00kg equivalent cartons)





| • | | | | | | |
|------|----------------|--------------------|----------------|--------------------|----------------|-------------------|
| Week | 2025 - Current | 2025 - Cummulative | 2024 - Current | 2024 - Cummulative | 2023 - Current | 2023 - Cummulativ |
| 0 | 0 | 0 | 0 | 0 | 0 | |
| 1 | 0 | 0 | 0 | 0 | 0 | |
| 2 | 0 | 0 | 0 | 0 | 0 | |
| 3 | 0 | 0 | 0 | 0 | 0 | |
| 4 | 0 | 0 | 0 | 0 | 0 | |
| 5 | 0 | 0 | 0 | 0 | 0 | |
| 6 | 0 | 0 | 0 | 0 | 0 | |
| 7 | 0 | 0 | 0 | 0 | 23,932 | 23 |
| 8 | 0 | 0 | 0 | 0 | 0 | 23 |
| 9 | 0 | 0 | 0 | 0 | 0 | 23 |
| 10 | 0 | 0 | 0 | 0 | 0 | 23 |
| 11 | 0 | 0 | 0 | 0 | 0 | 23 |
| 12 | 0 | 0 | 0 | 0 | 0 | 23 |
| 13 | 0 | 0 | 0 | 0 | 0 | 23 |
| 14 | 0 | 0 | 0 | 0 | 0 | 23 |
| 15 | 0 | 0 | 0 | 0 | 0 | 23 |
| 16 | 0 | 0 | 0 | 0 | 0 | 2: |
| 17 | 0 | 0 | 0 | | 0 | 23 |
| 18 | | | | 0 | | |
| 19 | 0 | 0 | 0 | 0 | 0 | 20 |
| | 0 | 0 | 0 | 0 | 0 | 2: |
| 20 | 0 | 0 | 0 | 0 | 0 | 23 |
| 21 | 0 | 0 | 0 | 0 | 0 | 23 |
| 22 | 0 | 0 | 0 | 0 | 3,157 | 27 |
| 23 | 0 | 0 | 5,824 | 5,824 | 7,893 | 34 |
| 24 | 0 | 0 | 35,745 | 41,569 | 6,469 | 4 |
| 25 | 0 | 0 | 106,748 | 148,316 | 38,706 | 80 |
| 26 | 0 | 0 | 117,988 | 266,304 | 36,759 | 116 |
| 27 | 0 | 0 | 195,146 | 461,450 | 55,047 | 17 |
| 28 | 0 | 0 | 166,026 | 627,476 | 137,990 | 309 |
| 29 | 0 | 0 | 335,676 | 963,151 | 139,727 | 449 |
| 30 | 0 | 0 | 382,618 | 1,345,769 | 233,825 | 683 |
| 31 | 0 | 0 | 158,161 | 1,503,930 | 83,728 | 767 |
| 32 | 0 | 0 | 223,563 | 1,727,493 | 333,426 | 1,100 |
| 33 | 0 | 0 | 455,650 | 2,183,143 | 340,511 | 1,44 |
| 34 | 0 | 0 | 222,978 | 2,406,122 | 270,509 | 1,71 |
| 35 | 0 | 0 | 323,848 | 2,729,969 | 494,383 | 2,200 |
| 36 | 0 | 0 | 284,896 | 3,014,865 | 339,131 | 2,54 |
| 37 | 0 | 0 | 132,465 | 3,147,330 | 492,470 | 3,03 |
| 38 | 0 | 0 | 245,934 | 3,393,264 | 282,419 | 3,320 |
| 39 | 0 | 0 | 240,351 | | 266,715 | |
| 40 | 0 | 0 | | 3,633,615 | | 3,580 |
| 41 | | | 91,094 | 3,724,709 | 199,993 | 3,786 |
| 41 | 0 | 0 | 81,349 | 3,806,058 | 145,952 | 3,932 |
| | 0 | 0 | 36,712 | 3,842,770 | 27,056 | 3,959 |
| 43 | 0 | 0 | 1,664 | 3,844,434 | 23,183 | 3,982 |
| 44 | 0 | 0 | 0 | 3,844,434 | 1,463 | 3,984 |
| 45 | 0 | 0 | 0 | 3,844,434 | 1,672 | 3,980 |
| 46 | 0 | 0 | 0 | 3,844,434 | 0 | 3,986 |
| 47 | 0 | 0 | 0 | 3,844,434 | 0 | 3,986 |
| 48 | 0 | 0 | 0 | 3,844,434 | 0 | 3,980 |
| 49 | 0 | 0 | 0 | 3,844,434 | 0 | 3,986 |
| 50 | 0 | 0 | 0 | 3,844,434 | 0 | 3,986 |
| 51 | 0 | 0 | 0 | 3,844,434 | 0 | 3,986 |
| 52 | 0 | 0 | 0 | 3,844,434 | 0 | 3,986 |
| 53 | 0 | 0 | 0 | 3,844,434 | 0 | 3,986 |

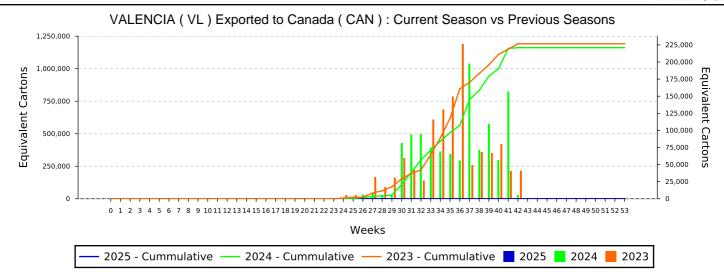
Indemnity:



(with Historical Data)

(Values expressed in 15.00kg equivalent cartons)





| Week | 2025 - Current | 2025 - Cummulative | 2024 - Current | 2024 - Cummulative | 2023 - Current | 2023 - Cummulative |
|------|----------------|--------------------|----------------|--------------------|----------------|--------------------|
| 0 | 0 | 0 | 0 | 0 | 0 | |
| 1 | 0 | 0 | 0 | 0 | 0 | |
| 2 | 0 | 0 | 0 | 0 | 0 | |
| 3 | 0 | 0 | 0 | 0 | 0 | |
| 4 | 0 | 0 | 0 | 0 | 0 | |
| 5 | 0 | 0 | 0 | 0 | 0 | |
| 6 | 0 | 0 | 0 | 0 | 0 | |
| 7 | 0 | 0 | 0 | 0 | 0 | |
| 8 | 0 | 0 | 0 | 0 | 0 | |
| 9 | 0 | 0 | 0 | 0 | 0 | |
| 10 | 0 | 0 | 0 | 0 | 0 | |
| 11 | 0 | 0 | 0 | 0 | 0 | |
| 12 | 0 | 0 | | 0 | 0 | |
| 13 | | | 0 | | | |
| 14 | 0 | 0 | 0 | 0 | 0 | |
| | 0 | 0 | 0 | 0 | 0 | |
| 15 | 0 | 0 | 0 | 0 | 0 | |
| 16 | 0 | 0 | 0 | 0 | 0 | |
| 17 | 0 | 0 | 0 | 0 | 0 | |
| 18 | 0 | 0 | 0 | 0 | 0 | |
| 19 | 0 | 0 | 0 | 0 | 0 | |
| 20 | 0 | 0 | 0 | 0 | 0 | |
| 21 | 0 | 0 | 0 | 0 | 0 | |
| 22 | 0 | 0 | 0 | 0 | 0 | |
| 23 | 0 | 0 | 0 | 0 | 0 | |
| 24 | 0 | 0 | 1,412 | 1,412 | 5,218 | 5,2 |
| 25 | 0 | 0 | 1,828 | 3,240 | 5,735 | 10,9 |
| 26 | 0 | 0 | 6,573 | 9,812 | 913 | 11,8 |
| 27 | 0 | 0 | 8,651 | 18,464 | 31,973 | 43,8 |
| 28 | 0 | 0 | 3,840 | 22,304 | 17,241 | 61,0 |
| 29 | 0 | 0 | 5,745 | 28,049 | 31,315 | 92, |
| 30 | 0 | 0 | 81,625 | 109,674 | 59,856 | 152,2 |
| 31 | 0 | 0 | 93,766 | 203,440 | 42,898 | 195, |
| 32 | 0 | 0 | 94,707 | 298,147 | 26,633 | 221, |
| 33 | 0 | 0 | 75,239 | 373,386 | 116,046 | 337,8 |
| 34 | 0 | 0 | 69,299 | 442,685 | 130,779 | 468.0 |
| 35 | 0 | 0 | 65,354 | 508,039 | 149,647 | 618,2 |
| 36 | 0 | 0 | 55,971 | 564,009 | 226,660 | 844, |
| 37 | 0 | 0 | 197,657 | 761,666 | 49,661 | 894,5 |
| 38 | 0 | 0 | 71,523 | 833,189 | 68,062 | 962, |
| 39 | 0 | 0 | 109,634 | 942,822 | 66,648 | 1,029, |
| 40 | 0 | 0 | 56,525 | 999,347 | 80,321 | 1,109, |
| 41 | 0 | 0 | | | | |
| 42 | 0 | 0 | 156,641 | 1,155,988 | 40,545 | 1,150, |
| 43 | | | 5,734 | 1,161,722 | 41,469 | 1,191, |
| 44 | 0 | 0 | 0 | 1,161,722 | 0 | 1,191, |
| | 0 | 0 | 0 | 1,161,722 | 0 | 1,191, |
| 45 | 0 | 0 | 0 | 1,161,722 | 0 | 1,191, |
| 46 | 0 | 0 | 0 | 1,161,722 | 0 | 1,191, |
| 47 | 0 | 0 | 0 | 1,161,722 | 0 | 1,191, |
| 48 | 0 | 0 | 0 | 1,161,722 | 0 | 1,191, |
| 49 | 0 | 0 | 0 | 1,161,722 | 0 | 1,191, |
| 50 | 0 | 0 | 0 | 1,161,722 | 0 | 1,191, |
| 51 | 0 | 0 | 0 | 1,161,722 | 0 | 1,191, |
| 52 | 0 | 0 | 0 | 1,161,722 | 0 | 1,191, |
| 53 | 0 | 0 | 0 | 1,161,722 | 0 | 1,191,0 |

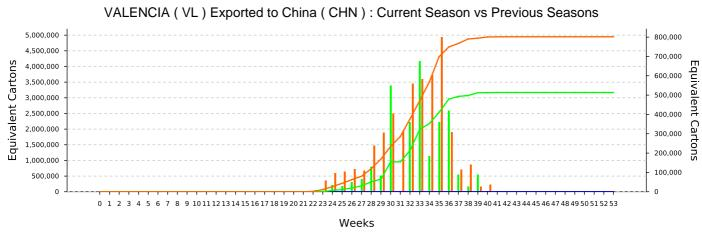
Indemnity:



(with Historical Data)

(Values expressed in 15.00kg equivalent cartons)





| | <u> </u> | 025 - Cummulative | e — 2024 - Cum | nmulative —— 20 | 23 - Cummulative | 2025 2024 | 4 2023 |
|---|----------|-------------------|--------------------|-----------------|--------------------|----------------|---------------|
| | | | | | | | |
| И | Veek | 2025 - Current | 2025 - Cummulative | 2024 - Current | 2024 - Cummulative | 2023 - Current | 2023 - Cummui |

| Week | 2025 - Current | 2025 - Cummulative | 2024 - Current | 2024 - Cummulative | 2023 - Current | 2023 - Cummulative |
|-----------|----------------|--------------------|----------------|------------------------|----------------|--------------------|
| 0 | 0 | 0 | 0 | 0 | 0 | q |
| 1 | 0 | 0 | 0 | 0 | 0 | a |
| 2 | 0 | 0 | 0 | 0 | 0 | Q |
| 3 | 0 | 0 | 0 | 0 | 0 | C |
| 4 | 0 | 0 | 0 | 0 | 0 | C |
| 5 | 0 | 0 | 0 | 0 | 0 | C |
| 6 | 0 | 0 | 0 | 0 | 0 | a |
| 7 | 0 | 0 | 0 | 0 | 0 | C |
| 8 | 0 | 0 | 0 | 0 | 0 | C |
| 9 | 0 | 0 | 0 | 0 | 0 | C |
| 10 | 0 | 0 | 0 | 0 | 0 | C |
| 11 | 0 | 0 | 0 | 0 | 0 | C |
| 12 | 0 | 0 | 0 | 0 | 0 | 0 |
| 13 | 0 | 0 | 0 | 0 | 0 | C |
| 14 | 0 | 0 | 0 | 0 | 0 | C |
| 15 | 0 | 0 | 0 | 0 | 0 | C |
| 16 | 0 | 0 | 0 | 0 | 0 | C |
| 17 | 0 | 0 | 0 | 0 | 0 | |
| 18 | 0 | 0 | 0 | 0 | 0 | |
| 19 | 0 | 0 | 0 | 0 | 0 | |
| 20 | 0 | 0 | 0 | 0 | 0 | |
| 21 | 0 | 0 | 0 | 0 | 0 | 0 |
| 22 | 0 | 0 | 0 | 0 | 9,691 | 9,691 |
| 23 | 0 | 0 | 4,992 | 4,992 | 58,036 | 67,727 |
| 24 | 0 | 0 | 34,861 | 39,853 | 96,043 | 163,770 |
| 25 | 0 | 0 | 30,481 | 70,334 | 104,842 | 268,612 |
| 26 | 0 | 0 | 50,397 | 120,731 | 118,211 | 386,823 |
| 27 | 0 | 0 | 65,811 | 186,542 | 108,909 | 495,732 |
| 28 | 0 | 0 | 130,070 | 316,612 | 238,207 | 733,939 |
| 29 | 0 | 0 | 84,028 | 400,641 | 307,568 | 1,041,507 |
| 30 | 0 | 0 | 549,801 | 950,442 | 405,134 | 1,446,641 |
| 31 | 0 | 0 | 4,884 | 955,326 | 315,749 | 1,762,390 |
| 32 | 0 | 0 | 359,906 | 1,315,232 | 559,715 | 2,322,104 |
| 33 | 0 | 0 | 675,287 | 1,990,519 | 583,996 | 2,906,100 |
| 34 | 0 | 0 | 184,774 | 2,175,293 | 603,931 | 3,510,031 |
| 35 | 0 | 0 | 360,907 | 2,536,200 | 801,745 | 4,311,776 |
| 36 | 0 | 0 | 420,579 | 2,956,779 | 310,133 | 4,621,909 |
| 37 | 0 | 0 | 88,824 | 3,045,603 | 115,142 | 4,737,051 |
| 38 | 0 | 0 | 27,306 | 3,072,909 | 140,011 | 4,877,062 |
| 39 | 0 | 0 | 88,023 | 3,160,932 | 26,303 | 4,903,365 |
| 40 | 0 | 0 | 4,992 | 3,165,924 | 38,547 | 4,941,912 |
| 41 | 0 | 0 | 3,266 | 3,169,189 | 4,838 | 4,946,750 |
| 42 | 0 | 0 | 0 | 3,169,189 | 1,561 | 4,948,312 |
| 43 | 0 | 0 | 0 | 3,169,189 | 0 | 4,948,312 |
| 44 | 0 | 0 | 0 | 3,169,189 | 0 | 4,948,312 |
| 45 | 0 | 0 | 0 | 3,169,189 | 0 | 4,948,312 |
| 46 | 0 | 0 | 0 | 3,169,189 | 0 | 4,948,312 |
| 47 | 0 | 0 | 0 | 3,169,189 | 0 | 4,948,312 |
| 48 | 0 | 0 | 0 | | 0 | 4,948,312 |
| 49 | 0 | 0 | 0 | 3,169,189 3,169,189 | 0 | 4,948,312 |
| 50 | 0 | 0 | 0 | | 0 | 4,948,312 |
| 50 | | | | 3,169,189 | | |
| 52 | 0 | 0 | 0 | 3,169,189 | 0 | 4,948,312 |
| 52 | 0 | 0 | 0 | 3,169,189 | 0 | 4,948,312 |
| <u>03</u> | 0 | 0 | 0 | 3, 169, 189 | 0 | 4,948,312 |

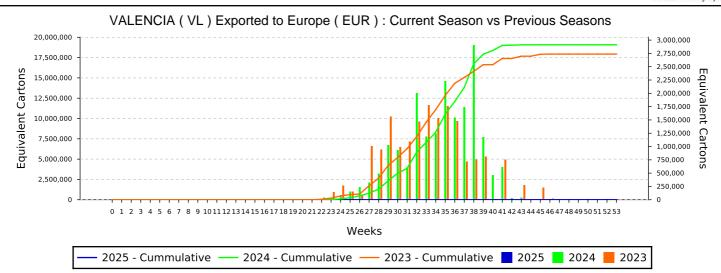
Indemnity:



(with Historical Data)

(Values expressed in 15.00kg equivalent cartons)





| 0 1 2 3 4 5 6 7 8 9 | 0 0 0 0 0 0 0 | 0 0 0 0 0 0 | 0 0 0 0 0 0 0 | 0 0 0 0 | 0 0 0 | 0 0 0 |
|--|---------------------------------|----------------------------|---------------------------------|--------------------------|--------------------|--------------------------|
| 2 3 4 5 6 7 8 9 | 0 0 0 0 0 0 | 0 0 0 | 0 0 0 | 0 | 0 | 0 |
| 3 4 5 6 7 8 9 | 0 0 0 0 0 | 0 0 0 | 0 | | | C |
| 4 5 6 7 8 9 | 0 0 0 0 | 0 | 0 | 0 | 0 | |
| 5 6 7 8 9 | 0 0 0 0 | 0 | | | 0 | C |
| 6 7 8 9 | 0 0 0 | | 4 404 | 0 | 0 | C |
| 7 8 9 | 0 | 0 | 1,131 | 1,131 | 0 | C |
| 8 9 | 0 | | 1,248 | 2,379 | 0 | C |
| 9 | | 0 | 0 | 2,379 | 0 | |
| | | 0 | 0 | 2,379 | 0 | |
| 10 | 0 | 0 | 0 | 2,379 | 0 | |
| | 0 | 0 | 0 | 2,379 | 0 | |
| 11 | 0 | 0 | 1,038 | 3,417 | 0 | |
| 12 | 0 | 0 | 0 | 3,417 | 0 | |
| 13 | 684 | 684 | 0 | 3,417 | 0 | (|
| 14 | 0 | 684 | 0 | 3,417 | 0 | |
| 15 | 0 | 684 | 0 | 3,417 | 0 | |
| 16 | 0 | 684 | 0 | 3,417 | 4,485 | 4,485 |
| 17 | 0 | 684 | 0 | 3,417 | 0 | 4,485 |
| 18 | 0 | 684 | 0 | 3,417 | 0 | 4,485 |
| 19 | 0 | 684 | 0 | 3,417 | 0 | 4,485 |
| 20 | 0 | 684 | 0 | 3,417 | 0 | 4,485 |
| 21 | 0 | 684 | 0 | 3,417 | 0 | 4,485 |
| 22 | 0 | 684 | 24,206 | 27,623 | 45,003 | 49,488 |
| 23 | 0 | 684 | 0 | 27,623 | 150,076 | 199,565 |
| 24 | 0 | 684 | 71,601 | 99,224 | 271,700 | 471,265 |
| 25 | 0 | 684 | 151,017 | 250,241 | 155,362 | 626,627 |
| 26 | 0 | 684 | 237,934 | 488,175 | 77,768 | 704,395 |
| 27 | 0 | 684 | 320,739 | 808,914 | 1,007,768 | 1,712,163 |
| 28 | 0 | 684 | 490,740 | 1,299,654 | 942,872 | 2,655,035 |
| 29 | 0 | 684 | 1,027,655 | 2,327,309 | 1,560,084 | 4,215,119 |
| 30 31 | 0 | 684 | 933,739 | 3,261,048 | 989,707 | 5,204,826 |
| 32 | 0 | 684 | 603,670 | 3,864,718 | 1,092,495 | 6,297,320 |
| 33 | 0 | 684 | 2,002,603 | 5,867,320 | 1,467,007 | 7,764,327 |
| 34 | | 684 | 1,190,139 | 7,057,459 | 1,782,847 | 9,547,174 |
| 35 | 0 | 684 | 1,245,457 | 8,302,916 | 1,536,692 | 11,083,866 |
| 36 | 0 | 684 684 | 2,231,977 | 10,534,893 | 1,764,130 | 12,847,996 |
| 37 | 0 | 684 | 1,547,447 | 12,082,340 | 1,480,150 | 14,328,146 |
| 38 | 0 | 684 | 1,745,513 2,912,106 | 13,827,853 16,739,959 | 722,824 759,041 | 15,050,970 |
| 39 | 0 | 684 | 2,912,106 1,179,207 | 17,919,166 | 759,041 813,207 | 15,810,010 16,623,218 |
| 40 | 0 | 684 | 460,651 | 18,379,817 | 5,439 | 16,628,657 |
| 41 | 0 | 684 | 619,581 | 18,999,398 | 760,115 | 17,388,772 |
| 42 | 0 | 684 | 31,509 | 19,030,907 | 760,713 | 17,388,772 |
| 43 | 0 | 684 | 38,190 | 19,069,097 | 281,438 | 17,670,210 |
| 44 | 0 | 684 | 8,267 | 19,009,097 | 3,575 | 17,673,785 |
| 45 | 0 | 684 | 0,207 | 19,077,364 | 233,893 | 17,907,678 |
| 46 | 0 | 684 | 0 | 19,077,364 | 26,066 | 17,933,744 |
| 47 | 0 | 684 | 0 | 19,077,364 | 0 | 17,933,744 |
| 48 | 0 | 684 | 0 | 19,077,364 | 0 | 17,933,744 |
| 49 | 0 | 684 | 0 | 19,077,364 | 0 | 17,933,744 |
| 50 | 0 | 684 | 0 | 19,077,364 | 0 | 17,933,744 |
| 51 | 0 | 684 | 0 | 19,077,364 | 0 | 17,933,744 |
| 52 | 0 | 684 | 0 | 19,077,364 | 0 | 17,933,744 |
| 53 | 0 | 684 | 0 | 19,077,364 | 0 | 17,933,744 |

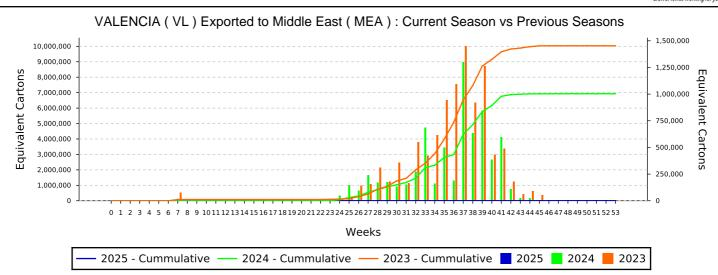
Indemnity:



(with Historical Data)

(Values expressed in 15.00kg equivalent cartons)





| Week | 2025 - Current | 2025 - Cummulative | 2024 - Current | 2024 - Cummulative | 2023 - Current | 2023 - Cummulative |
|------|----------------|--------------------|----------------|--------------------|----------------|--------------------|
| 0 | 0 | 0 | 0 | 0 | 0 | C |
| 1 | 0 | 0 | 0 | 0 | 0 | C |
| 2 | 0 | 0 | 0 | 0 | 0 | C |
| 3 | 0 | 0 | 0 | 0 | 0 | C |
| 4 | 0 | 0 | 0 | 0 | 0 | C |
| 5 | 0 | 0 | 0 | 0 | 0 | C |
| 6 | 0 | 0 | 0 | 0 | 0 | C |
| 7 | 0 | 0 | 0 | 0 | 78,573 | 78,573 |
| 8 | 0 | 0 | 0 | 0 | 0 | 78,573 |
| 9 | 0 | 0 | 0 | 0 | 0 | 78,573 |
| 10 | 0 | 0 | 0 | 0 | 0 | 78,573 |
| 11 | 0 | 0 | 0 | 0 | 0 | 78,573 |
| 12 | 0 | 0 | 0 | 0 | 0 | 78,573 |
| 13 | 1,646 | 1,646 | 0 | 0 | 0 | 78,573 |
| 14 | 0 | 1,646 | 0 | 0 | 0 | 78,573 |
| 15 | 0 | 1,646 | 0 | 0 | 0 | 78,573 |
| 16 | 0 | 1,646 | 0 | 0 | 0 | 78,573 |
| 17 | 0 | 1,646 | 0 | 0 | 0 | 78,573 |
| 18 | 0 | 1,646 | 0 | 0 | 0 | 78,573 |
| 19 | 0 | 1,646 | 0 | 0 | 0 | 78,573 |
| 20 | 0 | 1,646 | 0 | 0 | 0 | 78,573 |
| 21 | 0 | 1,646 | 0 | 0 | 0 | 78,573 |
| 22 | 0 | 1,646 | 0 | 0 | 0 | 78,573 |
| 23 | 0 | 1,646 | 11,648 | 11,648 | 15,028 | 93,602 |
| 24 | 0 | 1,646 | 49,431 | 61,079 | 12,754 | 106,355 |
| 25 | 0 | 1,646 | 146,865 | 207,945 | 26,941 | 133,296 |
| 26 | 0 | 1,646 | 98,403 | 306,347 | 140,995 | 274,292 |
| 27 | 0 | 1,646 | 241,080 | 547,428 | 159,395 | 433,687 |
| 28 | 0 | 1,646 | 173,202 | 720,630 | 310,704 | 744,391 |
| 29 | 0 | 1,646 | 174,715 | 895,345 | 179,639 | 924,030 |
| 30 | 0 | 1,646 | 134,978 | 1,030,323 | 358,677 | 1,282,707 |
| 31 | 0 | 1,646 | 152,624 | 1,182,947 | 166,892 | 1,449,599 |
| 32 | 0 | 1,646 | 272,397 | 1,455,344 | 549,830 | 1,999,429 |
| 33 | 0 | 1,646 | 686,707 | 2,142,052 | 424,359 | 2,423,788 |
| 34 | 0 | 1,646 | 160,030 | 2,302,082 | 615,883 | 3,039,671 |
| 35 | 0 | 1,646 | 500,348 | 2,802,429 | 945,391 | 3,985,062 |
| 36 | 0 | 1,646 | 191,097 | 2,993,527 | 1,095,856 | 5,080,918 |
| 37 | 0 | 1,646 | 1,301,860 | 4,295,386 | 1,453,150 | 6,534,068 |
| 38 | 0 | 1,646 | 634,110 | 4,929,496 | 919,854 | 7,453,922 |
| 39 | 0 | 1,646 | 847,474 | 5,776,970 | 1,264,755 | 8,718,677 |
| 40 | 0 | 1,646 | 387,953 | 6,164,924 | 432,693 | 9,151,370 |
| 41 | 0 | 1,646 | 596,619 | 6,761,542 | 489,650 | 9,641,020 |
| 42 | 0 | 1,646 | 109,763 | 6,871,305 | 181,629 | 9,822,650 |
| 43 | 0 | 1,646 | 25,297 | 6,896,602 | 63,663 | 9,886,313 |
| 44 | 0 | 1,646 | 24,628 | 6,921,230 | 89,962 | 9,976,275 |
| 45 | 0 | 1,646 | 1,664 | 6,922,894 | 53,694 | 10,029,968 |
| 46 | 0 | 1,646 | 1,664 | 6,924,558 | 4,596 | 10,034,565 |
| 47 | 0 | 1,646 | 4,800 | 6,929,358 | 0 | 10,034,565 |
| 48 | 0 | 1,646 | 0 | 6,929,358 | 0 | 10,034,565 |
| 49 | 0 | 1,646 | 0 | 6,929,358 | 0 | 10,034,565 |
| 50 | 0 | 1,646 | 0 | 6,929,358 | 0 | 10,034,565 |
| 51 | 0 | 1,646 | 0 | 6,929,358 | 0 | 10,034,565 |
| 52 | 0 | 1,646 | 0 | 6,929,358 | 0 | 10,034,565 |
| 53 | 0 | 1,646 | 0 | 6,929,358 | 0 | 10,034,565 |

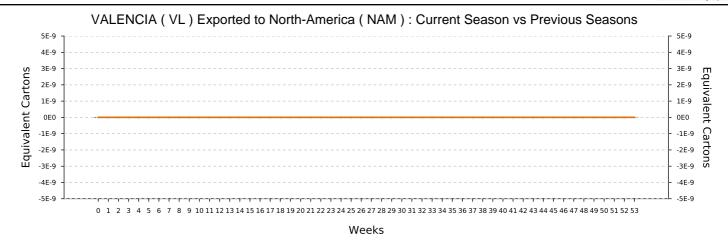
Indemnity:



(with Historical Data)

(Values expressed in 15.00kg equivalent cartons)





| | 025 - Cummulative | 2021 00111 | 202 | | 2020 2024 | |
|----------|-------------------|--------------------|----------------|--------------------|----------------|-------------------|
| Week | 2025 - Current | 2025 - Cummulative | 2024 - Current | 2024 - Cummulative | 2023 - Current | 2023 - Cummulativ |
| 0 | 0 | 0 | 0 | 0 | 0 | |
| 1 | 0 | 0 | 0 | 0 | 0 | |
| 2 | 0 | 0 | 0 | 0 | 0 | |
| 3 | 0 | 0 | 0 | 0 | 0 | |
| | 0 | 0 | 0 | 0 | 0 | |
| 5 | 0 | 0 | 0 | 0 | 0 | |
| 6 7 | 0 | 0 | 0 | 0 | 0 | |
| 8 | 0 | 0 | 0 | 0 | 0 | |
| 9 | 0 | 0 | 0 | 0 | 0 | |
| 10 | 0 | 0 | 0 | 0 | 0 | |
| 11 | 0 | 0 | 0 | 0 | 0 | |
| 12 | 0 | 0 | 0 | 0 | 0 | |
| 13 | 0 | 0 | 0 | 0 | 0 | |
| 14 | 0 | 0 | 0 | 0 | 0 | |
| 15 | 0 | 0 | 0 | 0 | 0 | |
| | 0 | 0 | 0 | 0 | 0 | |
| 16 17 | 0 | 0 | 0 | 0 | 0 | |
| 18 | 0 | 0 | 0 | 0 | 0 | |
| 19 | 0 | 0 | 0 | 0 | 0 | |
| 20 | | 0 | 0 | 0 | | |
| 21 | 0 | | 0 | 0 | 0 | |
| 22 | 0 | 0 | 0 | 0 | 0 | |
| 23 | 0 | 0 | 0 | 0 | 0 | |
| 24 | 0 | 0 | 0 | 0 | 0 | |
| 25 | | | | | | |
| 26 | 0 | 0 | 0 | 0 | 0 | |
| 27 | | 0 | 0 | 0 | | |
| 28 | 0 | 0 | 0 | 0 | 0 | |
| 29 | 0 | 0 | 0 | 0 | 0 | |
| 30 | 0 | 0 | 0 | 0 | 0 | |
| 31 | | 0 | | 0 | 0 | |
| 32 | 0 | 0 | 0 | 0 | 0 | |
| 33 | 0 | 0 | 0 | 0 | | |
| 34 | | | | | 0 | |
| 35 | 0 | 0 | 0 | 0 | 0 | |
| 36 | 0 | 0 | 0 | 0 | 0 | |
| 37 | 0 | 0 | 0 | 0 | 0 | |
| 38 | 0 | 0 | 0 | 0 | 0 | |
| 39 | 0 | 0 | 0 | 0 | 0 | |
| 40 | 0 | 0 | 0 | 0 | 0 | |
| 41 | 0 | 0 | 0 | 0 | 0 | |
| 42 | 0 | 0 | 0 | 0 | 0 | |
| 43 | 0 | 0 | 0 | 0 | 0 | |
| 44 | 0 | 0 | 0 | 0 | | |
| 45 | 0 | 0 | 0 | 0 | 0 | |
| 46 | 0 | 0 | 0 | 0 | | |
| 47 | | | | | 0 | |
| 48 | 0 | 0 | 0 | 0 | 0 | |
| | 0 | 0 | 0 | 0 | 0 | |
| 49 50 | 0 | 0 | 0 | 0 | 0 | |
| | 0 | 0 | 0 | 0 | 0 | |
| 51 | 0 | 0 | 0 | 0 | 0 | |
| 52 | 0 | 0 | 0 | 0 | 0 | |
| | | | | | | |

Indemnity:

53

Agri-hub shall take all reasonable precautions to ensure that any information and data provided by Agri-hub from its information sources are correct. Neither Agri-hub nor any of its directors, employees or information sources take any responsibility for action or losses that might occur as a result of the usage of this information.

0

0

0

0

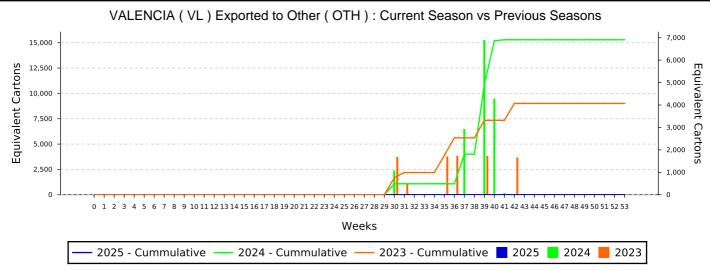
0



(with Historical Data)

(Values expressed in 15.00kg equivalent cartons)





| Week | 2025 - Current | 2025 - Cummulative | 2024 - Current | 2024 - Cummulative | 2023 - Current | 2023 - Cummulative |
|----------|---------------------|--------------------|---------------------|-------------------------|---------------------|--------------------|
| 0 | 2025 - Current 0 | | 2024 - Current 0 | 2024 - Cummulative 0 | 2023 - Current 0 | 2023 - Cummulative |
| 1 | 0 | | 0 | 0 | 0 | |
| 2 | 0 | | 0 | 0 | 0 | |
| 3 | 0 | | 0 | 0 | 0 | |
| 4 | 0 | | 0 | 0 | 0 | |
| 5 | 0 | | 0 | 0 | 0 | |
| 6 | 0 | | 0 | 0 | 0 | |
| 7 | 0 | | 0 | 0 | 0 | |
| 8 | 0 | | 0 | 0 | 0 | |
| 9 | 0 | | 0 | 0 | 0 | |
| 10 | 0 | | 0 | 0 | 0 | |
| 11 | 0 | | 0 | 0 | 0 | |
| 12 | 0 | | 0 | 0 | 0 | |
| 13 | 0 | | 0 | 0 | 0 | |
| 14 | 0 | | 0 | 0 | 0 | |
| 15 | 0 | | 0 | 0 | 0 | (|
| 16 | 0 | | 0 | 0 | 0 | |
| 17 | 0 | | 0 | 0 | 0 | |
| 18 | 0 | | 0 | 0 | 0 | (|
| 19 | 0 | | 0 | 0 | 0 | (|
| 20 | 0 | | 0 | 0 | 0 | (|
| 21 | 0 | | 0 | 0 | 0 | (|
| 22 | 0 | 0 | 0 | 0 | 0 | (|
| 23 | 0 | 0 | 0 | 0 | 0 | (|
| 24 | 0 | 0 | 0 | 0 | 0 | (|
| 25 | 0 | 0 | 0 | 0 | 0 | (|
| 26 | 0 | 0 | 0 | 0 | 0 | (|
| 27 | 0 | 0 | 0 | 0 | 0 | (|
| 28 | 0 | 0 | 0 | 0 | 0 | (|
| 29 | 0 | 0 | 0 | 0 | 0 | (|
| 30 | 0 | 0 | 1,082 | 1,082 | 1,685 | 1,685 |
| 31 | 0 | 0 | 0 | 1,082 | 507 | 2,192 |
| 32 | 0 | | 0 | 1,082 | 0 | 2,192 |
| 33 | 0 | | 0 | 1,082 | 0 | 2,192 |
| 34 | 0 | | 0 | 1,082 | 0 | 2,192 |
| 35 | 0 | | 0 | 1,082 | 1,707 | 3,900 |
| 36 | 0 | | 0 | 1,082 | 1,719 | 5,619 |
| 37 | 0 | | 2,926 | 4,008 | 0 | 5,619 |
| 38 | 0 | | 0 | 4,008 | 0 | 5,619 |
| 39 | 0 | | 6,908 | 10,916 | 1,729 | 7,348 |
| 40 | 0 | | 4,290 | 15,206 | 0 | 7,348 |
| 41 | 0 | | 88 | 15,294 | 0 | 7,348 |
| 42 | 0 | | 0 | 15,294 | 1,667 | 9,015 |
| 43 | 0 | | 0 | 15,294 | 0 | 9,015 |
| 44 | 0 | | 0 | 15,294 | 0 | 9,015 |
| 45 | 0 | | 0 | 15,294 | 0 | 9,018 |
| 46 | 0 | | 0 | 15,294 | 0 | 9,015 |
| 47 | 0 | | 0 | 15,294 | 0 | 9,018 |
| 48 | 0 | | 0 | 15,294 | 0 | 9,018 |
| 49 50 | 0 | | 0 | 15,294 | 0 | 9,018 |
| 50 51 | 0 | | 0 | 15,294 | 0 | 9,018 |
| | 0 | | 0 | 15,294 | 0 | 9,018 |
| 52 | 0 | | 0 | 15,294 | 0 | 9,015 |
| 53 | 0 | 0 | 0 | 15,294 | 0 | 9,015 |

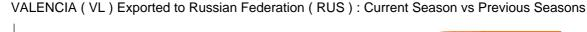
Indemnity:

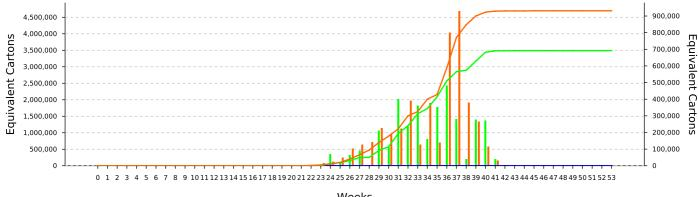


(with Historical Data)

(Values expressed in 15.00kg equivalent cartons)







— 2025 - Cummulative — 2024 - Cummulative — 2023 - Cummulative 📘 2025 📘 2024 📘 2023

| Week | 2025 - Current | 2025 - Cummulative | 2024 - Current | 2024 - Cummulative | 2023 - Current | 2023 - Cummulative |
|----------|----------------|--------------------|--------------------|----------------------|--------------------|------------------------|
| 0 | 0 | 0 | 0 | 0 | 0 | d |
| 1 | 0 | 0 | 0 | 0 | 0 | d |
| 2 | 0 | 0 | 0 | 0 | 0 | a |
| 3 | 0 | 0 | 0 | 0 | 0 | q |
| 4 | 0 | 0 | 0 | 0 | 0 | a |
| 5 | 0 | 0 | 0 | 0 | 0 | a |
| 6 | 0 | 0 | 0 | 0 | 0 | q |
| 7 | 0 | 0 | 0 | 0 | 0 | q |
| 8 | 0 | 0 | 0 | 0 | 0 | q |
| 9 | 0 | 0 | 0 | 0 | 0 | q |
| 10 | 0 | 0 | 0 | 0 | 0 | q |
| 11 | 0 | 0 | 0 | 0 | 0 | q |
| 12 | 0 | 0 | 0 | 0 | 0 | 9 |
| 13 | 0 | 0 | 0 | 0 | 0 | 9 |
| 14 | 0 | 0 | 0 | 0 | 0 | q |
| 15 | 0 | 0 | 0 | 0 | 0 | q |
| 16 | 0 | 0 | 0 | 0 | 0 | q |
| 17 | 0 | 0 | 0 | 0 | 0 | 9 |
| 18 | 0 | 0 | 0 | 0 | 0 | 9 |
| 19 | 0 | 0 | 0 | 0 | 0 | 9 |
| 20 | 0 | 0 | 0 | 0 | 0 | 9 |
| 21 | 0 | 0 | 0 | 0 | 2,051 | 2,051 |
| 22 | 0 | 0 | 2,038 | 2,038 | 6,529 | 8,580 |
| 23 | 0 | 0 | 0 | 2,038 | 17,356 | 25,936 |
| 24 | 0 | 0 | 69,281 | 71,319 | 26,745 | 52,681 |
| 25 | 0 | 0 | 21,611 | 92,931 | 48,955 | 101,636 |
| 26 | 0 | 0 | 64,783 | 157,714 | 103,082 | 204,718 |
| 27 28 | 0 | 0 | 92,636 | 250,350 | 128,567 | 333,285 |
| 29 | 0 | 0 | 3,038 | 253,388 | 142,976 | 476,260 |
| 30 | 0 | 0 | 212,072 | 465,460 | 227,829 | 704,089 |
| 31 | 0 | 0 | 109,995 | 575,455 | 191,425 | 895,514 |
| 32 | 0 | 0 | 399,830 238,750 | 975,284 1,214,035 | 224,463 393,259 | 1,119,977 1,513,235 |
| 33 | 0 | 0 | 360,673 | 1,574,708 | 127,404 | 1,640,639 |
| 34 | 0 | 0 | 159,575 | 1,734,283 | 377,550 | 2,018,189 |
| 35 | 0 | 0 | 354,527 | 2,088,810 | 140,947 | 2,159,136 |
| 36 | 0 | 0 | 482,238 | 2,571,048 | 800,710 | 2,959,847 |
| 37 | 0 | 0 | 281,148 | 2,852,196 | 931,536 | 3,891,383 |
| 38 | 0 | 0 | 40,914 | 2,893,110 | 381,057 | 4,272,440 |
| 39 | 0 | 0 | 277,656 | 3,170,766 | 267,172 | 4,539,612 |
| 40 | 0 | 0 | 270,872 | 3,441,638 | 116,311 | 4,655,922 |
| 41 | 0 | 0 | 39,633 | 3,481,271 | 31,190 | 4,687,112 |
| 42 | 0 | 0 | 3,328 | 3,484,599 | 4,867 | 4,691,979 |
| 43 | 0 | 0 | 2,884 | 3,487,483 | 0 | 4,691,979 |
| 44 | 0 | 0 | 1,468 | 3,488,952 | 0 | 4,691,979 |
| 45 | 0 | 0 | 0 | 3,488,952 | 5,067 | 4,697,046 |
| 46 | 0 | 0 | 0 | 3,488,952 | 0 | 4,697,046 |
| 47 | 0 | 0 | 0 | 3,488,952 | 0 | 4,697,046 |
| 48 | 0 | 0 | 0 | 3,488,952 | 0 | 4,697,046 |
| 49 | 0 | 0 | 0 | 3,488,952 | 0 | 4,697,046 |
| 50 | 0 | 0 | 0 | 3,488,952 | 0 | 4,697,046 |
| 51 | 0 | 0 | 0 | 3,488,952 | 0 | 4,697,046 |
| 52 | 0 | 0 | 0 | 3,488,952 | 0 | 4,697,046 |
| 53 | 0 | 0 | 0 | 3,488,952 | 0 | 4,697,046 |
| | | 0 | Ü | 3, 130,002 | Ü | .,557,676 |

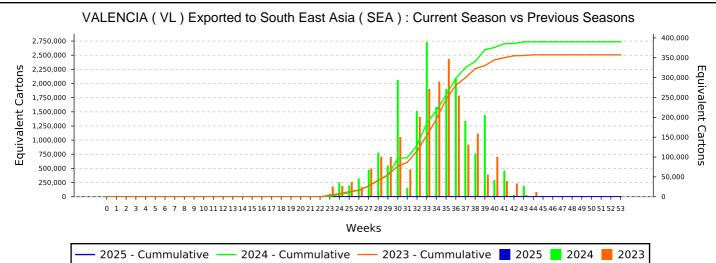
Indemnity:



(with Historical Data)

(Values expressed in 15.00kg equivalent cartons)





| Mode | 2025 Current | 2025 Cumama dativa | 2024 Current | 2024 Cumamu dativa | 2022 Cument | 2022 Cumamu datina |
|-----------|---------------------|--------------------|---------------------|--------------------|---------------------|---------------------------------------|
| Week 0 | 2025 - Current 0 | 2025 - Cummulative | 2024 - Current 0 | 2024 - Cummulative | 2023 - Current 0 | 2023 - Cummulative |
| 1 | 0 | 0 | 0 | 0 | 0 | Ü |
| 2 | 0 | 0 | 0 | 0 | 0 | |
| 3 | 0 | 0 | 0 | 0 | 0 | |
| 4 | 0 | 0 | 0 | 0 | 0 | |
| 5 | 0 | 0 | 0 | 0 | 0 | |
| 6 | 0 | 0 | 0 | 0 | 0 | |
| 7 | 0 | 0 | 0 | 0 | 0 | |
| 8 | 0 | 0 | 0 | 0 | 0 | |
| 9 | 0 | 0 | 0 | 0 | 0 | |
| 10 | 0 | 0 | 0 | 0 | 0 | |
| 11 | 0 | 0 | 0 | 0 | 0 | |
| 12 | 0 | 0 | 0 | 0 | 0 | |
| 13 | 0 | 0 | 0 | 0 | 0 | |
| 14 | 0 | 0 | 0 | 0 | 0 | |
| 15 | 0 | 0 | 0 | 0 | 0 | |
| 16 | 0 | 0 | 0 | 0 | 0 | · · · · · · · · · · · · · · · · · · · |
| 17 | 0 | 0 | 0 | 0 | 0 | |
| 18 | 0 | 0 | 0 | 0 | 0 | |
| 19 | 0 | 0 | 0 | 0 | 0 | |
| 20 | 0 | 0 | 0 | 0 | 0 | |
| 21 | 0 | 0 | 0 | 0 | 0 | |
| 22 | 0 | 0 | 0 | 0 | 0 | |
| 23 | 0 | 0 | 7,488 | 7,488 | 26,241 | 26,241 |
| 24 | 0 | 0 | 36,090 | 43,578 | 27,087 | 53,328 |
| 25 | 0 | 0 | 28,253 | 71,831 | 37,150 | 90,478 |
| 26 | 0 | 0 | 46,538 | 118,369 | 24,775 | 115,253 |
| 27 | 0 | 0 | 66,800 | 185,169 | 71,341 | 186,594 |
| 28 | 0 | 0 | 111,657 | 296,826 | 100,925 | 287,519 |
| 29 | 0 | 0 | 78,124 | 374,950 | 100,658 | 388,178 |
| 30 | 0 | 0 | 294,023 | 668,973 | 150,043 | 538,220 |
| 31 | 0 | 0 | 22,133 | 691,106 | 69,199 | 607,420 |
| 32 | 0 | 0 | 215,560 | 906,666 | 200,386 | 807,806 |
| 33 | 0 | 0 | 390,309 | 1,296,975 | 271,302 | 1,079,108 |
| 34 | 0 | 0 | 225,772 | 1,522,747 | 289,680 | 1,368,788 |
| 35 | 0 | 0 | 271,363 | 1,794,110 | 346,363 | 1,715,151 |
| 36 | 0 | 0 | 296,452 | 2,090,562 | 255,584 | 1,970,735 |
| 37 | 0 | 0 | 190,341 | 2,280,903 | 131,618 | 2,102,353 |
| 38 | 0 | 0 | 109,162 | 2,390,065 | 159,227 | 2,261,580 |
| 39 | 0 | 0 | 205,900 | 2,595,965 | 55,572 | 2,317,152 |
| 40 | 0 | 0 | 41,635 | 2,637,601 | 99,871 | 2,417,023 |
| 41 | 0 | 0 | 65,597 | 2,703,198 | 39,923 | 2,456,946 |
| 42 | 0 | 0 | 4,828 | 2,708,026 | 32,815 | 2,489,761 |
| 43 | 0 | 0 | 27,593 | 2,735,619 | 5,010 | 2,494,770 |
| 44 | 0 | 0 | 1,664 | 2,737,283 | 11,779 | 2,506,549 |
| 45 | 0 | 0 | 0 | 2,737,283 | 0 | 2,506,549 |
| 46 | 0 | 0 | 0 | 2,737,283 | 0 | 2,506,549 |
| 47 | 0 | 0 | 0 | 2,737,283 | 0 | 2,506,549 |
| 48 | 0 | 0 | 0 | 2,737,283 | 0 | 2,506,549 |
| 49 | 0 | 0 | 0 | 2,737,283 | 0 | 2,506,549 |
| 50 | 0 | 0 | 0 | 2,737,283 | 0 | 2,506,549 |
| 51 | 0 | 0 | 0 | 2,737,283 | 0 | 2,506,549 |
| 52 | 0 | 0 | 0 | 2,737,283 | 0 | 2,506,549 |
| 53 | 0 | 0 | 0 | 2,737,283 | 0 | 2,506,549 |

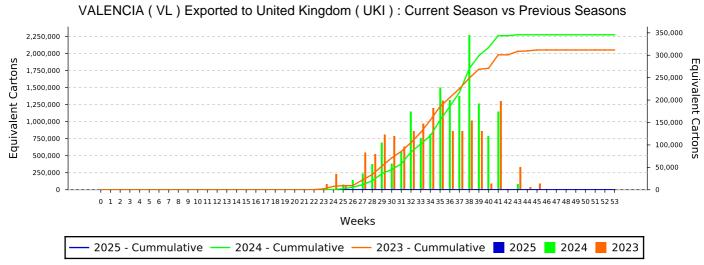
Indemnity:



(with Historical Data)

(Values expressed in 15.00kg equivalent cartons)





| 14//- | 0.005 | 0.005 | 0004 0 | 0.004 0 | 0000 0 | 0000 0 0 0 0 0 0 0 0 0 0 0 0 0 0 0 0 0 0 |
|-----------|---------------------|--------------------|---------------------|--------------------|---------------------|--|
| Week 0 | 2025 - Current 0 | 2025 - Cummulative | 2024 - Current 0 | 2024 - Cummulative | 2023 - Current 0 | 2023 - Cummulative |
| 1 | 0 | 0 | 0 | 0 | | |
| 2 | 0 | 0 | 0 | 0 | 0 | |
| 3 | 0 | 0 | 0 | 0 | 0 | |
| 4 | 0 | 0 | 0 | 0 | 0 | |
| 5 | 0 | 0 | 0 | 0 | 0 | |
| 6 | 0 | 0 | 0 | 0 | 0 | |
| 7 | 0 | 0 | 0 | 0 | 0 | |
| 8 | 0 | 0 | 0 | 0 | 0 | |
| 9 | 0 | 0 | 0 | 0 | 0 | |
| 10 | 0 | 0 | 0 | 0 | 0 | <u> </u> |
| 11 | 0 | 0 | 0 | 0 | 0 | |
| 12 | 0 | 0 | 0 | 0 | 0 | |
| 13 | 0 | 0 | 0 | 0 | 0 | <u> </u> |
| 14 | 0 | 0 | 0 | 0 | 0 | |
| 15 | 0 | 0 | 0 | 0 | 0 | <u> </u> |
| 16 | 0 | 0 | 0 | 0 | 0 | |
| 17 | 0 | 0 | 0 | 0 | 0 | |
| 18 | 0 | 0 | 0 | 0 | 0 | |
| 19 | 0 | 0 | 0 | 0 | 0 | |
| 20 | 0 | 0 | 0 | 0 | 0 | (|
| 21 | 0 | 0 | 0 | 0 | 0 | (|
| 22 | 0 | 0 | 1,563 | 1,563 | 1,564 | 1,564 |
| 23 | 0 | 0 | 0 | 1,563 | 12,489 | 14,05 |
| 24 | 0 | 0 | 1,701 | 3,265 | 35,571 | 49,624 |
| 25 | 0 | 0 | 12,092 | 15,357 | 11,029 | 60,654 |
| 26 | 0 | 0 | 22,282 | 37,638 | 32 | 60,688 |
| 27 | 0 | 0 | 36,038 | 73,676 | 82,986 | 143,67 |
| 28 | 0 | 0 | 57,345 | 131,022 | 79,781 | 223,452 |
| 29 | 0 | 0 | 105,922 | 236,944 | 123,273 | 346,720 |
| 30 | 0 | 0 | 58,853 | 295,797 | 120,136 | 466,86 |
| 31 | 0 | 0 | 84,419 | 380,216 | 95,952 | 562,81 |
| 32 | 0 | 0 | 174,500 | 554,716 | 130,872 | 693,680 |
| 33 | 0 | 0 | 115,958 | 670,674 | 147,665 | 841,35 |
| 34 | 0 | 0 | 123,821 | 794,495 | 181,985 | 1,023,33 |
| 35 | 0 | 0 | 227,916 | 1,022,411 | 198,802 | 1,222,13 |
| 36 | 0 | 0 | 199,734 | 1,222,145 | 131,220 | 1,353,35 |
| 37 | 0 | 0 | 208,806 | 1,430,951 | 131,420 | 1,484,77 |
| 38 | 0 | 0 | 345,643 | 1,776,594 | 154,115 | 1,638,89 |
| 39 | 0 | 0 | 192,520 | 1,969,114 | 131,063 | 1,769,95 |
| 40 | 0 | 0 | 119,828 | 2,088,942 | 13,977 | 1,783,93 |
| 41 | 0 | 0 | 174,393 | 2,263,335 | 197,873 | 1,981,80 |
| 42 | 0 | 0 | 416 | 2,263,751 | 0 | 1,981,80 |
| 43 | 0 | 0 | 12,797 | 2,276,547 | 50,950 | 2,032,75 |
| 44 | 0 | 0 | 0 | 2,276,547 | 6,412 | 2,039,17 |
| 45 | 0 | 0 | 0 | 2,276,547 | 14,107 | 2,053,278 |
| 46 | 0 | 0 | 0 | 2,276,547 | 0 | 2,053,278 |
| 47 | 0 | 0 | 0 | 2,276,547 | 0 | 2,053,27 |
| 48 | 0 | 0 | 0 | 2,276,547 | 0 | 2,053,27 |
| 49 | 0 | 0 | 0 | 2,276,547 | 0 | 2,053,27 |
| 50 | 0 | 0 | 0 | 2,276,547 | 0 | 2,053,27 |
| 51 | 0 | 0 | 0 | 2,276,547 | 0 | 2,053,27 |
| 52 | 0 | 0 | 0 | 2,276,547 | 0 | 2,053,278 |
| 53 | 0 | 0 | 0 | 2,276,547 | 0 | 2,053,278 |

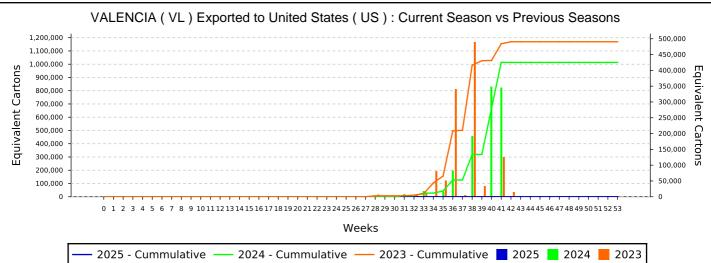
Indemnity:



(with Historical Data)

(Values expressed in 15.00kg equivalent cartons)





| Week | 2025 - Current | 2025 - Cummulative | 2024 - Current | 2024 - Cummulative | 2023 - Current | 2023 - Cummulative |
|------|---------------------|--------------------|----------------|--------------------|---------------------|------------------------|
| 0 | 2025 - Current 0 | 2025 - Cummulative | 2024 - Current | 2024 - Cummulative | 2023 - Current 0 | 2023 - Guillillulative |
| 1 | 0 | 0 | 0 | 0 | 0 | (|
| 2 | 0 | 0 | 0 | 0 | 0 | |
| 3 | 0 | 0 | 0 | 0 | 0 | |
| 4 | 0 | 0 | 0 | 0 | 0 | |
| 5 | 0 | 0 | 0 | 0 | 0 | |
| 6 | 0 | 0 | 0 | 0 | 0 | |
| 7 | 0 | 0 | 0 | 0 | 0 | |
| 8 | 0 | 0 | 0 | 0 | 0 | |
| 9 | 0 | 0 | 0 | 0 | 0 | |
| 10 | 0 | 0 | 0 | 0 | 0 | |
| 11 | 0 | 0 | 0 | 0 | 0 | |
| 12 | 0 | 0 | 0 | 0 | 0 | |
| 13 | 0 | 0 | 0 | 0 | 0 | |
| 14 | 0 | 0 | 0 | 0 | 0 | |
| 15 | 0 | 0 | 0 | 0 | 0 | |
| 16 | 0 | 0 | 0 | 0 | 0 | |
| 17 | 0 | 0 | 0 | 0 | 0 | |
| 18 | 0 | 0 | 0 | 0 | 0 | |
| 19 | 0 | 0 | 0 | 0 | 0 | |
| 20 | 0 | 0 | 0 | 0 | 0 | |
| 21 | 0 | 0 | 0 | 0 | 0 | |
| 22 | 0 | 0 | 0 | 0 | 0 | |
| 23 | 0 | 0 | 0 | 0 | 0 | |
| 24 | 0 | 0 | 0 | 0 | 0 | |
| 25 | 0 | 0 | 0 | 0 | 393 | 39. |
| 26 | 0 | 0 | 0 | 0 | 0 | 39. |
| 27 | 0 | 0 | 0 | 0 | 0 | 39. |
| 28 | 0 | 0 | 0 | 0 | 6,699 | 7,09 |
| 29 | 0 | 0 | 0 | 0 | 0 | 7,09 |
| 30 | 0 | 0 | 0 | 0 | 0 | 7,09 |
| 31 | 0 | 0 | 8,653 | 8,653 | 0 | 7,09 |
| 32 | 0 | 0 | 0 | 8,653 | 4,855 | 11,94 |
| 33 | 0 | 0 | 18,779 | 27,432 | 10,582 | 22,52 |
| 34 | 0 | 0 | 0 | 27,432 | 81,853 | 104,38 |
| 35 | 0 | 0 | 15,830 | 43,261 | 51,906 | 156,28 |
| 36 | 0 | 0 | 83,473 | 126,735 | 340,380 | 496,66 |
| 37 | 0 | 0 | 0 | 126,735 | 4,949 | 501,61 |
| 38 | 0 | 0 | 192,519 | 319,254 | 490,473 | 992,08 |
| 39 | 0 | 0 | 0 | 319,254 | 34,377 | 1,026,46 |
| 40 | 0 | 0 | 348,428 | 667,682 | 1,535 | 1,028,00 |
| 41 | 0 | 0 | 345,775 | 1,013,458 | 126,031 | 1,154,03 |
| 42 | 0 | 0 | 0 | 1,013,458 | 15,079 | 1,169,11 |
| 43 | 0 | 0 | 0 | 1,013,458 | 0 | 1,169,11 |
| 44 | 0 | 0 | 0 | 1,013,458 | 0 | 1,169,11 |
| 45 | 0 | 0 | 0 | 1,013,458 | 0 | 1,169,11 |
| 46 | 0 | 0 | 0 | 1,013,458 | 0 | 1,169,11 |
| 47 | 0 | 0 | 0 | 1,013,458 | 0 | 1,169,11 |
| 48 | 0 | 0 | 0 | 1,013,458 | 0 | 1,169,11 |
| 49 | 0 | 0 | 0 | 1,013,458 | 0 | 1,169,11 |
| 50 | 0 | 0 | 0 | 1,013,458 | 0 | 1,169,11 |
| 51 | 0 | 0 | 0 | 1,013,458 | 0 | 1,169,11 |
| 52 | 0 | 0 | 0 | 1,013,458 | 0 | 1,169,11 |
| 53 | 0 | 0 | 0 | 1,013,458 | 0 | 1,169,11 |

Indemnity:



agrihub ORANGES Despatch Summary per Export

(with Historical Data)

(Values expressed in 15.00kg equivalent cartons)



Glossary of Key Terms

Actual Cartons (ActCtn)

• Number of cartons that are on a pallet as provided by data source. (The number cartons can differ depending on the pack type code e.g. J60B has 2 cartons, and A15C has 80 cartons)

Country of Origin

Reports are based on South African exports only. The country of origin code in the data source is ZA.

Equivalent Cartons (EqvCtns)

- The net mass provided by the data source, divided by the standard mass as per commodity.
- Nett mass is validated to be within certain tolerance based on pack type codes. e.g. Grapes standard mass is
 4.5 kg where the Oranges are 15kg and Grapefruit is at 17kg

Pallet Quantity (Plt_Qty)

The Pallet Quantity provided by data source. No distinction is made between pallet types

Port Of Loading (POL)

Port of Loading

Shipped Date

- Shipped date is the sail date from the Port of Loading for the vessel.
- Pomefruit & Stonefruit Shipped Date / Export Week is the date of the last South African port of loading
- (Initially the shipped date is received from the data source.
 The vessel sail date is updated according to Marine traffic and Transnet to use the actual shipped dates)

Shipped_week

- The week of the year, starting on a Monday, derived from the shipped date.
- Pome and Stone fruit use Shipped_week_za in this field.

Shipped week pol

• The week of the year, starting on a Monday, derived from the shipped date when the vessel left the port.

Shipped week za

• The week of the year, starting on a Monday, derived from the shipped date when the vessel left the last South African POL. (NOT the port the container was loaded in)

Indemnity

Note: The airfreight volumes are supplied by PPECB.



agrihub ORANGES Despatch Summary per Export

(with Historical Data)

(Values expressed in 15.00kg equivalent cartons)



Glossary of Key Terms

Year To Date (YTD)

Year To Date (YTD) Data for the current season. The season dates are managed on commodity level.

Indemnity: